EMISSIONS | OIL | FERROUS | FREIGHT | AGRI | METALS | ENERGY | PHYSICAL FREIGHT |

# FIS

## Fuel Oil Daily Morning Report

London +44 20 7090 1134 - info@freightinvestor.com | Singapore +65 6535 5189 - info@freightinvestor.asia | Shanghai +86 21 63012568

## 10 January 2024

### Oil and Energy Market News

Oil benchmarks have tracked tight ranges in the first part of this morning, with the front Brent future having settled last night at \$77.59/bbl.

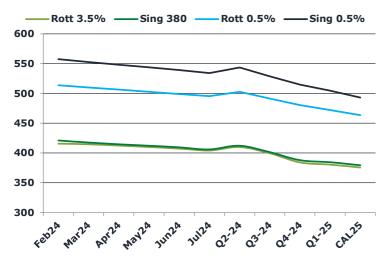
API weekly oil stock data from late yesterday according to Bloomberg.

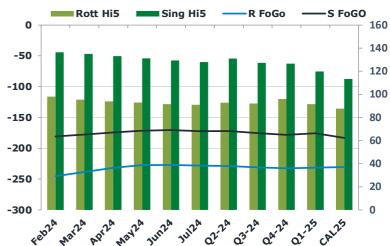
Crude -5.2mbbl Cushing -0.625mbbl Gasoline +4.9mbbl Distillate +6.9mbbl

Threat of Houthi attacks to the supply route in the Red Sea, coupled with API data have seen supply side dynamics play a role in oils recent rebound.

### **Brent**

77.45	Barges 3.5 %	Sing 380cst	Rott 0.5%	Sing 0.5%	Sing Hi5
Feb24	415.75	421.00	513.85	557.35	136
Mar24	414.75	417.50	510.10	552.60	135
Apr24	412.50	414.75	506.35	547.85	133
May24	410.00	412.25	502.85	543.35	131
Jun24	407.50	409.50	499.10	538.85	129
Jul24	404.25	406.00	495.35	533.85	128
Q2-24	410.00	412.25	502.75	543.25	131
Q3-24	399.50	401.50	491.50	528.75	127
Q4-24	384.25	388.00	480.25	514.50	127
Q1-25	380.50	384.50	472.00	504.25	120
CAL25	375.75	379.50	463.50	492.75	113





# Fuel Oil Market News Fuel cracks are flat on the day here, across the board, marking the front month as follows:

Sing 0.5% crack: \$10.66/bbl Euro 0.5% crack: \$3.80/bbl Euro 3.5% crack: -\$11.65/bbl Sing 380cst crack: -\$10.75/bbl

	Rott GOFO	Sing GOFO	R FoGo	S FoGO	Rott Hi5
Feb24	343.29	317.04	-245.25	-180.75	98
Mar24	333.57	312.72	-238.25	-177.50	95
Apr24	325.63	307.27	-231.75	-174.25	94
May24	320.19	302.32	-227.25	-171.25	93
Jun24	318.64	299.86	-227.00	-170.50	92
Jul24	319.12	300.01	-228.00	-172.25	91
Q2-24	321.50	302.95	-228.75	-172.00	93
Q3-24	323.00	302.53	-231.00	-175.25	92
Q4-24	328.25	304.85	-232.25	-178.25	96
Q1-25	323.00	295.31	-231.50	-175.50	92
CAL25	318.00	296.59	-230.25	-183.25	88

EMISSIONS | OIL | FERROUS | FREIGHT | AGRI | METALS | ENERGY | PHYSICAL FREIGHT |

# FIS Fuel Oil Daily Morning Report

London +44 20 7090 1134 - info@freightinvestor.com | Singapore +65 6535 5189 - info@freightinvestor.asia | Shanghai +86 21 63012568

### 10 January 2024

#### **TIME SPREADS FUEL**

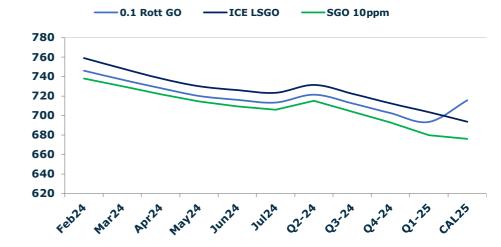
	Barges 3.5	S 380	Rott 0.5%	Sing 0.5%
Feb24/Mar24	1.00	3.50	3.75	4.75
Mar24/Apr24	2.25	2.75	3.75	4.75
Apr24/May24	2.50	2.50	3.50	4.50
May24/Jun24	2.50	2.75	3.75	4.50
Jun24/Jul24	3.25	3.50	3.75	5.00
Q2-24/Q3-24	10.75	5.00	11.25	14.50
Q3-24/Q4-24	13.50	7.50	11.25	14.25
Q4-24/Q1-25	3.50	-1.50	8.25	10.25
CAL25/CAL26	12.00	11.25	13.8	14.00

#### **GASOIL CURVES**

	Rott 0.1	SGO 10ppm	ICE GO
Feb24	746.0	738.0	759.0
Mar24	736.8	730.2	748.3
Apr24	728.1	722.0	738.1
May24	720.2	714.6	730.2
Jun24	716.1	709.4	726.1
Jul24	713.4	706.0	723.4
Q2-24	721.5	715.2	731.5
Q3-24	712.5	704.0	722.5
Q4-24	702.5	692.9	712.5
Q1-25	693.5	679.8	703.5
CAL25	715.8	676.1	693.8

### **EW SPREAD**

-		
	EW380	EW0.5%
Feb24	5.25	43.50
Mar24	2.75	42.50
Apr24	2.25	41.50
May24	2.25	40.50
Jun24	2.00	39.75
Jul24	1.75	38.50
Q2-24	2.25	40.50
Q3-24	2.00	37.25
Q4-24	3.75	34.25
Q1-25	4.00	32.25
CAL25	4.00	29.25



### Contact US:

**Luke Longhurst** 

Email: lukel@freightinvestor.com Mobile: (+44) 7966 968761

Jessie Deng

Email: jessied@freightinvestor.com

Mobile: (+86) 13524516743

**Ricky Forman** 

Email: rickyf@freightinvestor.com Mobile: (+44) 7868 708719

Jarryd Smith

Email: jarryds@freightinvestor.com

Mobile: (+65) 8798 4987

Sam Twyford

Email: samt@freightinvestor.com Mobile: (+44) 7729 118643

**Archie Smith** 

Email: archies@freightinvestor.com

Mobile: (+44) 7355 020663

The information provided in this communication is not intended for retail clients. It is general in nature only and does not constitute advice or an offer to sell, or the solicitation of an offer to purchase any swap or other financial instruments, nor constitute any recommendation on our part. The information has been prepared without considering your investment objectives, financial situation, or knowledge and experience. This material is not a research report and is not intended as such. FIS is not responsible for any trading decisions taken based on this communication. Trading swaps and over-the-counter derivatives, exchange-traded derivatives, and options involve substantial risk and are not suitable for all investors. You are advised to perform an independent investigation to determine whether a transaction is suitable for you. No part of this material may be copied or duplicated in any form by any means or redistributed without our prior written consent. Freight Investor Services Ltd (FIS) is authorised and regulated by the Financial Conduct Authority (FRN: 211452) and is a member of the National Futures Association ("NFA"). Freight Investor Services PTE Ltd ('FIS PTE') is a private limited company, incorporated and registered in Singapore with company number 200603922G, and has subsidiary offices in India and Shanghai. Freight Investor Solutions DMCC ('FIS DMCC') is a private limited company, incorporated and registered in Dubai with company number DMCC1225. Further information about FIS including the location of its offices can be found on our website at freightinvestorservices.com