EMISSIONS | OIL | FERROUS | FREIGHT | AGRI | METALS | ENERGY | PHYSICAL FREIGHT |

# FIS

## **Fuel Oil Daily Evening Report**

London +44 20 7090 1134 - info@freightinvestor.com | Singapore +65 6535 5189 - info@freightinvestor.asia | Shanghai +86 21 63012568

## 11 January 2024

## Oil and Energy Market News

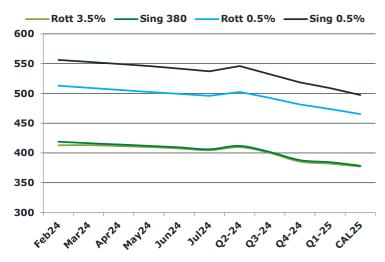
Brent crude front month future has rallied above yesterday's highs as supply risks from the Middle East and Libya offset the US dollar strength in reaction to the US CPI data. Daily highs, so far, reached \$79.10/bbl.

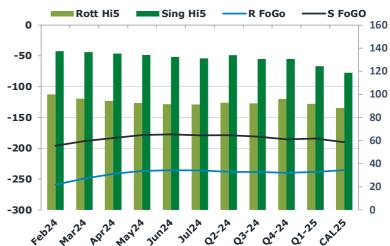
Brent had initially come off after the CPI release, showing:

Core CPI: 0.3% M/M (0.3% survey, 0.3% prior) Headline CPI: 0.3% M/M (0.2% survey, 0.1% prior)

## **Brent**

78.48	Barges 3.5 %	Sing 380cst	Rott 0.5%	Sing 0.5%	Sing Hi5
Feb24	413.00	419.00	513.00	556.20	137
Mar24	413.25	416.50	509.50	552.95	136
Apr24	411.75	414.25	506.00	549.45	135
May24	410.00	412.00	502.50	545.95	134
Jun24	407.75	409.50	499.25	541.70	132
Jul24	404.75	406.25	496.00	537.20	131
Q2-24	409.75	412.00	502.50	545.75	134
Q3-24	400.25	401.75	492.50	532.25	131
Q4-24	385.50	388.00	481.50	518.50	131
Q1-25	382.00	384.50	473.75	508.75	124
CAL25	377.25	378.75	465.50	497.25	119





Fuel Oil Market News				
Oil products cracks rose today apart from in the VLSFO complex. Diesel and gasoline are stronger, whilst Sing and Euro 0.5% cracks are off by almost a dollar on the day, printing last at \$2.70/bbl and \$9.60/bbl, respectively.				

Sing spreads are softer down the curve, for both the HSFO and VLSFO.

	Rott GOFO	Sing GOFO	R FoGo	S FoGO	Rott Hi5
Feb24	358.96	332.96	-259.00	-195.75	100
Mar24	345.56	325.03	-249.25	-188.50	96
Apr24	335.73	318.34	-241.50	-183.25	94
May24	328.97	312.39	-236.50	-178.50	93
Jun24	326.93	309.68	-235.50	-177.50	92
Jul24	327.04	309.95	-235.75	-179.00	91
Q2-24	330.75	312.51	-238.00	-178.75	93
Q3-24	330.50	311.59	-238.25	-181.00	92
Q4-24	335.75	316.03	-239.75	-185.50	96
Q1-25	330.00	308.35	-238.25	-184.00	92
CAL25	323.50	308.51	-235.25	-190.00	88

EMISSIONS | OIL | FERROUS | FREIGHT | AGRI | METALS | ENERGY | PHYSICAL FREIGHT |

# FIS Fuel Oil Daily Evening Report

London +44 20 7090 1134 - info@freightinvestor.com | Singapore +65 6535 5189 - info@freightinvestor.asia | Shanghai +86 21 63012568

## 11 January 2024

#### **TIME SPREADS FUEL**

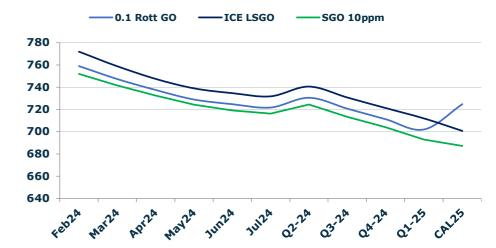
	Barges 3.5	S 380	Rott 0.5%	Sing 0.5%
Feb24/Mar24	-0.25	2.50	3.50	3.25
Mar24/Apr24	1.50	2.25	3.50	3.50
Apr24/May24	1.75	2.25	3.50	3.50
May24/Jun24	2.25	2.50	3.25	4.25
Jun24/Jul24	3.00	3.25	3.25	4.50
Q2-24/Q3-24	10.25	5.00	10.00	13.50
Q3-24/Q4-24	13.75	7.50	11.00	13.75
Q4-24/Q1-25	3.50	-1.50	7.75	9.75
CAL25/CAL26	12.00	11.25	14.3	18.50

#### **GASOIL CURVES**

	Rott 0.1	SGO 10ppm	ICE GO
Feb24	759.0	752.0	772.0
Mar24	747.3	741.5	758.8
Apr24	737.5	732.6	747.5
May24	729.0	724.4	739.0
Jun24	724.7	719.2	734.7
Jul24	721.8	716.2	731.8
Q2-24	730.5	724.5	740.5
Q3-24	720.8	713.3	730.8
Q4-24	711.3	704.0	721.3
Q1-25	702.0	692.9	712.0
CAL25	724.8	687.3	700.8

#### **EW SPREAD**

_		
	EW380	EW0.5%
Feb24	6.00	43.20
Mar24	3.25	43.45
Apr24	2.50	43.45
May24	2.00	43.45
Jun24	1.75	42.45
Jul24	1.50	41.20
Q2-24	2.25	43.25
Q3-24	1.50	39.75
Q4-24	2.50	37.00
Q1-25	2.50	35.00
CAL25	3.75	31.75



### Contact US:

**Luke Longhurst** 

**Email:** lukel@freightinvestor.com **Mobile:** (+44) 7966 968761

Jessie Deng

Email: jessied@freightinvestor.com

Mobile: (+86) 13524516743

**Ricky Forman** 

Email: rickyf@freightinvestor.com

Mobile: (+44) 7868 708719

**Jarryd Smith** 

Email: jarryds@freightinvestor.com

Mobile: (+65) 8798 4987

Sam Twyford

Email: samt@freightinvestor.com Mobile: (+44) 7729 118643

**Archie Smith** 

Email: archies@freightinvestor.com

Mobile: (+44) 7355 020663

The information provided in this communication is not intended for retail clients. It is general in nature only and does not constitute advice or an offer to sell, or the solicitation of an offer to purchase any swap or other financial instruments, nor constitute any recommendation on our part. The information has been prepared without considering your investment objectives, financial situation, or knowledge and experience. This material is not a research report and is not intended as such. FIS is not responsible for any trading decisions taken based on this communication. Trading swaps and over-the-counter derivatives, exchange-traded derivatives, and options involve substantial risk and are not suitable for all investors. You are advised to perform an independent investigation to determine whether a transaction is suitable for you. No part of this material may be copied or duplicated in any form by any means or redistributed without our prior written consent. Freight Investor Services Ltd (FIS) is authorised and regulated by the Financial Conduct Authority (FRN: 211452) and is a member of the National Futures Association ("NFA"). Freight Investor Services PTE Ltd ('FIS PTE') is a private limited company, incorporated and registered in Singapore with company number 200603922G, and has subsidiary offices in India and Shanghai. Freight Investor Solutions DMCC ('FIS DMCC') is a private limited company, incorporated and registered in Dubai with company number DMCC1225. Further information about FIS including the location of its offices can be found on our website at freightinvestorservices.com