EMISSIONS | OIL | FERROUS | FREIGHT | AGRI | METALS | ENERGY | PHYSICAL FREIGHT |

FIS

Fuel Oil Daily Evening Report

London +44 20 7090 1134 - info@freightinvestor.com | Singapore +65 6535 5189 - info@freightinvestor.asia | Shanghai +86 21 63012568

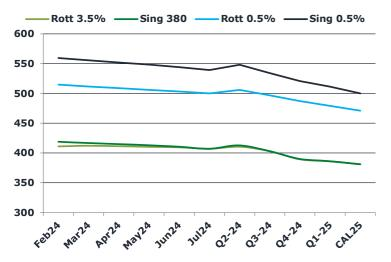
12 January 2024

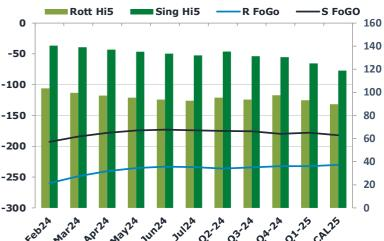
Oil and Energy Market News

Crude is trading higher on the day, with front month Brent crude futures briefly exceeding the \$80/bbl for the first time since Dec 27th, after US and UK military strikes on Yemen's Houthis risks exacerbating Middle East tensions. Brent is up around 0.5% since the start of the week, while WTI is down around 0.2%. The intraday high on the Brent touched \$80.75/bbl.

Brent

78.66	Barges 3.5 %	Sing 380cst	Rott 0.5%	Sing 0.5%	Sing Hi5
Feb24	411.20	418.70	514.70	559.15	140
Mar24	412.20	416.45	511.70	555.40	139
Apr24	411.45	414.70	508.70	551.65	137
May24	410.45	412.70	505.95	547.90	135
Jun24	409.45	410.20	503.20	543.65	133
Jul24	407.20	406.95	499.95	538.90	132
Q2-24	410.50	412.50	506.00	547.75	135
Q3-24	403.00	402.75	496.75	534.00	131
Q4-24	389.50	390.00	487.00	520.50	131
Q1-25	386.00	386.25	479.25	511.25	125
CAL25	381.25	381.00	471.00	499.75	119





Fuel Oil Market News VLSFO cracks are trading higher on the day as we approach UK market close, with front month Sing printing last at \$9.71/bbl – 42 cents higher on the day. The Euro equivalent is just 12 cents higher than yesterday's settlement.

Sing 0.5% marine fuel spreads widened in today's trading, up over a dollar in the near term contracts.

	Rott GOFO	Sing GOFO	R FoGo	S FoGO	Rott Hi5
Feb24	363.28	333.28	-259.75	-192.75	104
Mar24	347.93	322.86	-248.50	-184.00	100
Apr24	337.43	315.30	-240.25	-178.25	97
May24	330.63	309.48	-235.25	-174.25	96
Jun24	326.74	306.39	-233.00	-173.00	94
Jul24	326.38	305.91	-233.75	-174.00	93
Q2-24	331.50	310.15	-236.00	-175.00	96
Q3-24	328.00	306.86	-234.25	-175.50	94
Q4-24	329.50	310.30	-232.00	-179.75	98
Q1-25	325.25	302.88	-232.00	-178.00	93
CAL25	319.75	300.68	-230.00	-182.00	90

EMISSIONS | OIL | FERROUS | FREIGHT | AGRI | METALS | ENERGY | PHYSICAL FREIGHT |

FIS Fuel Oil Daily Evening Report

London +44 20 7090 1134 - info@freightinvestor.com | Singapore +65 6535 5189 - info@freightinvestor.asia | Shanghai +86 21 63012568

12 January 2024

TIME SPREADS FUEL

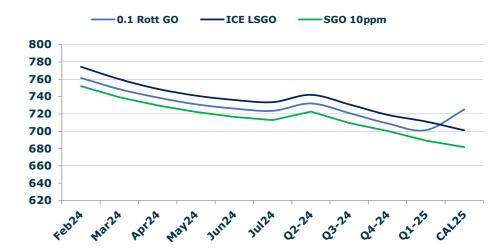
	Barges 3.5	S 380	Rott 0.5%	Sing 0.5%
Feb24/Mar24	-1.00	2.25	3.00	3.75
Mar24/Apr24	0.75	1.75	3.00	3.75
Apr24/May24	1.00	2.00	2.75	3.75
May24/Jun24	1.00	2.50	2.75	4.25
Jun24/Jul24	2.25	3.25	3.25	4.75
Q2-24/Q3-24	9.75	5.00	9.25	13.75
Q3-24/Q4-24	12.75	7.50	9.75	13.50
Q4-24/Q1-25	3.75	-1.50	7.75	9.25
CAL25/CAL26	12.00	11.25	15.8	18.75

GASOIL CURVES

	Rott 0.1	SGO 10ppm	ICE GO
Feb24	761.5	752.0	774.5
Mar24	748.6	739.3	760.1
Apr24	738.9	730.0	748.9
May24	731.1	722.2	741.1
Jun24	726.2	716.6	736.2
Jul24	723.6	712.9	733.6
Q2-24	732.0	722.7	742.0
Q3-24	721.0	709.6	731.0
Q4-24	709.0	700.3	719.0
Q1-25	701.3	689.1	711.3
CAL25	725.0	681.7	701.0

EW SPREAD

	EW380	EW0.5%
Feb24	7.50	44.45
Mar24	4.25	43.70
Apr24	3.25	42.95
May24	2.25	41.95
Jun24	0.75	40.45
Jul24	-0.25	38.95
Q2-24	2.00	41.75
Q3-24	-0.25	37.25
Q4-24	0.50	33.50
Q1-25	0.25	32.00
CAL25	0.00	28.75



Contact US:

Luke Longhurst

Email: lukel@freightinvestor.com Mobile: (+44) 7966 968761

Jessie Deng

Email: jessied@freightinvestor.com

Mobile: (+86) 13524516743

Ricky Forman

Email: rickyf@freightinvestor.com

Mobile: (+44) 7868 708719

Jarryd Smith

Email: jarryds@freightinvestor.com

Mobile: (+65) 8798 4987

Sam Twyford

Email: samt@freightinvestor.com Mobile: (+44) 7729 118643

Archie Smith

Email: archies@freightinvestor.com

Mobile: (+44) 7355 020663

The information provided in this communication is not intended for retail clients. It is general in nature only and does not constitute advice or an offer to sell, or the solicitation of an offer to purchase any swap or other financial instruments, nor constitute any recommendation on our part. The information has been prepared without considering your investment objectives, financial situation, or knowledge and experience. This material is not a research report and is not intended as such. FIS is not responsible for any trading decisions taken based on this communication. Trading swaps and over-the-counter derivatives, exchange-traded derivatives, and options involve substantial risk and are not suitable for all investors. You are advised to perform an independent investigation to determine whether a transaction is suitable for you. No part of this material may be copied or duplicated in any form by any means or redistributed without our prior written consent. Freight Investor Services Ltd (FIS) is authorised and regulated by the Financial Conduct Authority (FRN: 211452) and is a member of the National Futures Association ("NFA"). Freight Investor Services PTE Ltd ('FIS PTE') is a private limited company, incorporated and registered in Singapore with company number 200603922G, and has subsidiary offices in India and Shanghai. Freight Investor Solutions DMCC ('FIS DMCC') is a private limited company, incorporated and registered in Dubai with company number DMCC1225. Further information about FIS including the location of its offices can be found on our website at freightinvestorservices.com