EMISSIONS | OIL | FERROUS | FREIGHT | AGRI | METALS | ENERGY | PHYSICAL FREIGHT |

FIS

Fuel Oil Daily Evening Report

London +44 20 7090 1134 - info@freightinvestor.com | Singapore +65 6535 5189 - info@freightinvestor.asia | Shanghai +86 21 63012568

17 January 2024

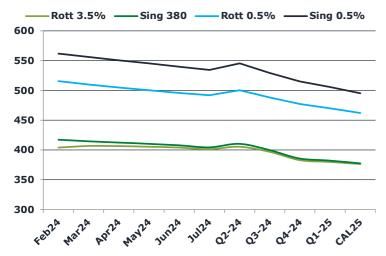
Oil and Energy Market News

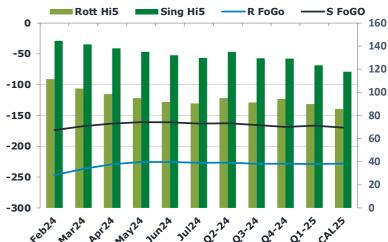
Crude prices have been trading lower today, with front month Brent crude futures dropping to an intraday low of \$76.50/bbl, amid concerns for economic growth in China and an even higher US dollar. These factors are offsetting the supply risks from Red Sea disruptions and reduced production from Libya and North Dakota.

Brent saw a late recovery in the afternoon but remain in the red for the day, down about 1% from yesterday, here.

Brent

77.17	Barges 3.5 %	Sing 380cst	Rott 0.5%	Sing 0.5%	Sing Hi5
Feb24	404.05	417.30	515.50	561.85	145
Mar24	406.80	414.55	510.00	556.10	142
Apr24	406.55	412.55	505.00	550.60	138
May24	405.55	410.30	500.50	545.35	135
Jun24	404.05	407.80	495.75	539.85	132
Jul24	401.55	404.55	492.00	534.35	130
Q2-24	405.50	410.25	500.50	545.25	135
Q3-24	397.00	399.75	488.25	529.25	130
Q4-24	383.00	385.75	477.25	515.00	129
Q1-25	380.00	382.25	470.00	505.75	124
CAL25	376.50	377.50	462.25	495.25	118





Fuel Oil Market News

Despite lower crude, fuel prices have been supported today by rallying VLSFO cracks in the front months. Feb24 Sing crack is up a dollar, trading last at \$11.81/bbl. A driving factor might be the prompt increase in demand for bunker fuels as cargo ships are diverted from the Red Sea and forced to take longer routes.

	Rott GOFO	Sing GOFO	R FoGo	S FoGO	Rott Hi5
Feb24	358.11	318.36	-246.75	-173.75	111
Mar24	339.74	309.05	-236.50	-167.50	103
Apr24	327.51	300.99	-229.00	-163.00	98
May24	320.36	295.79	-225.50	-160.75	95
Jun24	317.10	293.30	-225.50	-161.25	92
Jul24	317.19	292.82	-226.75	-163.00	90
Q2-24	321.50	297.50	-226.50	-162.50	95
Q3-24	319.75	294.96	-228.50	-165.50	91
Q4-24	322.75	297.79	-228.50	-168.50	94
Q1-25	318.75	290.11	-228.75	-166.50	90
CAL25	313.75	287.41	-228.00	-169.75	86

EMISSIONS | OIL | FERROUS | FREIGHT | AGRI | METALS | ENERGY | PHYSICAL FREIGHT |

FIS Fuel Oil Daily Evening Report

London +44 20 7090 1134 - info@freightinvestor.com | Singapore +65 6535 5189 - info@freightinvestor.asia | Shanghai +86 21 63012568

17 January 2024

TIME SPREADS FUEL

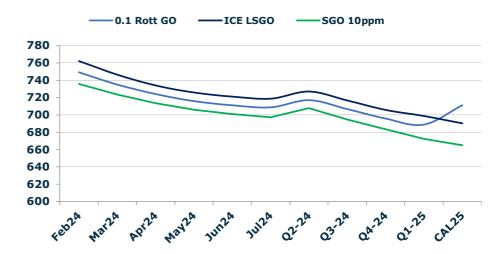
	Barges 3.5	S 380	Rott 0.5%	Sing 0.5%
Feb24/Mar24	-2.75	2.75	5.50	5.75
Mar24/Apr24	0.25	2.00	5.00	5.50
Apr24/May24	1.00	2.25	4.50	5.25
May24/Jun24	1.50	2.50	4.75	5.50
Jun24/Jul24	2.50	3.25	3.75	5.50
Q2-24/Q3-24	10.50	5.00	12.25	16.00
Q3-24/Q4-24	14.00	7.50	11.00	14.25
Q4-24/Q1-25	3.50	-1.50	7.25	9.25
CAL25/CAL26	11.75	12.25	11.5	14.00

GASOIL CURVES

	Rott 0.1	SGO 10ppm	ICE GO
Feb24	749.2	735.7	762.2
Mar24	735.0	723.6	746.5
Apr24	724.1	713.5	734.1
May24	715.9	706.1	725.9
Jun24	711.2	701.1	721.2
Jul24	708.7	697.4	718.7
Q2-24	717.0	707.8	727.0
Q3-24	706.8	694.7	716.8
Q4-24	695.8	683.5	705.8
Q1-25	688.8	672.4	698.8
CAL25	711.3	664.9	690.3

EW SPREAD

•		
	EW380	EW0.5%
Feb24	13.25	46.35
Mar24	7.75	46.10
Apr24	6.00	45.60
May24	4.75	44.85
Jun24	3.75	44.10
Jul24	3.00	42.35
Q2-24	4.75	44.75
Q3-24	2.75	41.00
Q4-24	2.75	37.75
Q1-25	2.25	35.75
CAL25	1.50	33.00



Contact US:

Luke Longhurst

Email: lukel@freightinvestor.com Mobile: (+44) 7966 968761

Jessie Deng

Email: jessied@freightinvestor.com

Mobile: (+86) 13524516743

Ricky Forman

Email: rickyf@freightinvestor.com **Mobile:** (+44) 7868 708719

Jarryd Smith

Email: jarryds@freightinvestor.com

Mobile: (+65) 8798 4987

Sam Twyford

Email: samt@freightinvestor.com Mobile: (+44) 7729 118643

Archie Smith

Email: archies@freightinvestor.com

Mobile: (+44) 7355 020663

The information provided in this communication is not intended for retail clients. It is general in nature only and does not constitute advice or an offer to sell, or the solicitation of an offer to purchase any swap or other financial instruments, nor constitute any recommendation on our part. The information has been prepared without considering your investment objectives, financial situation, or knowledge and experience. This material is not a research report and is not intended as such. FIS is not responsible for any trading decisions taken based on this communication. Trading swaps and over-the-counter derivatives, exchange-traded derivatives, and options involve substantial risk and are not suitable for all investors. You are advised to perform an independent investigation to determine whether a transaction is suitable for you. No part of this material may be copied or duplicated in any form by any means or redistributed without our prior written consent. Freight Investor Services Ltd (FIS) is authorised and regulated by the Financial Conduct Authority (FRN: 211452) and is a member of the National Futures Association ("NFA"). Freight Investor Services PTE Ltd ('FIS PTE') is a private limited company, incorporated and registered in Singapore with company number 200603922G, and has subsidiary offices in India and Shanghai. Freight Investor Solutions DMCC ('FIS DMCC') is a private limited company, incorporated and registered in Dubai with company number DMCC1225. Further information about FIS including the location of its offices can be found on our website at freightinvestorservices.com