EMISSIONS | OIL | FERROUS | FREIGHT | AGRI | METALS | ENERGY | PHYSICAL FREIGHT |

# FIS

# **Fuel Oil Daily Morning Report**

London +44 20 7090 1134 - info@freightinvestor.com | Singapore +65 6535 5189 - info@freightinvestor.asia | Shanghai +86 21 63012568

## **24 January 2024**

### Oil and Energy Market News

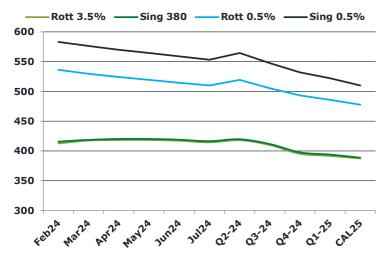
Mar24 Brent crude futures settled last night at \$79.55/bbl after peeping over the \$80.00/bbl mark a couple of times during the session. The market remains in limbo as participants weigh supply risks from the Red Sea attacks against poor global demand outlook. A rebound in output from Libya has helped to offset gains seen after missile strikes either on or from Houthi rebels.

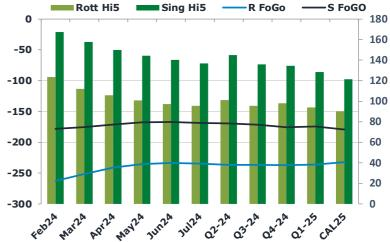
API weekly oil stock data from late yesterday according to Bloomberg.

Crude -6.67mbbl Cushing -2.03mbbl Gasoline +7.18mbbl Distillate -0.245mbbl

### **Brent**

79.97	Barges 3.5 %	Sing 380cst	Rott 0.5%	Sing 0.5%	Sing Hi5
Feb24	412.75	415.75	536.25	582.95	167
Mar24	417.50	418.75	529.50	576.20	157
Apr24	418.50	420.25	524.25	569.95	150
May24	418.50	420.25	519.25	564.45	144
Jun24	417.25	419.00	514.50	558.95	140
Jul24	414.50	416.50	510.00	553.20	137
Q2-24	418.00	419.75	519.25	564.50	145
Q3-24	410.00	411.75	505.50	547.50	136
Q4-24	395.25	397.75	493.25	532.00	134
Q1-25	391.75	394.00	485.75	522.25	128
CAL25	387.50	388.75	477.75	510.00	121





### Fuel Oil Market News

VLSFO Cracks are flat on the day, at \$4.95/bbl and \$12.25/bbl in the front month Euro and Sing, respectively.

The HSFO complex, on the other hand, is sliding this morning with cracks and spreads much weaker than yesterday. The front of the curve for both Sing and Euro has gone into contango and the EW arb has tightened up to around \$3.00/mt for Feb24.

	Rott GOFO	Sing GOFO	R FoGo	S FoGO	Rott Hi5
Feb24	385.95	345.45	-262.50	-178.25	124
Mar24	363.38	332.70	-251.50	-175.25	112
Apr24	346.78	320.77	-241.00	-171.00	106
May24	335.94	312.05	-235.25	-167.75	101
Jun24	330.83	307.04	-233.50	-167.00	97
Jul24	330.30	305.29	-234.75	-168.50	96
Q2-24	338.00	314.08	-236.75	-169.25	101
Q3-24	332.25	307.18	-236.75	-171.50	96
Q4-24	335.25	310.00	-237.25	-175.75	98
Q1-25	330.00	302.58	-236.00	-174.25	94
CAL25	322.50	300.38	-232.25	-179.25	90

EMISSIONS | OIL | FERROUS | FREIGHT | AGRI | METALS | ENERGY | PHYSICAL FREIGHT |

# FIS Fuel Oil Daily Morning Report

London +44 20 7090 1134 - info@freightinvestor.com | Singapore +65 6535 5189 - info@freightinvestor.asia | Shanghai +86 21 63012568

## 24 January 2024

### **TIME SPREADS FUEL**

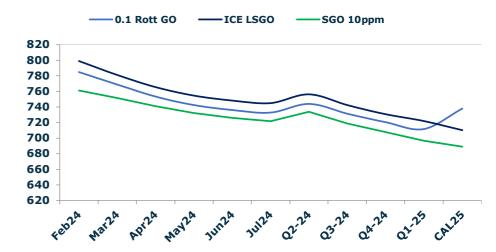
	Barges 3.5	S 380	Rott 0.5%	Sing 0.5%
Feb24/Mar24	-4.75	-3.00	6.75	6.75
Mar24/Apr24	-1.00	-1.50	5.25	6.25
Apr24/May24	0.00	0.00	5.00	5.50
May24/Jun24	1.25	1.25	4.75	5.50
Jun24/Jul24	2.75	2.50	4.50	5.75
Q2-24/Q3-24	8.00	5.00	13.75	17.00
Q3-24/Q4-24	14.00	7.50	12.25	15.50
Q4-24/Q1-25	3.75	-1.50	7.50	9.75
CAL25/CAL26	11.25	12.25	13.8	15.50

### **GASOIL CURVES**

	Rott 0.1	SGO 10ppm	ICE GO
Feb24	784.7	761.2	798.7
Mar24	768.9	751.4	780.9
Apr24	753.3	741.0	765.3
May24	742.4	732.3	754.4
Jun24	736.1	726.0	748.1
Jul24	732.8	721.8	744.8
Q2-24	744.0	733.8	756.0
Q3-24	731.5	718.9	742.3
Q4-24	720.5	707.8	730.5
Q1-25	711.8	696.6	721.8
CAL25	738.0	689.1	710.0

#### **EW SPREAD**

	EW380	EW0.5%
Feb24	3.00	46.70
Mar24	1.25	46.70
Apr24	1.75	45.70
May24	1.75	45.20
Jun24	1.75	44.45
Jul24	2.00	43.20
Q2-24	1.75	45.25
Q3-24	1.75	42.00
Q4-24	2.50	38.75
Q1-25	2.25	36.50
CAL25	0.25	32.25



### Contact US:

**Luke Longhurst** 

Email: lukel@freightinvestor.com Mobile: (+44) 7966 968761

Jessie Deng

Email: jessied@freightinvestor.com

Mobile: (+86) 13524516743

**Ricky Forman** 

**Email:** rickyf@freightinvestor.com **Mobile:** (+44) 7868 708719

**Jarryd Smith** 

Email: jarryds@freightinvestor.com

Mobile: (+65) 8798 4987

Sam Twyford

Email: samt@freightinvestor.com Mobile: (+44) 7729 118643

**Archie Smith** 

Email: archies@freightinvestor.com

Mobile: (+44) 7355 020663

The information provided in this communication is not intended for retail clients. It is general in nature only and does not constitute advice or an offer to sell, or the solicitation of an offer to purchase any swap or other financial instruments, nor constitute any recommendation on our part. The information has been prepared without considering your investment objectives, financial situation, or knowledge and experience. This material is not a research report and is not intended as such. FIS is not responsible for any trading decisions taken based on this communication. Trading swaps and over-the-counter derivatives, exchange-traded derivatives, and options involve substantial risk and are not suitable for all investors. You are advised to perform an independent investigation to determine whether a transaction is suitable for you. No part of this material may be copied or duplicated in any form by any means or redistributed without our prior written consent. Freight Investor Services Ltd (FIS) is authorised and regulated by the Financial Conduct Authority (FRN: 211452) and is a member of the National Futures Association ("NFA"). Freight Investor Services PTE Ltd ('FIS PTE') is a private limited company, incorporated and registered in Singapore with company number 200603922G, and has subsidiary offices in India and Shanghai. Freight Investor Solutions DMCC ('FIS DMCC') is a private limited company, incorporated and registered in Dubai with company number DMCC1225. Further information about FIS including the location of its offices can be found on our website at freightinvestorservices.com