EMISSIONS | OIL | FERROUS | FREIGHT | AGRI | METALS | **ENERGY | PHYSICAL FREIGHT |**

Fuel Oil Daily Evening Report

London +44 20 7090 1134 - info@freightinvestor.com | Singapore +65 6535 5189 - info@freightinvestor.asia | Shanghai +86 21 63012568

24 January 2024

Oil and Energy Market News

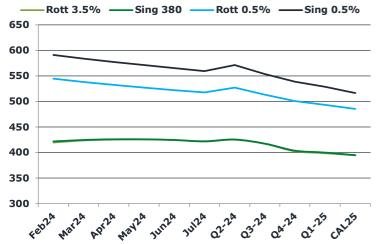
Crude markets have surged during European afternoon trading amid a larger than expected draw in US weekly crude inventories and a drop in US crude output. Mar24 Brent crude futures are trading at the daily highs here.

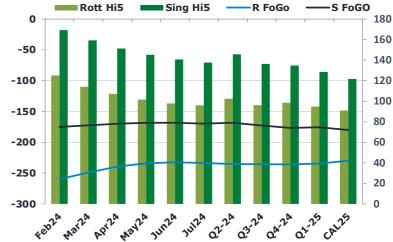
US Inventories Jan-19:

- Crude -9233K (est -1400K; prev -2492K)
- Distillate: -1417K (est +1000K; prev +2370K)
- Cushing: -2008K (prev -2099K)
- Gasoline: +4912K (est +2000K; prev +3083K)
- Refinery Utilisation: -7.10% (est -0.60%; prev 0.30%)

Brent

80.69	Barges 3.5 %	Sing 380cst	Rott 0.5%	Sing 0.5%	Sing Hi5
Feb24	419.55	421.80	544.65	591.00	169
Mar24	423.80	424.55	537.90	583.75	159
Apr24	425.30	426.05	532.40	577.25	151
May24	425.55	426.05	527.15	571.25	145
Jun24	424.30	424.55	522.15	565.25	141
Jul24	421.55	422.05	517.65	559.50	137
Q2-24	425.00	425.50	527.25	571.25	146
Q3-24	417.00	417.50	513.25	553.75	136
Q4-24	402.50	403.75	501.00	538.50	135
Q1-25	398.75	400.00	493.50	528.50	129
CAL25	394.50	394.75	485.50	516.50	122





Fuel Oil Market News VLSFO cracks are higher on the day as we approach UK

market close, printing last at \$12.85/bbl and \$5.50/bbl in the Sing and Euro, respectively – both about 50 cents

Sing 380cst spreads fell further today, as the front of the curve seeps deeper into contango. Near contracts are off by over a dollar.

Front month HSFO EW is down 3 dollars since yesterday's settlement.

	Rott GOFO	Sing GOFO	R FoGo	S FoGO	Rott Hi5
Feb24	384.84	344.09	-259.75	-175.00	125
Mar24	363.41	331.73	-249.25	-172.50	114
Apr24	346.64	321.29	-239.50	-170.00	107
May24	335.48	313.39	-234.00	-168.25	102
Jun24	330.19	308.93	-232.25	-168.25	98
Jul24	329.71	307.18	-233.50	-169.75	96
Q2-24	337.50	313.91	-235.25	-168.25	102
Q3-24	331.75	308.88	-235.50	-172.75	96
Q4-24	334.25	311.45	-235.75	-176.75	99
Q1-25	329.25	304.03	-234.50	-175.50	95
CAL25	320.75	301.83	-229.75	-180.00	91

EMISSIONS | OIL | FERROUS | FREIGHT | AGRI | METALS | ENERGY | PHYSICAL FREIGHT |

FIS Fuel Oil Daily Evening Report

London +44 20 7090 1134 - info@freightinvestor.com | Singapore +65 6535 5189 - info@freightinvestor.asia | Shanghai +86 21 63012568

24 January 2024

TIME SPREADS FUEL

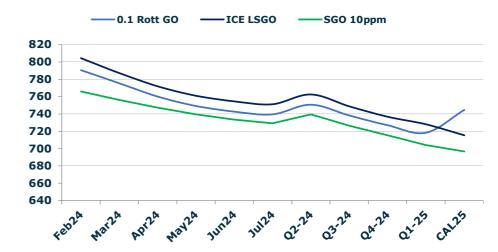
	Barges 3.5	S 380	Rott 0.5%	Sing 0.5%
Feb24/Mar24	-4.25	-2.75	6.75	7.25
Mar24/Apr24	-1.50	-1.50	5.50	6.50
Apr24/May24	-0.25	0.00	5.25	6.00
May24/Jun24	1.25	1.50	5.00	6.00
Jun24/Jul24	2.75	2.50	4.50	5.75
Q2-24/Q3-24	8.00	5.00	14.00	17.50
Q3-24/Q4-24	13.75	7.50	12.25	15.25
Q4-24/Q1-25	3.75	-1.50	7.50	10.00
CAL25/CAL26	11.25	12.25	14.5	16.00

GASOIL CURVES

	Rott 0.1	SGO 10ppm	ICE GO
Feb24	790.4	765.9	804.4
Mar24	775.2	756.3	787.2
Apr24	759.9	747.3	771.9
May24	749.0	739.4	761.0
Jun24	742.5	733.5	754.5
Jul24	739.3	729.2	751.3
Q2-24	750.5	739.4	762.5
Q3-24	738.0	726.4	748.8
Q4-24	726.8	715.2	736.8
Q1-25	718.0	704.0	728.0
CAL25	744.5	696.6	715.3

EW SPREAD

	EW380	EW0.5%
Feb24	2.25	46.35
Mar24	0.75	45.85
Apr24	0.75	44.85
May24	0.50	44.10
Jun24	0.25	43.10
Jul24	0.50	41.85
Q2-24	0.50	44.00
Q3-24	0.50	40.50
Q4-24	1.25	37.50
Q1-25	1.25	35.00
CAL25	0.25	31.00



Contact US:

Luke Longhurst

Email: lukel@freightinvestor.com Mobile: (+44) 7966 968761

Jessie Deng

Email: jessied@freightinvestor.com

Mobile: (+86) 13524516743

Ricky Forman

Email: rickyf@freightinvestor.com **Mobile:** (+44) 7868 708719

Jarryd Smith

Email: jarryds@freightinvestor.com

Mobile: (+65) 8798 4987

Sam Twyford

Email: samt@freightinvestor.com Mobile: (+44) 7729 118643

Archie Smith

Email: archies@freightinvestor.com

Mobile: (+44) 7355 020663

The information provided in this communication is not intended for retail clients. It is general in nature only and does not constitute advice or an offer to sell, or the solicitation of an offer to purchase any swap or other financial instruments, nor constitute any recommendation on our part. The information has been prepared without considering your investment objectives, financial situation, or knowledge and experience. This material is not a research report and is not intended as such. FIS is not responsible for any trading decisions taken based on this communication. Trading swaps and over-the-counter derivatives, exchange-traded derivatives, and options involve substantial risk and are not suitable for all investors. You are advised to perform an independent investigation to determine whether a transaction is suitable for you. No part of this material may be copied or duplicated in any form by any means or redistributed without our prior written consent. Freight Investor Services Ltd (FIS) is authorised and regulated by the Financial Conduct Authority (FRN: 211452) and is a member of the National Futures Association ("NFA"). Freight Investor Services PTE Ltd ('FIS PTE') is a private limited company, incorporated and registered in Singapore with company number 200603922G, and has subsidiary offices in India and Shanghai. Freight Investor Solutions DMCC ('FIS DMCC') is a private limited company, incorporated and registered in Dubai with company number DMCC1225. Further information about FIS including the location of its offices can be found on our website at freightinvestorservices.com