Fuel Oil Daily Morning Report

London +44 20 7090 1134 - info@freightinvestor.com | Singapore +65 6535 5189 - info@freightinvestor.asia | Shanghai +86 21 63012568

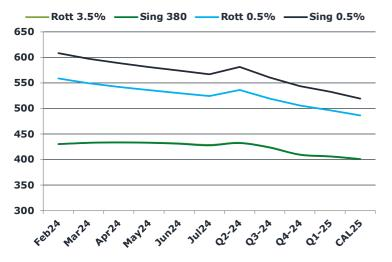
Brent

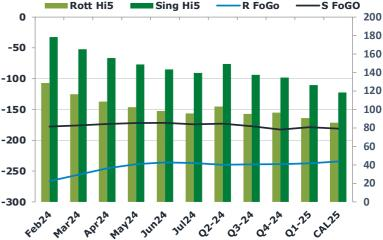
26 January 2024

Oil and Energy Market News

Crude markets have edged lower this morning, after front month futures reached the highest levels since November, breaking through the previous range highs yesterday to settle at \$82.43/bbl. Ongoing tensions in the Middle East and the escalation in attacks on Russia's energy infrastructure by Ukraine have supported oil prices. On top of this, the US saw a major crude inventory draw this week and China have pledged more economic stimulus plans.

82.03	Barges 3.5 %	Sing 380cst	Rott 0.5%	Sing 0.5%	Sing Hi5
Feb24	430.15	429.90	558.70	608.25	178
Mar24	432.90	432.40	549.45	597.50	165
Apr24	433.65	433.15	542.20	588.75	156
May24	433.15	432.40	535.70	581.00	149
Jun24	431.65	430.65	529.95	574.00	143
Jul24	428.65	427.40	524.45	567.00	140
Q2-24	432.75	432.00	536.00	581.25	149
Q3-24	424.00	423.00	519.25	560.50	138
Q4-24	409.25	409.50	505.75	544.00	135
Q1-25	405.75	406.25	496.50	532.75	127
CAL25	400.75	400.75	486.50	519.25	119





Fuel Oil Market News

Amid choppy trading, VLSFO cracks are marginally stronger on the day here, coming off the intraday highs and printing last at \$14.30/bbl and \$6.50/bbl in the front month Sing and Euro, respectively.

HSFO EW has dipped into negative territory at the front of the curve as the Rotterdam 3.5% barges become more expensive than the Singapore 380cst.

	Rott GOFO	Sing GOFO	R FoGo	S FoGO	Rott Hi5
Feb24	394.74	355.99	-266.25	-177.75	129
Mar24	372.56	341.20	-256.00	-176.00	117
Apr24	354.09	329.05	-245.50	-173.50	109
May24	341.01	320.49	-238.50	-172.00	103
Jun24	334.01	315.16	-235.75	-171.75	98
Jul24	332.87	313.57	-237.00	-174.00	96
Q2-24	343.00	322.31	-239.75	-173.00	103
Q3-24	334.25	314.55	-239.00	-177.00	95
Q4-24	335.00	316.88	-238.50	-182.50	97
Q1-25	328.25	305.23	-237.50	-178.75	91
CAL25	320.00	299.55	-234.25	-181.00	86

EMISSIONS | OIL | FERROUS | FREIGHT | AGRI | METALS | ENERGY | PHYSICAL FREIGHT |

S Fuel Oil Daily Morning Report

London +44 20 7090 1134 - info@freightinvestor.com | Singapore +65 6535 5189 - info@freightinvestor.asia | Shanghai +86 21 63012568

26 January 2024

TIME SPREADS FUEL

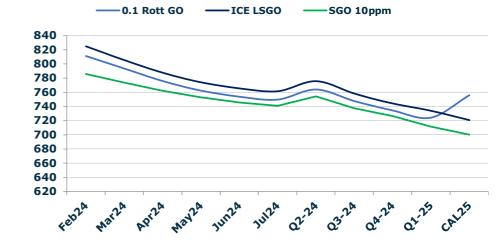
	Barges 3.5	S 380	Rott 0.5%	Sing 0.5%
Feb24/Mar24	-2.75	-2.50	9.25	10.75
Mar24/Apr24	-0.75	-0.75	7.25	8.75
Apr24/May24	0.50	0.75	6.50	7.75
May24/Jun24	1.50	1.75	5.75	7.00
Jun24/Jul24	3.00	3.25	5.50	7.00
Q2-24/Q3-24	9.00	5.00	16.75	20.75
Q3-24/Q4-24	13.50	7.50	13.50	16.50
Q4-24/Q1-25	3.25	-1.50	9.25	11.25
CAL25/CAL26	11.25	12.50	16.0	19.75

GASOIL CURVES

	Rott 0.1	SGO 10ppm	ICE GO
Feb24	810.9	785.9	824.9
Mar24	793.5	773.6	805.5
Apr24	775.7	762.2	787.7
May24	762.2	752.9	774.2
Jun24	753.7	745.8	765.7
Jul24	749.5	741.0	761.5
Q2-24	763.8	754.3	775.8
Q3-24	747.5	737.6	758.3
Q4-24	734.3	726.4	744.3
Q1-25	724.0	711.5	734.0
CAL25	755.8	700.3	720.8

EW SPREAD

	EW380	EW0.5%
Feb24	-0.25	49.55
Mar24	-0.50	48.05
Apr24	-0.50	46.55
May24	-0.75	45.30
Jun24	-1.00	44.05
Jul24	-1.25	42.55
Q2-24	-0.75	45.25
Q3-24	-1.00	41.25
Q4-24	0.25	38.25
Q1-25	0.50	36.25
CAL25	1.25	32.75



Contact US:

Luke Longhurst Email: lukel@freightinvestor.com Mobile: (+44) 7966 968761

Jessie Deng Email: jessied@freightinvestor.com

Mobile: (+86) 13524516743

Ricky Forman

Email: rickyf@freightinvestor.com Mobile: (+44) 7868 708719

Jarryd Smith Email: jarryds@freightinvestor.com

Mobile: (+65) 8798 4987

Sam Twyford Email: samt@freightinvestor.com Mobile: (+44) 7729 118643

Archie Smith Email: archies@freightinvestor.com

Mobile: (+44) 7355 020663

The information provided in this communication is not intended for retail clients. It is general in nature only and does not constitute advice or an offer to sell, or the solicitation of an offer to purchase any swap or other financial instruments, nor constitute any recommendation on our part. The information has been prepared without considering your investment objectives, financial situation, or knowledge and experience. This material is not a research report and is not intended as such. FIS is not responsible for any trading decisions taken based on this communication. Trading swaps and over-the-counter derivatives, exchange-traded derivatives, and options involve substantial risk and are not suitable for all investors. You are advised to perform an independent investigation to determine whether a transaction is suitable for you. No part of this material may be copied or duplicated in any form by any means or redistributed without our prior written consent. Freight Investor Services Ltd (FIS) is authorised and regulated by the Financial Conduct Authority (FRN: 211452) and is a member of the National Futures Association ("NFA"). Freight Investor Services PTE Ltd ('FIS PTE') is a private limited company, incorporated and registered in Singapore with company number 200603922G, and has subsidiary offices in India and Shanghai. Freight Investor Solutions DMCC ('FIS DMCC') is a private limited company, incorporated and registered in Dubai with company number DMCC1225. Further information about FIS including the location of its offices can be found on our website at freightinvestorservices.com