Fuel Oil Daily Evening Report

London +44 20 7090 1134 - info@freightinvestor.com | Singapore +65 6535 5189 - info@freightinvestor.asia | Shanghai +86 21 63012568

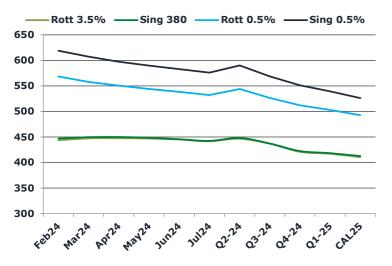
Brent

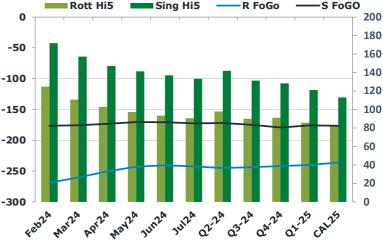
30 January 2024

Oil and Energy Market News

Apr24 Brent crude futures are trading just shy of the intraday high, here, amid a US State department announcement that Venezuela sanctions may return in April if all presidential candidates are not allowed to compete in the election. Furthermore, earlier market rumours of another missile strike on a vessel in the Red Sea likely added further support, although no evidence of such a strike has emerged so far. Apr24 Brent is up 0.9% on the day, here.

82.54	Barges 3.5 %	Sing 380cst	Rott 0.5%	Sing 0.5%	Sing Hi5
Feb24	443.65	446.90	568.45	618.60	172
Mar24	447.15	449.65	557.70	606.85	157
Apr24	447.65	449.90	550.45	596.85	147
May24	446.90	448.40	544.20	589.60	141
Jun24	444.90	445.65	538.20	582.60	137
Jul24	441.65	442.40	532.20	575.60	133
Q2-24	446.50	448.00	544.25	589.75	142
Q3-24	436.75	437.25	526.50	568.50	131
Q4-24	421.00	422.50	512.00	550.75	128
Q1-25	417.00	418.25	502.75	539.25	121
CAL25	410.50	412.75	492.50	525.75	113





Fuel Oil Market News

The VLSFO market structures are fairly flat on the day, both in the cracks and spreads, printing \$6.95/bbl and \$14.90 in the Euro and Sing, respectively, as we approach UK market close.

The HSFO cracks, on the other hand, are stronger here, up about 80 cents each from yesterday's settlement, in the front month Sing and Euro.

	Rott GOFO	Sing GOFO	R FoGo	S FoGO	Rott Hi5
Feb24	393.50	348.25	-268.75	-176.50	125
Mar24	370.73	332.69	-260.25	-175.50	111
Apr24	352.95	320.15	-250.25	-173.25	103
May24	340.38	311.59	-243.00	-170.50	97
Jun24	333.89	307.63	-240.50	-170.75	93
Jul24	332.75	305.67	-242.25	-172.50	91
Q2-24	342.50	313.76	-244.75	-172.00	98
Q3-24	333.50	305.89	-243.75	-174.75	90
Q4-24	332.75	307.60	-241.75	-179.25	91
Q1-25	325.75	296.95	-240.00	-176.00	86
CAL25	318.00	289.41	-236.00	-176.50	82

EMISSIONS | OIL | FERROUS | FREIGHT | AGRI | METALS | ENERGY | PHYSICAL FREIGHT |

S Fuel Oil Daily Evening Report

London +44 20 7090 1134 - info@freightinvestor.com | Singapore +65 6535 5189 - info@freightinvestor.asia | Shanghai +86 21 63012568

30 January 2024

TIME SPREADS FUEL

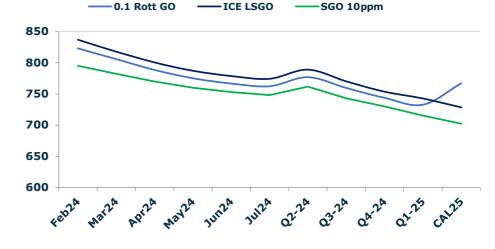
	Barges 3.5	S 380	Rott 0.5%	Sing 0.5%
Feb24/Mar24	-3.50	-2.75	10.75	11.75
Mar24/Apr24	-0.50	-0.25	7.25	10.00
Apr24/May24	0.75	1.50	6.25	7.25
May24/Jun24	2.00	2.75	6.00	7.00
Jun24/Jul24	3.25	3.25	6.00	7.00
Q2-24/Q3-24	10.75	5.00	17.75	21.25
Q3-24/Q4-24	14.75	7.50	14.50	17.75
Q4-24/Q1-25	4.25	-1.50	9.25	11.50
CAL25/CAL26	12.00	12.50	10.0	12.50

GASOIL CURVES

	Rott 0.1	SGO 10ppm	ICE GO
Feb24	823.2	795.2	837.2
Mar24	805.9	782.3	817.9
Apr24	788.6	770.0	800.6
May24	775.3	760.0	787.3
Jun24	766.8	753.3	778.8
Jul24	762.4	748.1	774.4
Q2-24	777.0	761.8	789.0
Q3-24	759.8	743.1	770.3
Q4-24	743.8	730.1	753.8
Q1-25	732.8	715.2	742.8
CAL25	767.3	702.2	728.5

EW SPREAD

	EW380	EW0.5%
Feb24	3.25	50.15
Mar24	2.50	49.15
Apr24	2.25	46.40
May24	1.50	45.40
Jun24	0.75	44.40
Jul24	0.75	43.40
Q2-24	1.50	45.50
Q3-24	0.50	42.00
Q4-24	1.50	38.75
Q1-25	1.25	36.50
CAL25	1.00	33.25



Contact US:

Luke Longhurst Email: lukel@freightinvestor.com Mobile: (+44) 7966 968761

Jessie Deng Email: jessied@freightinvestor.com

Mobile: (+86) 13524516743

Ricky Forman

Email: rickyf@freightinvestor.com Mobile: (+44) 7868 708719

Jarryd Smith Email: jarryds@freightinvestor.com

Mobile: (+65) 8798 4987

Sam Twyford Email: samt@freightinvestor.com Mobile: (+44) 7729 118643

Archie Smith Email: archies@freightinvestor.com

Mobile: (+44) 7355 020663

The information provided in this communication is not intended for retail clients. It is general in nature only and does not constitute advice or an offer to sell, or the solicitation of an offer to purchase any swap or other financial instruments, nor constitute any recommendation on our part. The information has been prepared without considering your investment objectives, financial situation, or knowledge and experience. This material is not a research report and is not intended as such. FIS is not responsible for any trading decisions taken based on this communication. Trading swaps and over-the-counter derivatives, exchange-traded derivatives, and options involve substantial risk and are not suitable for all investors. You are advised to perform an independent investigation to determine whether a transaction is suitable for you. No part of this material may be copied or duplicated in any form by any means or redistributed without our prior written consent. Freight Investor Services Ltd (FIS) is authorised and regulated by the Financial Conduct Authority (FRN: 211452) and is a member of the National Futures Association ("NFA"). Freight Investor Services PTE Ltd ('FIS PTE') is a private limited company, incorporated and registered in Singapore with company number 200603922G, and has subsidiary offices in India and Shanghai. Freight Investor Solutions DMCC ('FIS DMCC') is a private limited company, incorporated and registered in Dubai with company number DMCC1225. Further information about FIS including the location of its offices can be found on our website at freightinvestorservices.com