EMISSIONS | OIL | FERROUS | FREIGHT | AGRI | METALS | ENERGY | PHYSICAL FREIGHT |

FIS

Fuel Oil Daily Evening Report

London +44 20 7090 1134 - info@freightinvestor.com | Singapore +65 6535 5189 - info@freightinvestor.asia | Shanghai +86 21 63012568

08 February 2024

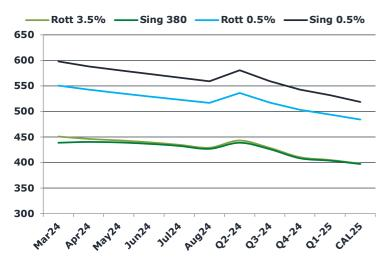
Oil and Energy Market News

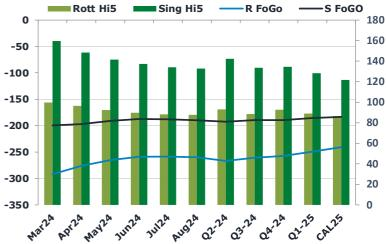
Crude markets have risen to their highest since Feb. 1, with front Brent futures touching intraday highs of \$81.25/bbl, so far. Prices are driven by pessimism that a ceasefire in Gaza is achievable in the short term, which in turn will cause Red Sea disruption to drag on as it has been, with missile strikes from both sides.

The situation in the Middle East deteriorated with the US killing an Iranian-backed militant leader in Baghdad and Israel appearing to reject a ceasefire deal or a pause in the fighting in Gaza.

Brent

81.18	Barges 3.5 %	Sing 380cst	Rott 0.5%	Sing 0.5%	Sing Hi5
Mar24	451.05	438.55	550.75	598.05	160
Apr24	446.30	440.05	542.75	588.30	148
May24	443.30	439.05	535.75	580.55	142
Jun24	439.55	436.30	529.25	573.55	137
Jul24	434.80	432.30	523.00	566.30	134
Aug24	429.05	426.55	516.75	559.30	133
Q2-24	443.00	438.50	536.00	580.75	142
Q3-24	428.75	426.00	517.25	559.50	134
Q4-24	410.50	408.25	503.25	542.75	135
Q1-25	405.00	403.50	494.00	531.75	128
CAL25	397.75	397.00	484.25	518.75	122





Fuel Oil Market News Front month Sing VLSFO crack traded last at \$13.50/bbl – over 50 cents stronger than yesterday's settlement. With higher crude too, VLSFO plat price has rallied about ten dollars in the front Mar24 contract.

HSFO EW continued to trade choppy at the front of the curve, with the Mar24 contract trading across a 5 dollar range, last at -\$12.50/mt, 1 dollar off on the day.

	Rott GOFO	Sing GOFO	R FoGo	S FoGO	Rott Hi5
Mar24	391.56	359.06	-291.75	-199.50	100
Apr24	372.73	345.34	-276.25	-197.00	96
May24	357.58	332.49	-265.25	-191.00	92
Jun24	348.46	324.51	-258.75	-187.25	90
Jul24	346.38	321.66	-258.25	-187.75	88
Aug24	347.55	322.49	-259.75	-189.75	88
Q2-24	359.75	334.44	-266.75	-192.25	93
Q3-24	349.00	322.73	-260.50	-189.25	89
Q4-24	350.00	323.71	-257.25	-189.25	93
Q1-25	338.00	313.56	-249.00	-185.25	89
CAL25	327.00	305.16	-240.50	-183.50	87

EMISSIONS | OIL | FERROUS | FREIGHT | AGRI | METALS | ENERGY | PHYSICAL FREIGHT |

FIS Fuel Oil Daily Evening Report

London +44 20 7090 1134 - info@freightinvestor.com | Singapore +65 6535 5189 - info@freightinvestor.asia | Shanghai +86 21 63012568

08 February 2024

TIME SPREADS FUEL

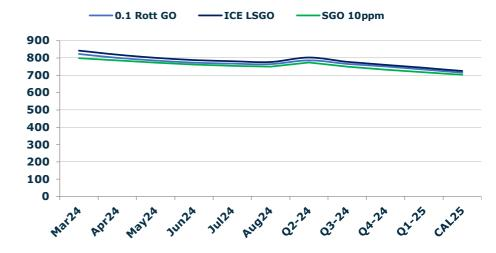
	Barges 3.5	S 380	Rott 0.5%	Sing 0.5%
Mar24/Apr24	4.75	-1.50	8.00	9.75
Apr24/May24	3.00	1.00	7.00	7.75
May24/Jun24	3.75	2.75	6.50	7.00
Jun24/Jul24	4.75	4.00	6.25	7.25
Jul24/Aug24	5.75	5.75	6.25	7.00
Q2-24/Q3-24	12.50	5.00	18.75	21.25
Q3-24/Q4-24	17.75	7.50	14.00	16.75
Q4-24/Q1-25	4.75	-1.50	9.25	11.00
CAL25/CAL26	13.75	12.25	17.3	22.50

GASOIL CURVES

	Rott 0.1	SGO 10ppm	ICE GO
Mar24	822.6	797.6	842.6
Apr24	801.0	785.4	819.0
May24	784.9	771.5	800.9
Jun24	773.0	760.8	788.0
Jul24	767.2	754.0	781.2
Aug24	764.6	749.0	776.6
Q2-24	786.3	772.9	802.8
Q3-24	765.8	748.7	777.8
Q4-24	750.5	732.0	760.5
Q1-25	733.0	717.1	743.0
CAL25	714.8	702.2	724.8

EW SPREAD

-		
	EW380	EW0.5%
Mar24	-12.50	47.30
Apr24	-6.25	45.55
May24	-4.25	44.80
Jun24	-3.25	44.30
Jul24	-2.50	43.30
Aug24	-2.50	42.55
Q2-24	-4.50	44.75
Q3-24	-2.75	42.25
Q4-24	-2.25	39.50
Q1-25	-1.50	37.75
CAL25	-0.50	34.50



Contact US:

Luke Longhurst

Email: lukel@freightinvestor.com Mobile: (+44) 7966 968761

Jessie Deng

Email: jessied@freightinvestor.com

Mobile: (+86) 13524516743

Ricky Forman

Email: rickyf@freightinvestor.com **Mobile:** (+44) 7868 708719

Jarryd Smith

Email: jarryds@freightinvestor.com

Mobile: (+65) 8798 4987

Sam Twyford

Email: samt@freightinvestor.com Mobile: (+44) 7729 118643

Archie Smith

Email: archies@freightinvestor.com

Mobile: (+44) 7355 020663

The information provided in this communication is not intended for retail clients. It is general in nature only and does not constitute advice or an offer to sell, or the solicitation of an offer to purchase any swap or other financial instruments, nor constitute any recommendation on our part. The information has been prepared without considering your investment objectives, financial situation, or knowledge and experience. This material is not a research report and is not intended as such. FIS is not responsible for any trading decisions taken based on this communication. Trading swaps and over-the-counter derivatives, exchange-traded derivatives, and options involve substantial risk and are not suitable for all investors. You are advised to perform an independent investigation to determine whether a transaction is suitable for you. No part of this material may be copied or duplicated in any form by any means or redistributed without our prior written consent. Freight Investor Services Ltd (FIS) is authorised and regulated by the Financial Conduct Authority (FRN: 211452) and is a member of the National Futures Association ("NFA"). Freight Investor Services PTE Ltd ('FIS PTE') is a private limited company, incorporated and registered in Singapore with company number 200603922G, and has subsidiary offices in India and Shanghai. Freight Investor Solutions DMCC ('FIS DMCC') is a private limited company, incorporated and registered in Dubai with company number DMCC1225. Further information about FIS including the location of its offices can be found on our website at freightinvestorservices.com