EMISSIONS | OIL | FERROUS | FREIGHT | AGRI | METALS | ENERGY | PHYSICAL FREIGHT |

# FIS

## **Fuel Oil Daily Morning Report**

London +44 20 7090 1134 - info@freightinvestor.com | Singapore +65 6535 5189 - info@freightinvestor.asia | Shanghai +86 21 63012568

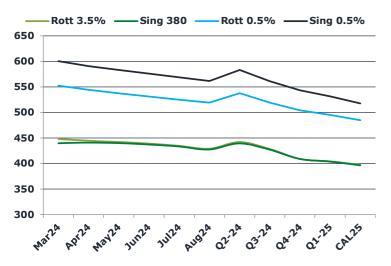
## **09 February 2024**

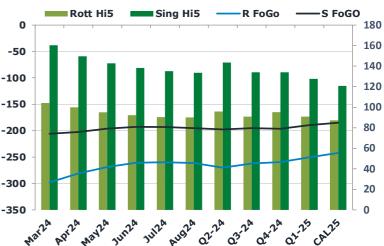
## Oil and Energy Market News

Crude prices are steady today after strong gains yesterday to the highest since Jan 31st, with the front Brent future settling at \$81.63/bbl. Prices are being driven by a higher geopolitical risk premium amid diminishing hope of any near-term ceasefire deal in Gaza and continued missile strikes in the Red Sea.

### **Brent**

| 81.62 | Barges 3.5 % | Sing 380cst | Rott 0.5% | Sing 0.5% | Sing Hi5 |
|-------|--------------|-------------|-----------|-----------|----------|
| Mar24 | 448.30       | 439.80      | 552.45    | 600.05    | 160      |
| Apr24 | 444.55       | 441.05      | 544.45    | 590.55    | 150      |
| May24 | 442.30       | 440.05      | 537.45    | 582.80    | 143      |
| Jun24 | 439.05       | 437.30      | 531.20    | 575.55    | 138      |
| Jul24 | 434.55       | 433.30      | 524.95    | 568.30    | 135      |
| Aug24 | 429.05       | 427.55      | 519.20    | 561.05    | 134      |
| Q2-24 | 442.00       | 439.50      | 537.75    | 583.00    | 144      |
| Q3-24 | 428.50       | 427.00      | 519.25    | 561.00    | 134      |
| Q4-24 | 409.00       | 409.00      | 504.25    | 543.00    | 134      |
| Q1-25 | 404.25       | 403.75      | 495.00    | 531.25    | 128      |
| CAL25 | 397.50       | 396.50      | 484.75    | 517.25    | 121      |





## Fuel Oil Market News

VLSFO is flat today, lacking some early liquidity amid the beginning of Chinese New Year. There was an early Singapore window.

Mar24 Rotterdam HSFO crack is off almost 50c here, trading last at -\$10.35/bbl and offered on in the market.

|       | Rott GOFO | Sing GOFO | R FoGo  | S FoGO  | Rott Hi5 |
|-------|-----------|-----------|---------|---------|----------|
| Mar24 | 401.96    | 365.96    | -297.75 | -205.75 | 104      |
| Apr24 | 380.88    | 352.05    | -281.00 | -202.50 | 100      |
| May24 | 363.62    | 338.89    | -268.50 | -196.25 | 95       |
| Jun24 | 352.76    | 330.84    | -260.50 | -192.50 | 92       |
| Jul24 | 350.13    | 328.14    | -259.75 | -193.25 | 90       |
| Aug24 | 351.05    | 328.45    | -261.00 | -195.00 | 90       |
| Q2-24 | 365.75    | 340.89    | -270.00 | -197.50 | 96       |
| Q3-24 | 353.00    | 329.18    | -262.25 | -195.25 | 91       |
| Q4-24 | 354.75    | 330.41    | -259.50 | -196.50 | 95       |
| Q1-25 | 341.00    | 317.04    | -250.25 | -189.50 | 91       |
| CAL25 | 329.25    | 305.66    | -242.00 | -185.00 | 87       |

EMISSIONS | OIL | FERROUS | FREIGHT | AGRI | METALS | ENERGY | PHYSICAL FREIGHT |

# FIS Fuel Oil Daily Morning Report

London +44 20 7090 1134 - info@freightinvestor.com | Singapore +65 6535 5189 - info@freightinvestor.asia | Shanghai +86 21 63012568

## **09 February 2024**

#### **TIME SPREADS FUEL**

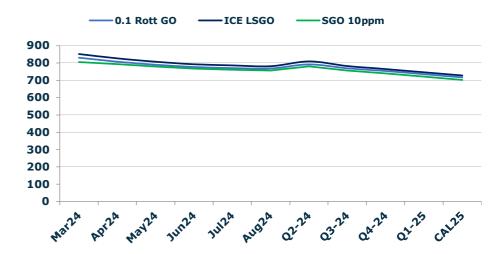
#### S 380 Rott 0.5% Barges 3.5 Sing 0.5% Mar24/Apr24 3.75 -1.25 8.00 9.50 Apr24/May24 2.25 1.00 7.00 7.75 6.25 May24/Jun24 3.25 2.75 7.25 6.25 Jun24/Jul24 4.50 4.00 7.25 5.75 Jul24/Aug24 5.50 5.75 7.25 Q2-24/Q3-24 12.50 5.00 18.50 22.00 Q3-24/Q4-24 18.00 7.50 15.00 18.00 9.25 Q4-24/Q1-25 5.25 -1.50 11.75 CAL25/CAL26 14.50 13.00 18.8 22.25

#### **GASOIL CURVES**

|       | Rott 0.1 | SGO 10ppm | ICE GO |
|-------|----------|-----------|--------|
| Mar24 | 830.3    | 805.8     | 850.3  |
| Apr24 | 807.4    | 793.1     | 825.4  |
| May24 | 789.9    | 778.9     | 805.9  |
| Jun24 | 776.8    | 768.1     | 791.8  |
| Jul24 | 770.7    | 761.4     | 784.7  |
| Aug24 | 768.1    | 756.0     | 780.1  |
| Q2-24 | 791.5    | 780.4     | 807.8  |
| Q3-24 | 769.5    | 756.2     | 781.5  |
| Q4-24 | 753.8    | 739.4     | 763.8  |
| Q1-25 | 735.3    | 720.8     | 745.3  |
| CAL25 | 716.8    | 702.2     | 726.8  |

#### **EW SPREAD**

|       | EW380 | EW0.5% |
|-------|-------|--------|
| Mar24 | -8.50 | 47.60  |
| Apr24 | -3.50 | 46.10  |
| May24 | -2.25 | 45.35  |
| Jun24 | -1.75 | 44.35  |
| Jul24 | -1.25 | 43.35  |
| Aug24 | -1.50 | 41.85  |
| Q2-24 | -2.50 | 45.25  |
| Q3-24 | -1.50 | 41.75  |
| Q4-24 | 0.00  | 38.75  |
| Q1-25 | -0.50 | 36.25  |
|       |       |        |
| CAL25 | -0.50 | 32.50  |



## Contact US:

**Luke Longhurst** 

Email: lukel@freightinvestor.com Mobile: (+44) 7966 968761

Jessie Deng

Email: jessied@freightinvestor.com

Mobile: (+86) 13524516743

**Ricky Forman** 

**Email:** rickyf@freightinvestor.com **Mobile:** (+44) 7868 708719

WODIC: (144) 7000 700

**Jarryd Smith** 

Email: jarryds@freightinvestor.com

Mobile: (+65) 8798 4987

Sam Twyford

Email: samt@freightinvestor.com Mobile: (+44) 7729 118643

**Archie Smith** 

Email: archies@freightinvestor.com

Mobile: (+44) 7355 020663

The information provided in this communication is not intended for retail clients. It is general in nature only and does not constitute advice or an offer to sell, or the solicitation of an offer to purchase any swap or other financial instruments, nor constitute any recommendation on our part. The information has been prepared without considering your investment objectives, financial situation, or knowledge and experience. This material is not a research report and is not intended as such. FIS is not responsible for any trading decisions taken based on this communication. Trading swaps and over-the-counter derivatives, exchange-traded derivatives, and options involve substantial risk and are not suitable for all investors. You are advised to perform an independent investigation to determine whether a transaction is suitable for you. No part of this material may be copied or duplicated in any form by any means or redistributed without our prior written consent. Freight Investor Services Ltd (FIS) is authorised and regulated by the Financial Conduct Authority (FRN: 211452) and is a member of the National Futures Association ("NFA"). Freight Investor Services PTE Ltd ('FIS PTE') is a private limited company, incorporated and registered in Singapore with company number 200603922G, and has subsidiary offices in India and Shanghai. Freight Investor Solutions DMCC ('FIS DMCC') is a private limited company, incorporated and registered in Dubai with company number DMCC1225. Further information about FIS including the location of its offices can be found on our website at freightinvestorservices.com