| EMISSIONS | OIL | FERROUS | FREIGHT | AGRI | METALS | ENERGY | PHYSICAL FREIGHT |

Fuel Oil Daily Morning Report

London +44 20 7090 1134 - info@freightinvestor.com | Singapore +65 6535 5189 - info@freightinvestor.asia | Shanghai +86 21 63012568

12 February 2024

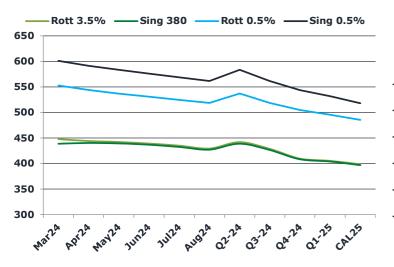
Brent

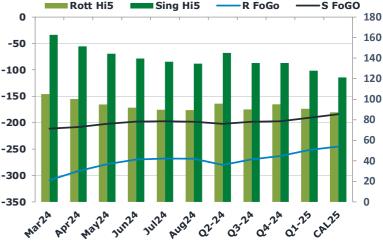
Oil and Energy Market News

Crude prices are drifting down from a Brent front month peak of \$82.45/bbl, touched on Friday, amid thin trading volumes due to Chinese New Year holidays in Asia.

Also adding to downward pressure on prices is Iran's comment that progress is being made to find a "diplomatic solution" to the situation in Gaza including the release of Israeli hostages.

81.36	Barges 3.5 %	Sing 380cst	Rott 0.5%	Sing 0.5%	Sing Hi5
Mar24	447.95	438.45	552.75	601.00	163
Apr24	444.20	439.95	544.25	591.25	151
May24	442.20	439.20	537.00	583.50	144
Jun24	439.20	436.45	530.75	576.00	140
Jul24	434.95	432.20	524.50	568.75	137
Aug24	429.45	426.95	518.75	561.50	135
Q2-24	441.75	438.50	537.25	583.50	145
Q3-24	428.75	426.25	518.75	561.50	135
Q4-24	409.75	408.50	504.75	543.75	135
Q1-25	405.25	404.00	495.75	531.75	128
CAL25	398.50	396.75	485.50	518.00	121





Fuel Oil Market News

Minimal fuel trades in the market so far this morning amid holidays in Asia taking liquidity out of the market. Activity will pick up as European participants wake up.

Front month Rotterdam 3.5% barges crack is trading flat on the day at -\$10.20/bbl.

	Rott GOFO	Sing GOFO	R FoGo	S FoGO	Rott Hi5
Mar24	413.66	374.16	-308.75	-211.50	105
Apr24	391.49	359.92	-291.50	-208.50	100
May24	373.28	346.82	-278.50	-202.50	95
Jun24	361.38	337.87	-269.75	-198.25	92
Jul24	357.34	334.30	-267.75	-197.75	90
Aug24	357.37	332.99	-268.00	-198.50	89
Q2-24	375.50	347.48	-280.00	-202.50	96
Q3-24	359.50	333.65	-269.50	-198.50	90
Q4-24	358.00	332.78	-263.00	-197.50	95
Q1-25	342.00	318.65	-251.50	-191.00	91
CAL25	332.00	305.41	-245.00	-184.25	87

EMISSIONS | OIL | FERROUS | FREIGHT | AGRI | METALS | ENERGY | PHYSICAL FREIGHT |

S Fuel Oil Daily Morning Report

London +44 20 7090 1134 - info@freightinvestor.com | Singapore +65 6535 5189 - info@freightinvestor.asia | Shanghai +86 21 63012568

12 February 2024

TIME SPREADS FUEL

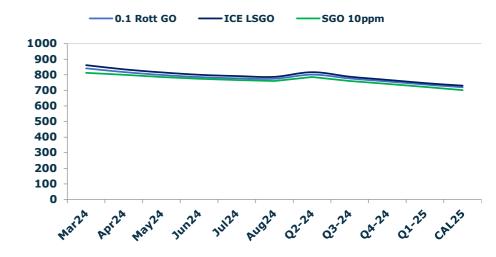
	Barges 3.5	S 380	Rott 0.5%	Sing 0.5%
Mar24/Apr24	3.75	-1.50	8.50	9.75
Apr24/May24	2.00	0.75	7.25	7.75
May24/Jun24	3.00	2.75	6.25	7.50
Jun24/Jul24	4.25	4.25	6.25	7.25
Jul24/Aug24	5.50	5.25	5.75	7.25
Q2-24/Q3-24	12.25	5.00	18.50	22.00
Q3-24/Q4-24	17.75	7.50	14.00	17.75
Q4-24/Q1-25	4.50	-1.50	9.00	12.00
CAL25/CAL26	14.50	13.00	13.5	16.25

GASOIL CURVES

	Rott 0.1	SGO 10ppm	ICE GO
Mar24	841.6	812.6	861.6
Apr24	817.7	799.9	835.7
May24	799.5	786.0	815.5
Jun24	785.6	774.3	800.6
Jul24	778.3	766.5	792.3
Aug24	774.8	759.9	786.8
Q2-24	801.0	786.0	817.3
Q3-24	776.3	759.9	788.3
Q4-24	757.8	741.3	767.8
Q1-25	737.3	722.7	747.3
CAL25	720.5	702.2	730.5

EW SPREAD

	EW380	EW0.5%
Mar24	-9.50	48.25
Apr24	-4.25	47.00
May24	-3.00	46.50
Jun24	-2.75	45.25
Jul24	-2.75	44.25
Aug24	-2.50	42.75
Q2-24	-3.25	46.25
Q3-24	-2.50	42.75
Q4-24	-1.25	39.00
Q1-25	-1.25	36.00
CAL25	-0.50	32.50



Contact US:

Luke Longhurst Email: lukel@freightinvestor.com Mobile: (+44) 7966 968761

Jessie Deng Email: jessied@freightinvestor.com

Mobile: (+86) 13524516743

Ricky Forman Email: rickyf@freightinvestor.com Mobile: (+44) 7868 708719

Jarryd Smith Email: jarryds@freightinvestor.com

Mobile: (+65) 8798 4987

Sam Twyford Email: samt@freightinvestor.com Mobile: (+44) 7729 118643

Archie Smith Email: archies@freightinvestor.com

Mobile: (+44) 7355 020663

The information provided in this communication is not intended for retail clients. It is general in nature only and does not constitute advice or an offer to sell, or the solicitation of an offer to purchase any swap or other financial instruments, nor constitute any recommendation on our part. The information has been prepared without considering your investment objectives, financial situation, or knowledge and experience. This material is not a research report and is not intended as such. FIS is not responsible for any trading decisions taken based on this communication. Trading swaps and over-the-counter derivatives, exchange-traded derivatives, and options involve substantial risk and are not suitable for all investors. You are advised to perform an independent investigation to determine whether a transaction is suitable for you. No part of this material may be copied or duplicated in any form by any means or redistributed without our prior written consent. Freight Investor Services Ltd (FIS) is authorised and regulated by the Financial Conduct Authority (FRN: 211452) and is a member of the National Futures Association ("NFA"). Freight Investor Services PTE Ltd ('FIS PTE') is a private limited company, incorporated and registered in Singapore with company number 200603922G, and has subsidiary offices in India and Shanghai. Freight Investor Solutions DMCC ('FIS DMCC') is a private limited company, incorporated and registered in Dubai with company number DMCC1225. Further information about FIS including the location of its offices can be found on our website at freightinvestorservices.com