| EMISSIONS | OIL | FERROUS | FREIGHT | AGRI | METALS | ENERGY | PHYSICAL FREIGHT |

Fuel Oil Daily Evening Report

London +44 20 7090 1134 - info@freightinvestor.com | Singapore +65 6535 5189 - info@freightinvestor.asia | Shanghai +86 21 63012568

Brent

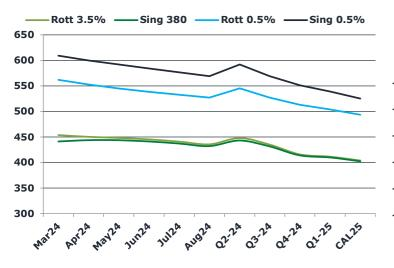
13 February 2024

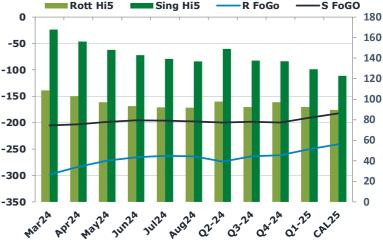
Oil and Energy Market News

Crude markets have found further support today, with front Brent futures ticking up to new intraday highs of \$83.04/bbl, despite US CPI data coming in higher than expected. Middle East tensions and subsequent supply impacts continue to support prompt pricing. The crude time spreads have also rallied on the day after yesterday's narrowing.

As well as this, OPEC maintained its oil demand growth forecast for 2024 and 2025 and is steady on the month according to their recent Monthly Oil Market Report.

| 82.80 | Barges 3.5 % | Sing 380cst | Rott 0.5% | Sing 0.5% | Sing Hi5 |
|-------|--------------|-------------|-----------|-----------|----------|
| Mar24 | 453.40 | 441.40 | 561.95 | 609.25 | 168 |
| Apr24 | 449.90 | 443.90 | 552.70 | 600.00 | 156 |
| May24 | 447.90 | 443.65 | 544.95 | 591.75 | 148 |
| Jun24 | 444.90 | 441.15 | 538.20 | 584.00 | 143 |
| Jul24 | 440.65 | 437.15 | 532.70 | 576.50 | 139 |
| Aug24 | 435.40 | 432.15 | 527.20 | 569.00 | 137 |
| Q2-24 | 447.50 | 443.00 | 545.25 | 592.00 | 149 |
| Q3-24 | 434.75 | 431.50 | 527.25 | 569.00 | 138 |
| Q4-24 | 416.00 | 414.00 | 513.00 | 551.00 | 137 |
| Q1-25 | 411.50 | 410.00 | 504.00 | 539.25 | 129 |
| CAL25 | 404.00 | 402.50 | 493.50 | 525.25 | 123 |





Fuel Oil Market News

Mar24 VLSFO cracks are relatively unchanged on the day, printing last at \$13.80/bbl and \$6.35/bbl in the Sing and Euro, respectively.

Front HSFO EW fell over two dollars on the day, to -\$12.00/mt.

| | Rott GOFO | Sing GOFO | R FoGo | S FoGO | Rott Hi5 |
|-------|-----------|-----------|---------|---------|----------|
| Mar24 | 406.64 | 373.14 | -298.00 | -205.25 | 109 |
| Apr24 | 386.19 | 359.09 | -283.50 | -203.00 | 103 |
| May24 | 368.77 | 346.68 | -271.75 | -198.50 | 97 |
| Jun24 | 358.84 | 338.38 | -265.50 | -195.50 | 93 |
| Jul24 | 354.79 | 335.30 | -262.75 | -196.00 | 92 |
| Aug24 | 355.18 | 334.71 | -263.50 | -197.75 | 92 |
| Q2-24 | 371.25 | 348.56 | -273.50 | -199.50 | 98 |
| Q3-24 | 356.25 | 335.85 | -263.75 | -198.25 | 93 |
| Q4-24 | 358.50 | 336.59 | -261.50 | -199.50 | 97 |
| Q1-25 | 342.50 | 320.10 | -250.00 | -190.75 | 93 |
| CAL25 | 330.50 | 305.25 | -241.00 | -182.50 | 90 |

EMISSIONS | OIL | FERROUS | FREIGHT | AGRI | METALS | ENERGY | PHYSICAL FREIGHT |

S Fuel Oil Daily Evening Report

London +44 20 7090 1134 - info@freightinvestor.com | Singapore +65 6535 5189 - info@freightinvestor.asia | Shanghai +86 21 63012568

13 February 2024

TIME SPREADS FUEL

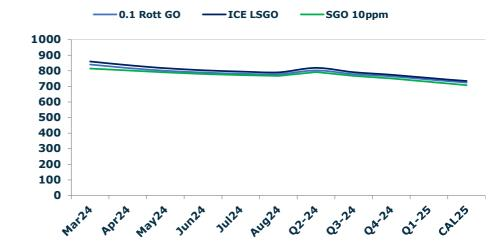
| | Barges 3.5 | S 380 | Rott 0.5% | Sing 0.5% |
|-------------|------------|-------|-----------|-----------|
| Mar24/Apr24 | 3.50 | -2.50 | 9.25 | 9.25 |
| Apr24/May24 | 2.00 | 0.25 | 7.75 | 8.25 |
| May24/Jun24 | 3.00 | 2.50 | 6.75 | 7.75 |
| Jun24/Jul24 | 4.25 | 4.00 | 5.50 | 7.50 |
| Jul24/Aug24 | 5.25 | 5.00 | 5.50 | 7.50 |
| | | | | |
| Q2-24/Q3-24 | 11.50 | 5.00 | 18.00 | 23.00 |
| Q3-24/Q4-24 | 17.50 | 7.50 | 14.25 | 18.00 |
| Q4-24/Q1-25 | 4.00 | -1.50 | 9.00 | 11.75 |
| | | | | |
| CAL25/CAL26 | 14.50 | 13.00 | 16.0 | 17.75 |
| | | | | |

GASOIL CURVES

| | Rott 0.1 | SGO 10ppm | ICE GO |
|-------|----------|-----------|--------|
| Mar24 | 840.0 | 814.5 | 860.0 |
| Apr24 | 818.1 | 803.0 | 836.1 |
| May24 | 800.7 | 790.3 | 816.7 |
| Jun24 | 788.7 | 779.5 | 803.7 |
| Jul24 | 781.4 | 772.4 | 795.4 |
| Aug24 | 778.6 | 766.9 | 790.6 |
| Q2-24 | 802.5 | 791.6 | 818.8 |
| Q3-24 | 779.0 | 767.4 | 791.0 |
| Q4-24 | 764.5 | 750.6 | 774.5 |
| Q1-25 | 744.0 | 730.1 | 754.0 |
| CAL25 | 724.5 | 707.8 | 734.5 |

EW SPREAD

| | EW380 | EW0.5% |
|-------|--------|--------|
| Mar24 | -12.00 | 47.30 |
| Apr24 | -6.00 | 47.30 |
| May24 | -4.25 | 46.80 |
| Jun24 | -3.75 | 45.80 |
| Jul24 | -3.50 | 43.80 |
| Aug24 | -3.25 | 41.80 |
| Q2-24 | -4.50 | 46.75 |
| Q3-24 | -3.25 | 41.75 |
| Q4-24 | -2.00 | 38.00 |
| Q1-25 | -1.50 | 35.25 |
| CAL25 | -0.75 | 31.75 |



Contact US:

Luke Longhurst Email: lukel@freightinvestor.com Mobile: (+44) 7966 968761

Jessie Deng Email: jessied@freightinvestor.com

Mobile: (+86) 13524516743

Ricky Forman

Email: rickyf@freightinvestor.com Mobile: (+44) 7868 708719

Jarryd Smith Email: jarryds@freightinvestor.com

Mobile: (+65) 8798 4987

Sam Twyford Email: samt@freightinvestor.com Mobile: (+44) 7729 118643

Archie Smith Email: archies@freightinvestor.com

Mobile: (+44) 7355 020663

The information provided in this communication is not intended for retail clients. It is general in nature only and does not constitute advice or an offer to sell, or the solicitation of an offer to purchase any swap or other financial instruments, nor constitute any recommendation on our part. The information has been prepared without considering your investment objectives, financial situation, or knowledge and experience. This material is not a research report and is not intended as such. FIS is not responsible for any trading decisions taken based on this communication. Trading swaps and over-the-counter derivatives, exchange-traded derivatives, and options involve substantial risk and are not suitable for all investors. You are advised to perform an independent investigation to determine whether a transaction is suitable for you. No part of this material may be copied or duplicated in any form by any means or redistributed without our prior written consent. Freight Investor Services Ltd (FIS) is authorised and regulated by the Financial Conduct Authority (FRN: 211452) and is a member of the National Futures Association ("NFA"). Freight Investor Services PTE Ltd ('FIS PTE') is a private limited company, incorporated and registered in Singapore with company number 200603922G, and has subsidiary offices in India and Shanghai. Freight Investor Solutions DMCC ('FIS DMCC') is a private limited company, incorporated and registered in Dubai with company number DMCC1225. Further information about FIS including the location of its offices can be found on our website at freightinvestorservices.com