EMISSIONS | OIL | FERROUS | FREIGHT | AGRI | METALS | ENERGY | PHYSICAL FREIGHT |

# FIS

# Fuel Oil Daily Morning Report

London +44 20 7090 1134 - info@freightinvestor.com | Singapore +65 6535 5189 - info@freightinvestor.asia | Shanghai +86 21 63012568

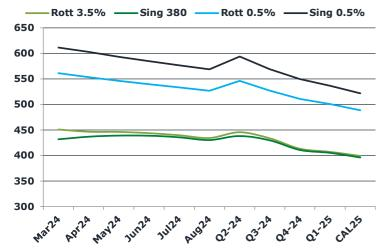
# **27 February 2024**

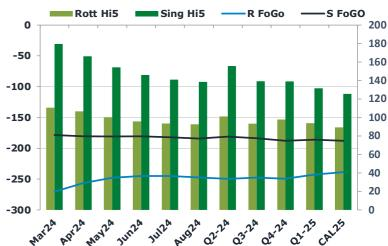
## Oil and Energy Market News

Oil prices continue to trade within a narrow range this morning and are hovering around the intraday highs of around \$82/bbl in the more actively traded May24 contract, having held on to Monday's gains. Increased demand from US and China refiners plus continued geopolitical issues have offset higher non-OPEC output. The USD index is little changed.

## **Brent**

81.96	Barges 3.5 %	Sing 380cst	Rott 0.5%	Sing 0.5%	Sing Hi5
Mar24	450.90	431.90	561.40	611.55	180
Apr24	446.65	436.90	553.40	603.05	166
May24	446.15	439.15	546.40	593.30	154
Jun24	443.90	438.90	539.65	584.80	146
Jul24	439.65	435.65	533.15	576.55	141
Aug24	434.40	430.40	526.90	568.80	138
Q2-24	445.50	438.25	546.50	593.75	156
Q3-24	433.75	429.75	527.00	569.00	139
Q4-24	413.25	410.75	511.00	549.75	139
Q1-25	407.25	405.25	501.00	536.75	132
CAL25	399.25	396.25	488.50	521.75	126





# Front Sing 0.5% crack is very wide this morning, but we are marking value around the \$14.40/bbl basis some of the flat price levels printing in the market. Q324 crack has been getting paid all morning at \$10.31/bbl.

	Rott GOFO	Sing GOFO	R FoGo	S FoGO	Rott Hi5
Mar24	380.64	358.14	-270.25	-178.50	111
Apr24	363.06	346.59	-256.25	-180.50	107
May24	348.11	335.02	-247.75	-180.75	100
Jun24	340.76	326.41	-245.00	-180.50	96
Jul24	338.45	322.80	-245.00	-182.00	93
Aug24	339.83	322.69	-247.25	-184.25	92
Q2-24	350.75	336.55	-249.75	-181.00	101
Q3-24	340.75	322.70	-247.50	-183.50	93
Q4-24	347.25	326.80	-249.50	-187.75	98
Q1-25	336.25	317.40	-242.50	-186.00	94
CAL25	328.00	313.36	-238.75	-187.75	89

EMISSIONS | OIL | FERROUS | FREIGHT | AGRI | METALS | ENERGY | PHYSICAL FREIGHT |

# FIS Fuel Oil Daily Morning Report

London +44 20 7090 1134 - info@freightinvestor.com | Singapore +65 6535 5189 - info@freightinvestor.asia | Shanghai +86 21 63012568

# **27 February 2024**

#### **TIME SPREADS FUEL**

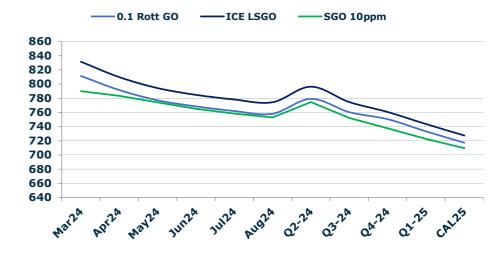
#### S 380 Rott 0.5% Sing 0.5% Barges 3.5 Mar24/Apr24 4.25 -5.00 8.00 8.50 Apr24/May24 0.50 -2.25 7.00 9.75 2.25 0.25 6.75 May24/Jun24 8.50 6.50 Jun24/Jul24 4.25 3.25 8.25 6.25 Jul24/Aug24 5.25 5.25 7.75 19.50 Q2-24/Q3-24 11.75 8.50 24.75 Q3-24/Q4-24 20.50 19.00 16.00 19.25 5.50 10.00 Q4-24/Q1-25 6.00 13.00 CAL25/CAL26 16.50 15.00 20.3 20.75

#### **GASOIL CURVES**

	Rott 0.1	SGO 10ppm	ICE GO
Mar24	811.5	790.0	831.5
Apr24	791.7	783.5	809.7
May24	777.3	774.2	794.3
Jun24	768.7	765.3	784.7
Jul24	762.1	758.5	778.1
Aug24	758.2	753.1	774.2
Q2-24	779.3	774.8	796.3
Q3-24	760.5	752.5	774.5
Q4-24	750.5	737.6	760.5
Q1-25	733.5	722.7	743.5
CAL25	717.3	709.6	727.3

### **EW SPREAD**

	EW380	EW0.5%
Mar24	-19.00	50.15
Apr24	-9.75	49.65
May24	-7.00	46.90
Jun24	-5.00	45.15
Jul24	-4.00	43.40
Aug24	-4.00	41.90
Q2-24	-7.25	47.25
Q3-24	-4.00	42.00
Q4-24	-2.50	38.75
Q1-25	-2.00	35.75
CAL25	-3.00	33.25



## Contact US:

**Luke Longhurst** 

**Email:** lukel@freightinvestor.com **Mobile:** (+44) 7966 968761

Jessie Deng

Email: jessied@freightinvestor.com

Mobile: (+86) 13524516743

**Ricky Forman** 

**Email:** rickyf@freightinvestor.com **Mobile:** (+44) 7868 708719

**Jarryd Smith** 

Email: jarryds@freightinvestor.com

Mobile: (+65) 8798 4987

Sam Twyford

Email: samt@freightinvestor.com Mobile: (+44) 7729 118643

**Archie Smith** 

Email: archies@freightinvestor.com

Mobile: (+44) 7355 020663

The information provided in this communication is not intended for retail clients. It is general in nature only and does not constitute advice or an offer to sell, or the solicitation of an offer to purchase any swap or other financial instruments, nor constitute any recommendation on our part. The information has been prepared without considering your investment objectives, financial situation, or knowledge and experience. This material is not a research report and is not intended as such. FIS is not responsible for any trading decisions taken based on this communication. Trading swaps and over-the-counter derivatives, exchange-traded derivatives, and options involve substantial risk and are not suitable for all investors. You are advised to perform an independent investigation to determine whether a transaction is suitable for you. No part of this material may be copied or duplicated in any form by any means or redistributed without our prior written consent. Freight Investor Services Ltd (FIS) is authorised and regulated by the Financial Conduct Authority (FRN: 211452) and is a member of the National Futures Association ("NFA"). Freight Investor Services PTE Ltd ('FIS PTE') is a private limited company, incorporated and registered in Singapore with company number 200603922G, and has subsidiary offices in India and Shanghai. Freight Investor Solutions DMCC ('FIS DMCC') is a private limited company, incorporated and registered in Dubai with company number DMCC1225. Further information about FIS including the location of its offices can be found on our website at freightinvestorservices.com