| EMISSIONS | OIL | FERROUS | FREIGHT | AGRI | METALS | ENERGY | PHYSICAL FREIGHT |

Fuel Oil Daily Morning Report

London +44 20 7090 1134 - info@freightinvestor.com | Singapore +65 6535 5189 - info@freightinvestor.asia | Shanghai +86 21 63012568

29 February 2024

Brent

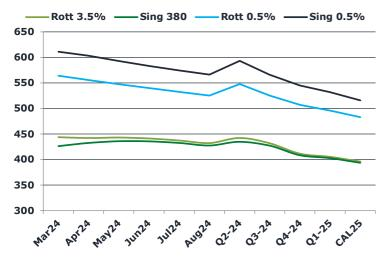
Oil and Energy Market News

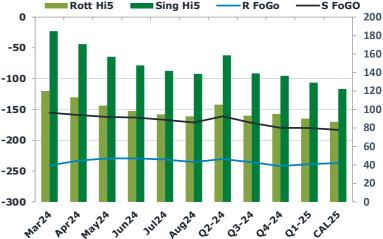
May24 Brent crude futures are trading softer today, having settled last night at \$82.15/bbl, continuing on from a net decline yesterday as crude backwardation strengthens. Downward pressure came following another build in US crude stocks according to the latest weekly EIA data amid concerns for slow demand.

US DOE Oil Inventories Feb-23:

- Crude: +4199K (est +3717K; prev +3514K)
- Distillate: -510K (est -2000K; prev -4008K)
- Cushing Crude: +1458K (prev +741K)
- Gasoline: -2832K (est -2835K; prev -293K)
- Refinery Utilisation: +0.90% (est +0.50%; prev 0.00%)

Dicit					
81.85	Barges 3.5 %	Sing 380cst	Rott 0.5%	Sing 0.5%	Sing Hi5
Mar24	443.80	426.30	563.80	610.80	185
Apr24	442.05	432.55	555.30	603.05	171
May24	443.05	435.80	547.30	592.55	157
Jun24	441.30	435.55	539.55	583.05	148
Jul24	437.30	432.55	532.05	574.05	142
Aug24	432.30	427.55	524.80	565.80	138
Q2-24	442.25	434.75	547.50	593.00	158
Q3-24	431.75	427.00	525.00	565.75	139
Q4-24	411.50	408.50	506.75	544.75	136
Q1-25	405.25	402.75	495.50	531.50	129
CAL25	396.00	393.50	482.50	515.50	122





Fuel Oil Market News

The fuel complex is softer this morning, with front cracks and spreads off from yesterday's levels.

Mar24 Sing0.5% crack traded last at \$14.40/bbl – down over 50cents on the day. This could potentially be following softer RBOB cracks, which are often correlated as gasoline is in the same blending pool as VLSFO.

	Rott GOFO	Sing GOFO	R FoGo	S FoGO	Rott Hi5
Mar24	360.87	339.62	-240.75	-155.00	120
Apr24	346.32	329.27	-233.00	-158.75	113
May24	333.62	318.64	-229.25	-162.00	104
Jun24	327.53	310.70	-229.25	-163.25	98
Jul24	326.12	308.33	-231.25	-166.75	95
Aug24	327.79	309.24	-235.25	-171.00	93
Q2-24	335.75	319.56	-230.50	-161.25	105
Q3-24	328.75	310.55	-235.50	-171.75	93
Q4-24	337.00	316.01	-241.75	-179.75	95
Q1-25	328.75	308.73	-238.50	-180.00	90
CAL25	323.50	304.94	-237.00	-183.00	87

EMISSIONS | OIL | FERROUS | FREIGHT | AGRI | METALS | ENERGY | PHYSICAL FREIGHT |

S Fuel Oil Daily Morning Report

London +44 20 7090 1134 - info@freightinvestor.com | Singapore +65 6535 5189 - info@freightinvestor.asia | Shanghai +86 21 63012568

29 February 2024

TIME SPREADS FUEL

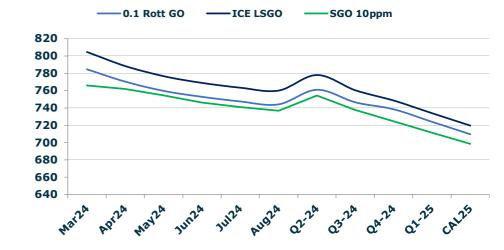
	Barges 3.5	S 380	Rott 0.5%	Sing 0.5%
Mar24/Apr24	1.75	-6.25	8.50	7.75
Apr24/May24	-1.00	-3.25	8.00	10.50
May24/Jun24	1.75	0.25	7.75	9.50
Jun24/Jul24	4.00	3.00	7.50	9.00
Jul24/Aug24	5.00	5.00	7.25	8.25
Q2-24/Q3-24	10.50	7.75	22.50	27.25
Q3-24/Q4-24	20.25	18.50	18.25	21.00
Q4-24/Q1-25	6.25	5.75	11.25	13.25
CAL25/CAL26	16.50	15.00	15.5	16.00

GASOIL CURVES

	Rott 0.1	SGO 10ppm	ICE GO
Mar24	784.7	765.9	804.7
Apr24	770.4	761.8	788.4
May24	759.7	754.4	776.7
Jun24	752.8	746.2	768.8
Jul24	747.4	740.9	763.4
Aug24	744.1	736.8	760.1
Q2-24	761.0	754.3	778.0
Q3-24	746.5	737.6	760.5
Q4-24	738.5	724.5	748.5
Q1-25	724.0	711.5	734.0
CAL25	709.5	698.4	719.5

EW SPREAD

	EW380	EW0.5%
Mar24	-17.50	47.00
Apr24	-9.50	47.75
May24	-7.25	45.25
Jun24	-5.75	43.50
Jul24	-4.75	42.00
Aug24	-4.75	41.00
Q2-24	-7.50	45.50
Q3-24	-4.75	40.75
Q4-24	-3.00	38.00
Q1-25	-2.50	36.00
CAL25	-2.50	33.00



Contact US:

Luke Longhurst Email: lukel@freightinvestor.com Mobile: (+44) 7966 968761

Jessie Deng Email: jessied@freightinvestor.com

Mobile: (+86) 13524516743

Ricky Forman

Email: rickyf@freightinvestor.com Mobile: (+44) 7868 708719

Jarryd Smith Email: jarryds@freightinvestor.com

Mobile: (+65) 8798 4987

Sam Twyford Email: samt@freightinvestor.com Mobile: (+44) 7729 118643

Archie Smith Email: archies@freightinvestor.com

Mobile: (+44) 7355 020663

The information provided in this communication is not intended for retail clients. It is general in nature only and does not constitute advice or an offer to sell, or the solicitation of an offer to purchase any swap or other financial instruments, nor constitute any recommendation on our part. The information has been prepared without considering your investment objectives, financial situation, or knowledge and experience. This material is not a research report and is not intended as such. FIS is not responsible for any trading decisions taken based on this communication. Trading swaps and over-the-counter derivatives, exchange-traded derivatives, and options involve substantial risk and are not suitable for all investors. You are advised to perform an independent investigation to determine whether a transaction is suitable for you. No part of this material may be copied or duplicated in any form by any means or redistributed without our prior written consent. Freight Investor Services Ltd (FIS) is authorised and regulated by the Financial Conduct Authority (FRN: 211452) and is a member of the National Futures Association ("NFA"). Freight Investor Services PTE Ltd ('FIS PTE') is a private limited company, incorporated and registered in Singapore with company number 200603922G, and has subsidiary offices in India and Shanghai. Freight Investor Solutions DMCC ('FIS DMCC') is a private limited company, incorporated and registered in Dubai with company number DMCC1225. Further information about FIS including the location of its offices can be found on our website at freightinvestorservices.com