| EMISSIONS | OIL | FERROUS | FREIGHT | AGRI | METALS | ENERGY | PHYSICAL FREIGHT |

Fuel Oil Daily Morning Report

London +44 20 7090 1134 - info@freightinvestor.com | Singapore +65 6535 5189 - info@freightinvestor.asia | Shanghai +86 21 63012568

06 March 2024

Brent

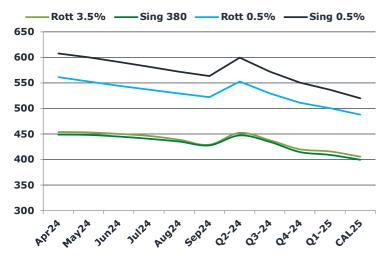
Oil and Energy Market News

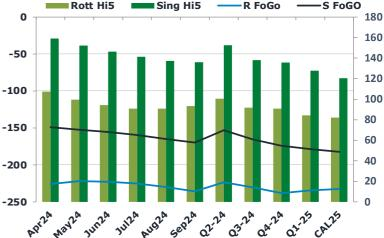
The front month Brent future holds within the \$81.00/bbl to \$84.30/bbl range seen last week as signs of tighter supply from OPEC+ cuts into Q2 are weighed against macro concerns in US and China. It settled last night at \$82.04/bbl.

API weekly oil stock data from late yesterday according to Bloomberg.

Crude +0.4mbbl Cushing +0.5mbbl Gasoline -2.8mbbl Distillate -1.8mbbl

82.58	Barges 3.5 %	Sing 380cst	Rott 0.5%	Sing 0.5%	Sing Hi5
Apr24	453.60	448.60	560.90	607.60	159
May24	452.85	447.85	552.40	600.10	152
Jun24	449.85	444.85	544.15	591.10	146
Jul24	445.85	440.35	536.65	581.60	141
Aug24	438.35	434.85	529.15	572.10	137
Sep24	428.60	427.35	521.90	563.35	136
Q2-24	452.00	447.00	552.50	599.50	153
Q3-24	437.50	434.25	529.25	572.25	138
Q4-24	420.00	414.75	510.75	550.50	136
Q1-25	415.75	409.00	500.00	536.75	128
CAL25	405.50	399.50	487.75	520.00	121





Fuel Oil Market News

Apr24 Rotterdam 3.5% crack is 25 cents higher this morning, trading last at -\$10.20/bbl. The crack has been climbing since the back end of last week, up by around \$1.50 as Europe heads into refinery maintenance season, reducing the production of the HSFO which comes as a byproduct when refining the other, cleaner fuels. VLSFO cracks are relatively unchanged this morning.

	Rott GOFO	Sing GOFO	R FoGo	S FoGO	Rott Hi5
Apr24	333.08	308.08	-225.75	-149.00	107
May24	321.37	304.81	-221.75	-152.50	100
Jun24	317.09	301.85	-222.75	-155.50	94
Jul24	316.08	300.76	-225.25	-159.50	91
Aug24	320.62	302.16	-229.75	-165.00	91
Sep24	328.88	305.72	-235.50	-169.75	93
Q2-24	324.00	305.45	-223.50	-153.00	101
Q3-24	322.00	303.30	-230.25	-165.25	92
Q4-24	328.75	309.76	-238.00	-174.00	91
Q1-25	318.75	306.20	-234.50	-178.50	84
CAL25	314.75	302.66	-232.50	-182.25	82

EMISSIONS | OIL | FERROUS | FREIGHT | AGRI | METALS | ENERGY | PHYSICAL FREIGHT |

S Fuel Oil Daily Morning Report

London +44 20 7090 1134 - info@freightinvestor.com | Singapore +65 6535 5189 - info@freightinvestor.asia | Shanghai +86 21 63012568

06 March 2024

TIME SPREADS FUEL

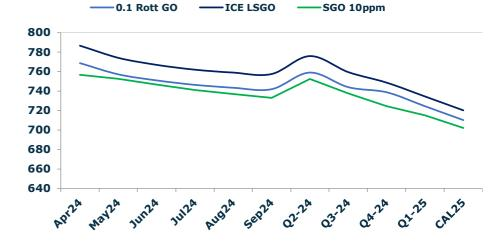
	Barges 3.5	S 380	Rott 0.5%	Sing 0.5%
Apr24/May24	0.75	0.75	8.50	7.50
May24/Jun24	3.00	3.00	8.25	9.00
Jun24/Jul24	4.00	4.50	7.50	9.50
Jul24/Aug24	7.50	5.50	7.50	9.50
Aug24/Sep24	9.75	7.50	7.25	8.75
Q2-24/Q3-24	14.50	12.75	23.25	27.25
Q3-24/Q4-24	17.50	19.50	18.50	21.75
Q4-24/Q1-25	4.25	5.75	10.75	13.75
CAL25/CAL26	17.00	16.00	12.3	16.50

GASOIL CURVES

	Rott 0.1	SGO 10ppm	ICE GO
Apr24	768.7	756.7	786.7
May24	757.2	752.7	774.2
Jun24	750.9	746.7	766.9
Jul24	746.4	741.1	761.9
Aug24	743.5	737.0	759.0
Sep24	742.0	733.1	757.5
Q2-24	759.0	752.5	776.0
Q3-24	744.0	737.6	759.5
Q4-24	738.8	724.5	748.8
Q1-25	724.5	715.2	734.5
CAL25	710.3	702.2	720.3

EW SPREAD

	EW380	EW0.5%
Apr24	-5.00	46.70
May24	-5.00	47.70
Jun24	-5.00	46.95
Jul24	-5.50	44.95
Aug24	-3.50	42.95
Sep24	-1.25	41.45
Q2-24	-5.00	47.00
Q3-24	-3.25	43.00
Q4-24	-5.25	39.75
Q1-25	-6.75	36.75
CAL25	-3.00	32.25



Contact US:

Luke Longhurst Email: lukel@freightinvestor.com Mobile: (+44) 7966 968761

Jessie Deng Email: jessied@freightinvestor.com

Mobile: (+86) 13524516743

Ricky Forman

Email: rickyf@freightinvestor.com Mobile: (+44) 7868 708719

Jarryd Smith Email: jarryds@freightinvestor.com

Mobile: (+65) 8798 4987

Sam Twyford Email: samt@freightinvestor.com Mobile: (+44) 7729 118643

Archie Smith Email: archies@freightinvestor.com

Mobile: (+44) 7355 020663

The information provided in this communication is not intended for retail clients. It is general in nature only and does not constitute advice or an offer to sell, or the solicitation of an offer to purchase any swap or other financial instruments, nor constitute any recommendation on our part. The information has been prepared without considering your investment objectives, financial situation, or knowledge and experience. This material is not a research report and is not intended as such. FIS is not responsible for any trading decisions taken based on this communication. Trading swaps and over-the-counter derivatives, exchange-traded derivatives, and options involve substantial risk and are not suitable for all investors. You are advised to perform an independent investigation to determine whether a transaction is suitable for you. No part of this material may be copied or duplicated in any form by any means or redistributed without our prior written consent. Freight Investor Services Ltd (FIS) is authorised and regulated by the Financial Conduct Authority (FRN: 211452) and is a member of the National Futures Association ("NFA"). Freight Investor Services PTE Ltd ('FIS PTE') is a private limited company, incorporated and registered in Singapore with company number 200603922G, and has subsidiary offices in India and Shanghai. Freight Investor Solutions DMCC ('FIS DMCC') is a private limited company, incorporated and registered in Dubai with company number DMCC1225. Further information about FIS including the location of its offices can be found on our website at freightinvestorservices.com