Fuel Oil Daily Morning Report

London +44 20 7090 1134 - info@freightinvestor.com | Singapore +65 6535 5189 - info@freightinvestor.asia | Shanghai +86 21 63012568

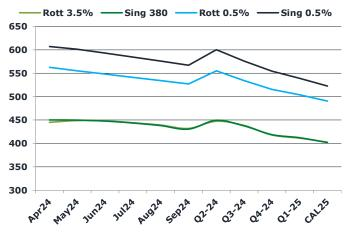
12 March 2024

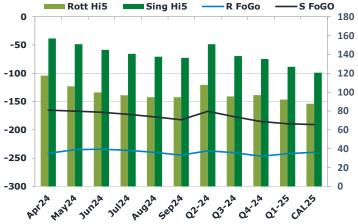
Brent

Oil and Energy Market News

Brent has risen modestly in the first part of Tuesday trade. The benchmark was last at \$82.50/bbl, up 0.35%, building on a small gain from Monday's session. Brent sits comfortably above Monday's lows near \$81/bbl. Equally we are still some distance away from early March highs of \$84.34/bbl.Earlier headlines crossed from Houthis stating they had attacked a US vessel in the Red Sea. The US stated that no damage has been reported and that the missiles did not strike the vessel. This follows joint US/UK strikes against Houthi controlled areas in Yemen.Like markets elsewhere, oil traders are awaiting the print of the US CPI later. Also out will be the OPEC+ monthly report, along with industry figures on US crude stockpiles.OPEC+ crude oil production rose to 34.62mbpd in February, up from 34.54mbpd in January and 0.30mbpd above the pledged output target according to Argus estimates.

82.67	Barges 3.5 %	Sing 380cst	Rott 0.5%	Sing 0.5%	Sing Hi5
Apr24	445.25	450.25	562.75	607.20	157
May24	449.00	450.00	555.25	600.95	151
Jun24	448.25	448.00	548.00	592.95	145
Jul24	444.25	443.75	541.00	584.45	141
Aug24	439.25	438.25	534.00	575.95	138
Sep24	432.25	430.75	527.00	567.20	136
Q2-24	447.50	449.50	555.25	600.25	151
Q3-24	438.50	437.50	534.00	575.75	138
Q4-24	418.25	419.00	515.25	554.25	135
Q1-25	411.50	412.25	503.75	539.25	127
CAL25	402.75	402.00	490.50	522.75	121





Fuel Oil Market News		Rott GOFO	Sing GOFO	R FoGo	S Fo
BRENT TECHS: (K4) Watching Support At The 50-Day EMA • RES 4: \$88.31 - High Oct 20	Apr24	358.97	321.97	-241.50	-165
 RES 3: \$86.52 - High Oct 27 RES 2: \$85.47 - 76.4% retracement of the Sep 15 - Dec 13 bear 	May24	341.13	317.60	-235.00	-166
cycle	Jun24	333.99	313.71	-234.25	-168
• RES 1: \$84.34 - High Mar 1 • PRICE: \$82.58 @ 07:02 GMT Mar 12	Jul24	332.85	313.12	-236.00	-172
• SUP 1: \$80.94/76.41 - 50-day EMA / Low Feb 5 and key S/T support	Aug24	334.59	314.67	-239.75	-177
• SUP 2: \$74.84 - Low Jan 03 • SUP 3: \$73.22 - Low Dec 13 and the bear trigger	Sep24	339.36	318.37	-244.50	-182
SUP 4: \$70.80 - Low Jun 23 '23The latest pullback in Brent futures s considered corrective. A bullish structure remains intact and attention is on the \$83.65 key resistance, the Jan 29 high. It has ecently been pierced. A clear break of this hurdle would signal a esumption of the bull cycle that has been in place since Dec 13. This would open \$85.47, a Fibonacci retracement point. On the	Q2-24	344.75	317.85	-237.00	-167
	Q3-24	335.75	314.95	-240.25	-176
	Q4-24	343.50	320.41	-246.50	-185
downside, initial pivot support to watch lies at \$80.94, the 50-day	Q1-25	334.50	315.99	-242.25	-189
EMA.	CAL25	327.25	311.34	-239.50	-190

EMISSIONS | OIL | FERROUS | FREIGHT | AGRI | METALS | ENERGY | PHYSICAL FREIGHT |

Fuel Oil Daily Morning Report

London +44 20 7090 1134 - info@freightinvestor.com | Singapore +65 6535 5189 - info@freightinvestor.asia | Shanghai +86 21 63012568

12 March 2024

TIME SPREADS FUEL

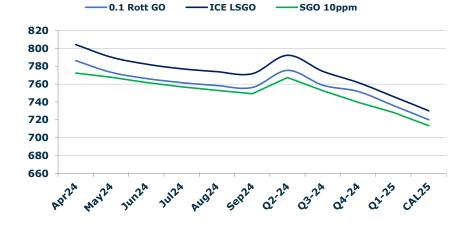
	Barges 3.5	S 380	Rott 0.5%	Sing 0.5%
Apr24/May24	-3.75	0.25	7.50	6.25
May24/Jun24	0.75	2.00	7.25	8.00
Jun24/Jul24	4.00	4.25	7.00	8.50
Jul24/Aug24	5.00	5.50	7.00	8.50
Aug24/Sep24	7.00	7.50	7.00	8.75
Q2-24/Q3-24	9.00	12.00	21.25	24.50
Q3-24/Q4-24	20.25	18.50	18.75	21.50
Q4-24/Q1-25	6.75	6.75	11.50	15.00
CAL25/CAL26	18.00	16.50	19.8	19.50
EW SPREAD				

GASOIL CURVES

	Rott 0.1	SGO 10ppm	ICE GO
Apr24	786.2	772.2	804.2
May24	773.1	767.6	790.1
Jun24	766.2	761.7	782.2
Jul24	761.6	756.9	777.1
Aug24	758.3	752.9	773.8
Sep24	756.1	749.1	771.6
Q2-24	775.3	767.4	792.3
Q3-24	758.8	752.5	774.3
Q4-24	751.8	739.4	761.8
Q1-25	736.0	728.2	746.0
CAL25	720.0	713.3	730.0

EW SPREAD

	EW380	EW0.5%
Apr24	5.00	44.45
May24	1.00	45.70
Jun24	-0.25	44.95
Jul24	-0.50	43.45
Aug24	-1.00	41.95
Sep24	-1.50	40.20
Q2-24	2.00	45.00
Q3-24	-1.00	41.75
Q4-24	0.75	39.00
Q1-25	0.75	35.50
CAL25	-1.50	32.25



Contact US:

Luke Longhurst Email: lukel@freightinvestor.com Mobile: (+44) 7966 968761

Jessie Deng Email: jessied@freightinvestor.com

Mobile: (+86) 13524516743

Ricky Forman

Email: rickyf@freightinvestor.com Mobile: (+44) 7868 708719

Jarryd Smith Email: jarryds@freightinvestor.com

Mobile: (+65) 8798 4987

Sam Twyford Email: samt@freightinvestor.com Mobile: (+44) 7729 118643

Archie Smith Email: archies@freightinvestor.com

Mobile: (+44) 7355 020663

The information provided in this communication is not intended for retail clients. It is general in nature only and does not constitute advice or an offer to sell, or the solicitation of an offer to purchase any swap or other financial instruments, nor constitute any recommendation on our part. The information has been prepared without considering your investment objectives, financial situation, or knowledge and experience. This material is not a research report and is not intended as such. FIS is not responsible for any trading decisions taken based on this communication. Trading swaps and over-the-counter derivatives, exchange-traded derivatives, and options involve substantial risk and are not suitable for all investors. You are advised to perform an independent investigation to determine whether a transaction is suitable for you. No part of this material may be copied or duplicated in any form by any means or redistributed without our prior written consent. Freight Investor Services Ltd (FIS) is authorised and regulated by the Financial Conduct Authority (FRN: 211452) and is a member of the National Futures Association ("NFA"). Freight Investor Services PTE Ltd ('FIS PTE') is a private limited company, incorporated and registered in Singapore with company number 200603922G, and has subsidiary offices in India and Shanghai. Freight Investor Solutions DMCC ('FIS DMCC') is a private limited company, incorporated and registered in Dubai with company number DMCC1225. Further information about FIS including the location of its offices can be found on our website at freightinvestorservices.com