EMISSIONS | OIL | FERROUS | FREIGHT | AGRI | METALS | ENERGY | PHYSICAL FREIGHT |

## FIS

### **Fuel Oil Daily Evening Report**

London +44 20 7090 1134 - info@freightinvestor.com | Singapore +65 6535 5189 - info@freightinvestor.asia | Shanghai +86 21 63012568

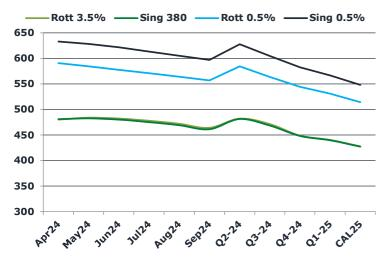
### 19 March 2024

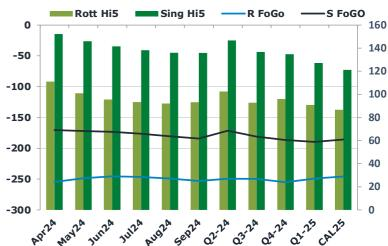
### Oil and Energy Market News

Front month Brent crude futures have traded through the first technical resistance level and is on track for the highest close since Oct 30<sup>th</sup>. Support Upside is still coming from supply the supply side, driven by escalating drone attacks on Russian energy infrastructure. Ongoing geopolitical risks in the Middle East are adding further upside. The May24 future is 0.5% higher on the day, here.

### **Brent**

87.45	Barges 3.5 %	Sing 380cst	Rott 0.5%	Sing 0.5%	Sing Hi5
Apr24	479.75	481.00	590.85	633.10	152
May24	483.50	482.50	584.35	628.35	146
Jun24	482.00	480.25	577.60	621.60	141
Jul24	477.50	475.25	570.85	613.35	138
Aug24	471.75	469.25	563.85	605.10	136
Sep24	463.75	461.25	556.85	596.85	136
Q2-24	481.75	481.25	584.25	627.75	147
Q3-24	471.00	468.50	563.75	605.00	137
Q4-24	448.50	448.25	544.50	582.75	135
Q1-25	440.00	439.75	530.75	566.75	127
CAL25	427.50	427.00	514.25	548.00	121





### Fuel Oil Market News

HSFO EW is cooling off, trading last at \$1.25/mt in the front month – down over three dollars on the day.

Front VLSFO cracks are weaker by about 40 cents each as we approack UK market close, printing \$6.35/bbl and \$13.05/bbl in the Euro and Sing, respectively.

	Rott GOFO	Sing GOFO	R FoGo	S FoGO	Rott Hi5
Apr24	365.51	322.51	-254.50	-170.50	111
May24	349.38	317.73	-248.50	-172.00	101
Jun24	340.98	314.69	-245.50	-173.25	96
Jul24	339.88	314.70	-246.50	-176.50	93
Aug24	341.43	316.23	-249.25	-180.50	92
Sep24	346.16	319.76	-253.00	-184.25	93
Q2-24	352.00	317.76	-249.50	-171.25	103
Q3-24	342.50	317.48	-249.75	-181.00	93
Q4-24	351.00	320.96	-255.00	-186.50	96
Q1-25	339.75	316.43	-249.00	-189.50	91
CAL25	332.50	306.83	-245.75	-185.75	87

EMISSIONS | OIL | FERROUS | FREIGHT | AGRI | METALS | ENERGY | PHYSICAL FREIGHT |

# FIS Fuel Oil Daily Evening Report

London +44 20 7090 1134 - info@freightinvestor.com | Singapore +65 6535 5189 - info@freightinvestor.asia | Shanghai +86 21 63012568

### 19 March 2024

### **TIME SPREADS FUEL**

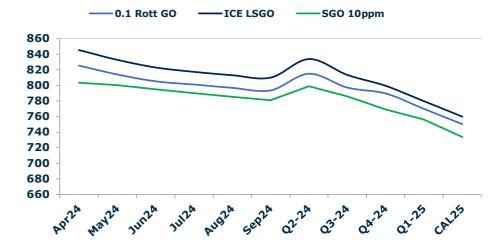
	Barges 3.5	S 380	Rott 0.5%	Sing 0.5%
Apr24/May24	-3.75	-1.50	6.50	4.75
May24/Jun24	1.50	2.25	6.75	6.75
Jun24/Jul24	4.50	5.00	6.75	8.25
Jul24/Aug24	5.75	6.00	7.00	8.25
Aug24/Sep24	8.00	8.00	7.00	8.25
				-
Q2-24/Q3-24	10.75	12.75	20.50	22.75
Q3-24/Q4-24	22.50	20.25	19.25	22.25
Q4-24/Q1-25	8.50	8.50	13.75	16.00
CAL25/CAL26	20.00	18.00	17.8	15.00

#### **GASOIL CURVES**

	Rott 0.1	SGO 10ppm	ICE GO
Apr24	825.3	803.5	845.3
May24	813.9	800.2	832.9
Jun24	805.0	794.9	823.0
Jul24	800.9	789.9	817.4
Aug24	796.7	785.5	813.2
Sep24	793.4	781.0	809.9
Q2-24	814.8	799.0	833.8
Q3-24	797.0	786.0	813.5
Q4-24	789.5	769.2	799.5
Q1-25	769.8	756.2	779.8
CAL25	750.0	733.8	760.0

#### **EW SPREAD**

	EW380	EW0.5%
Apr24	1.25	42.25
May24	-1.00	44.00
Jun24	-1.75	44.00
Jul24	-2.25	42.50
Aug24	-2.50	41.25
Sep24	-2.50	40.00
Q2-24	-0.50	43.50
Q3-24	-2.50	41.25
Q4-24	-0.25	38.25
Q1-25	-0.25	36.00
CAL25	1.25	33.75



### Contact US:

**Luke Longhurst** 

Email: lukel@freightinvestor.com Mobile: (+44) 7966 968761

Jessie Deng

Email: jessied@freightinvestor.com

Mobile: (+86) 13524516743

**Ricky Forman** 

**Email:** rickyf@freightinvestor.com **Mobile:** (+44) 7868 708719

Jarryd Smith

Email: jarryds@freightinvestor.com

Mobile: (+65) 8798 4987

Sam Twyford

Email: samt@freightinvestor.com Mobile: (+44) 7729 118643

**Archie Smith** 

Email: archies@freightinvestor.com

Mobile: (+44) 7355 020663

The information provided in this communication is not intended for retail clients. It is general in nature only and does not constitute advice or an offer to sell, or the solicitation of an offer to purchase any swap or other financial instruments, nor constitute any recommendation on our part. The information has been prepared without considering your investment objectives, financial situation, or knowledge and experience. This material is not a research report and is not intended as such. FIS is not responsible for any trading decisions taken based on this communication. Trading swaps and over-the-counter derivatives, exchange-traded derivatives, and options involve substantial risk and are not suitable for all investors. You are advised to perform an independent investigation to determine whether a transaction is suitable for you. No part of this material may be copied or duplicated in any form by any means or redistributed without our prior written consent. Freight Investor Services Ltd (FIS) is authorised and regulated by the Financial Conduct Authority (FRN: 211452) and is a member of the National Futures Association ("NFA"). Freight Investor Services PTE Ltd ('FIS PTE') is a private limited company, incorporated and registered in Singapore with company number 200603922G, and has subsidiary offices in India and Shanghai. Freight Investor Solutions DMCC ('FIS DMCC') is a private limited company, incorporated and registered in Dubai with company number DMCC1225. Further information about FIS including the location of its offices can be found on our website at freightinvestorservices.com