EMISSIONS | OIL | FERROUS | FREIGHT | AGRI | METALS | ENERGY | PHYSICAL FREIGHT |

FIS

Fuel Oil Daily Evening Report

London +44 20 7090 1134 - info@freightinvestor.com | Singapore +65 6535 5189 - info@freightinvestor.asia | Shanghai +86 21 63012568

20 March 2024

Oil and Energy Market News

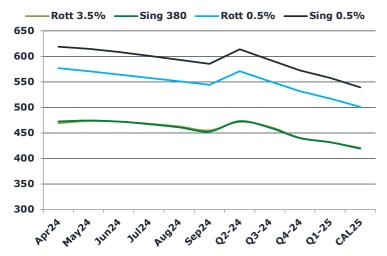
Crude futures have extended a pull back today, with the front Brent contract down about 1.7% on the day here. Downward pressure on prices came from strength in the US dollar ahead of the US Fed rate decision later today and a crude draw in line with market expectations, according to the latest EIA weekly petroleum data.

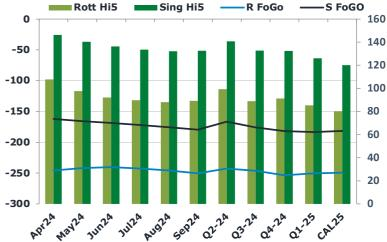
US DoE Oil Inventories (W/W) Mar-15:

- Crude -1.952M (est -150K; prev -1.536M)
- Distillate: +624K (est -500K; prev +888K)
- Cushing: -18K (prev -220K)
- Gasoline: -3.310M (est -2.800M; prev -5.662M)
- Refinery Utilisation: +1.0% (est +0.8%; prev +1.9%)

Brent

85.80	Barges 3.5 %	Sing 380cst	Rott 0.5%	Sing 0.5%	Sing Hi5
Apr24	469.40	472.65	577.05	618.95	146
May24	473.40	474.40	571.05	614.70	140
Jun24	472.40	472.40	564.55	608.70	136
Jul24	468.15	467.40	557.80	600.95	134
Aug24	462.90	461.15	551.05	593.20	132
Sep24	455.15	452.90	544.30	585.45	133
Q2-24	471.75	473.25	571.00	614.00	141
Q3-24	462.00	460.50	551.00	593.25	133
Q4-24	440.50	440.00	531.75	572.50	133
Q1-25	432.00	431.75	517.25	557.75	126
CAL25	420.75	419.25	501.00	539.25	120





Fuel Oil Market News The VLSFO market complex slid quite aggressively

today, with front cracks and spreads off alongside crude. Apr24 Sing 0.5% crack is 75 cents weaker on the day, as we approach European market close, printing at \$12.30/bbl. The prompt spreads are weaker by up to 75 cents.

	Rott GOFO	Sing GOFO	R FoGo	S FoGO	Rott Hi5
Apr24	353.48	308.23	-245.75	-162.00	108
May24	339.49	306.03	-241.75	-165.75	98
Jun24	332.42	304.68	-240.25	-168.50	92
Jul24	332.13	305.58	-242.50	-172.00	90
Aug24	334.02	307.74	-245.75	-175.75	88
Sep24	339.28	311.96	-250.25	-179.50	89
Q2-24	341.75	307.14	-242.50	-166.50	99
Q3-24	335.25	308.71	-246.25	-176.00	89
Q4-24	344.75	314.31	-253.50	-181.75	91
Q1-25	335.50	309.53	-250.25	-183.50	85
CAL25	329.75	301.54	-249.50	-181.50	80

EMISSIONS | OIL | FERROUS | FREIGHT | AGRI | METALS | ENERGY | PHYSICAL FREIGHT |

FIS Fuel Oil Daily Evening Report

London +44 20 7090 1134 - info@freightinvestor.com | Singapore +65 6535 5189 - info@freightinvestor.asia | Shanghai +86 21 63012568

20 March 2024

TIME SPREADS FUEL

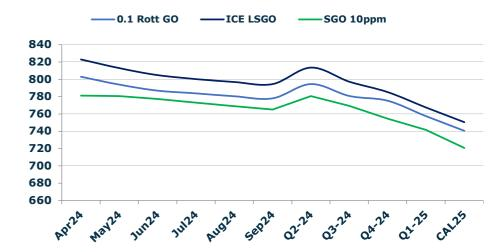
	Barges 3.5	S 380	Rott 0.5%	Sing 0.5%
Apr24/May24	-4.00	-1.75	6.00	4.25
May24/Jun24	1.00	2.00	6.50	6.00
Jun24/Jul24	4.25	5.00	6.75	7.75
Jul24/Aug24	5.25	6.25	6.75	7.75
Aug24/Sep24	7.75	8.25	6.75	7.75
Q2-24/Q3-24	9.75	12.75	20.00	20.75
Q3-24/Q4-24	21.50	20.50	19.25	20.75
Q4-24/Q1-25	8.50	8.25	14.50	14.75
CAL25/CAL26	20.00	18.00	13.3	23.00

GASOIL CURVES

	Rott 0.1	SGO 10ppm	ICE GO
Apr24	802.9	780.9	822.9
May24	793.9	780.4	812.9
Jun24	786.8	777.1	804.8
Jul24	783.8	773.0	800.3
Aug24	780.4	768.9	796.9
Sep24	777.9	764.9	794.4
Q2-24	794.5	780.4	813.5
Q3-24	780.8	769.2	797.3
Q4-24	775.3	754.3	785.3
Q1-25	757.5	741.3	767.5
CAL25	740.5	720.8	750.5

EW SPREAD

	EW380	EW0.5%
Apr24	3.25	41.90
May24	1.00	43.65
Jun24	0.00	44.15
Jul24	-0.75	43.15
Aug24	-1.75	42.15
Sep24	-2.25	41.15
Q2-24	1.50	43.00
Q3-24	-1.50	42.25
Q4-24	-0.50	40.75
Q1-25	-0.25	40.50
CAL25	0.00	38.25



Contact US:

Luke Longhurst

Email: lukel@freightinvestor.com Mobile: (+44) 7966 968761

Jessie Deng

Email: jessied@freightinvestor.com

Mobile: (+86) 13524516743

Ricky Forman

Email: rickyf@freightinvestor.com **Mobile:** (+44) 7868 708719

Jarryd Smith

Email: jarryds@freightinvestor.com

Mobile: (+65) 8798 4987

Sam Twyford

Email: samt@freightinvestor.com Mobile: (+44) 7729 118643

Archie Smith

Email: archies@freightinvestor.com

Email: archies@freightinvestor.com

Mobile: (+44) 7355 020663

The information provided in this communication is not intended for retail clients. It is general in nature only and does not constitute advice or an offer to sell, or the solicitation of an offer to purchase any swap or other financial instruments, nor constitute any recommendation on our part. The information has been prepared without considering your investment objectives, financial situation, or knowledge and experience. This material is not a research report and is not intended as such. FIS is not responsible for any trading decisions taken based on this communication. Trading swaps and over-the-counter derivatives, exchange-traded derivatives, and options involve substantial risk and are not suitable for all investors. You are advised to perform an independent investigation to determine whether a transaction is suitable for you. No part of this material may be copied or duplicated in any form by any means or redistributed without our prior written consent. Freight Investor Services Ltd (FIS) is authorised and regulated by the Financial Conduct Authority (FRN: 211452) and is a member of the National Futures Association ("NFA"). Freight Investor Services PTE Ltd ('FIS PTE') is a private limited company, incorporated and registered in Singapore with company number 200603922G, and has subsidiary offices in India and Shanghai. Freight Investor Solutions DMCC ('FIS DMCC') is a private limited company, incorporated and registered in Dubai with company number DMCC1225. Further information about FIS including the location of its offices can be found on our website at freightinvestorservices.com