EMISSIONS | OIL | FERROUS | FREIGHT | AGRI | METALS | ENERGY | PHYSICAL FREIGHT |

FIS

Fuel Oil Daily Evening Report

London +44 20 7090 1134 - info@freightinvestor.com | Singapore +65 6535 5189 - info@freightinvestor.asia | Shanghai +86 21 63012568

04 April 2024

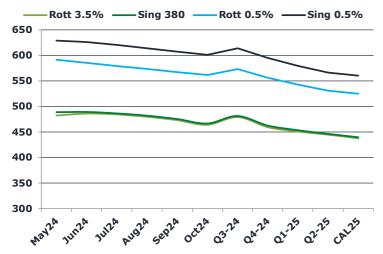
Oil and Energy Market News

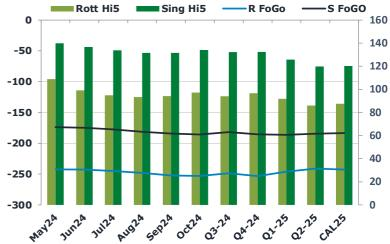
Jun24 Front month crude futures are holding at the highest levels since October after OPEC's decision, as expected, to maintain production cuts until at least the end of June. The contract settled last night at \$89.35/bbl and after some choppy morning movements, is trading flat on the day.

Further support has been provided by a weaker US dollar and following Fed Chair Powell saying rates will be cut this year, although waiting for clearer signs of lower inflation.

Brent

89.13	Barges 3.5 %	Sing 380cst	Rott 0.5%	Sing 0.5%	Sing Hi5
May24	482.40	488.90	591.30	628.75	140
Jun24	486.15	489.15	585.30	625.75	137
Jul24	484.40	486.40	579.30	620.25	134
Aug24	479.90	481.90	573.30	613.50	132
Sep24	473.15	475.40	567.30	607.00	132
Oct24	464.15	466.65	561.30	600.75	134
Q3-24	479.25	481.25	573.25	613.50	132
Q4-24	459.50	462.50	556.25	595.00	133
Q1-25	451.00	453.50	542.75	579.25	126
Q2-25	444.75	446.25	530.75	566.00	120
CAL25	437.50	439.75	525.00	560.00	120





Front VLSFO cracks recovered to just over flat on the

day after a plummet during this morning's Singapore closing window. Into European close, May24 Sing crack is trading at \$10.80/bbl – 6 cents higher on the day. The Euro equivalent is flat at \$4.80/bbl. We are hearing that cracks have recovered due to a feature physical buyer in the close.

Front HSFO EW lost some of this week's gains today, off a dollar at \$6.50/mt.

	Rott GOFO	Sing GOFO	R FoGo	S FoGO	Rott Hi5
May24	351.16	313.66	-242.25	-173.75	109
Jun24	341.73	311.32	-242.50	-174.75	99
Jul24	339.61	311.09	-244.75	-177.25	95
Aug24	341.44	312.76	-248.00	-181.25	93
Sep24	346.47	315.76	-252.25	-184.25	94
Oct24	350.15	319.97	-253.00	-185.75	97
Q3-24	342.50	314.04	-248.50	-181.75	94
Q4-24	350.00	317.89	-253.25	-185.50	97
Q1-25	337.75	311.99	-246.00	-186.25	92
Q2-25	327.00	304.34	-241.00	-184.50	86
CAL25	330.00	303.39	-242.50	-183.25	88

EMISSIONS | OIL | FERROUS | FREIGHT | AGRI | METALS | ENERGY | PHYSICAL FREIGHT |

FIS Fuel Oil Daily Evening Report

London +44 20 7090 1134 - info@freightinvestor.com | Singapore +65 6535 5189 - info@freightinvestor.asia | Shanghai +86 21 63012568

04 April 2024

TIME SPREADS FUEL

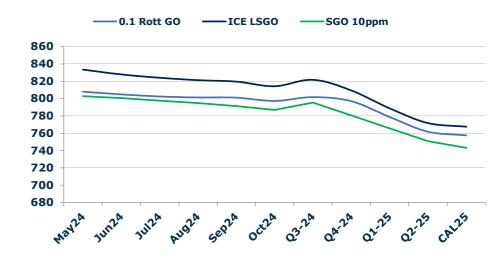
	Barges 3.5	S 380	Rott 0.5%	Sing 0.5%
May24/Jun24	-3.75	-0.25	6.00	3.00
Jun24/Jul24	1.75	2.75	6.00	5.50
Jul24/Aug24	4.50	4.50	6.00	6.75
Aug24/Sep24	6.75	6.50	6.00	6.50
Sep24/Oct24	9.00	8.75	6.00	6.25
				-
Q3-24/Q4-24	19.75	18.75	17.00	18.50
Q4-24/Q1-25	8.50	9.00	13.50	15.75
Q1-25/Q2-25	6.25	7.25	12.00	13.25
CAL25/CAL26	22.50	21.50	23.0	25.75

GASOIL CURVES

	Rott 0.1	SGO 10ppm	ICE GO
May24	808.1	802.6	833.6
Jun24	804.9	800.5	827.9
Jul24	802.5	797.5	824.0
Aug24	801.3	794.7	821.3
Sep24	801.1	791.2	819.6
Oct24	797.3	786.6	814.3
Q3-24	801.8	795.3	821.8
Q4-24	797.0	780.4	809.5
Q1-25	778.8	765.5	788.8
Q2-25	761.8	750.6	771.8
CAL25	757.5	743.1	767.5

EW SPREAD

_		
	EW380	EW0.5%
May24	6.50	37.45
Jun24	3.00	40.45
Jul24	2.00	40.95
Aug24	2.00	40.20
Sep24	2.25	39.70
Oct24	2.50	39.45
Q3-24	2.00	40.25
Q4-24	3.00	38.75
Q1-25	2.50	36.50
Q2-25	1.50	35.25
CAL25	1.50	35.00



Contact US:

Luke Longhurst

Email: lukel@freightinvestor.com Mobile: (+44) 7966 968761

Jessie Deng

Email: jessied@freightinvestor.com

Mobile: (+86) 13524516743

Ricky Forman

Email: rickyf@freightinvestor.com **Mobile:** (+44) 7868 708719

Jarryd Smith

Email: jarryds@freightinvestor.com

Mobile: (+65) 8798 4987

Sam Twyford

Email: samt@freightinvestor.com Mobile: (+44) 7729 118643

Archie Smith

Email: archies@freightinvestor.com

Mobile: (+44) 7355 020663

The information provided in this communication is not intended for retail clients. It is general in nature only and does not constitute advice or an offer to sell, or the solicitation of an offer to purchase any swap or other financial instruments, nor constitute any recommendation on our part. The information has been prepared without considering your investment objectives, financial situation, or knowledge and experience. This material is not a research report and is not intended as such. FIS is not responsible for any trading decisions taken based on this communication. Trading swaps and over-the-counter derivatives, exchange-traded derivatives, and options involve substantial risk and are not suitable for all investors. You are advised to perform an independent investigation to determine whether a transaction is suitable for you. No part of this material may be copied or duplicated in any form by any means or redistributed without our prior written consent. Freight Investor Services Ltd (FIS) is authorised and regulated by the Financial Conduct Authority (FRN: 211452) and is a member of the National Futures Association ("NFA"). Freight Investor Services PTE Ltd ('FIS PTE') is a private limited company, incorporated and registered in Singapore with company number 200603922G, and has subsidiary offices in India and Shanghai. Freight Investor Solutions DMCC ('FIS DMCC') is a private limited company, incorporated and registered in Dubai with company number DMCC1225. Further information about FIS including the location of its offices can be found on our website at freightinvestorservices.com