EMISSIONS | OIL | FERROUS | FREIGHT | AGRI | METALS | ENERGY | PHYSICAL FREIGHT |

FIS Fuel Oil Daily Evening Report

London +44 20 7090 1134 - info@freightinvestor.com | Singapore +65 6535 5189 - info@freightinvestor.asia | Shanghai +86 21 63012568

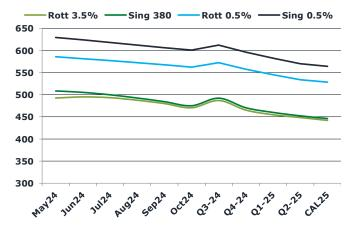
26 April 2024

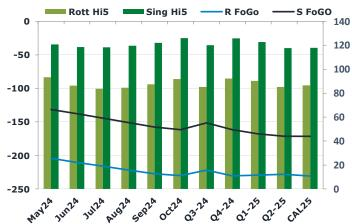
Oil and Energy Market News

Crude was rangebound today, with front month Brent futures trading across a dollar range with an intraday low of \$88.78/bbl. The benchmark rose late on Thursday's session on a weaker US dollar. The market is currently tracking a 2.5% weekly net increase despite weaker than expected US GDP numbers.

Brent

89.54	Barges 3.5 %	Sing 380cst	Rott 0.5%	Sing 0.5%	Sing Hi5
May24	492.60	508.60	585.95	629.45	121
Jun24	495.10	505.35	581.45	623.95	119
Jul24	493.35	499.85	576.95	618.20	118
Aug24	487.60	492.60	572.20	612.20	120
Sep24	480.10	484.35	567.45	606.45	122
Oct24	470.60	475.10	562.45	601.20	126
Q3-24	487.00	492.25	572.25	612.25	120
Q4-24	465.25	470.50	557.50	596.25	126
Q1-25	454.75	460.00	545.00	582.75	123
Q2-25	448.50	452.25	533.75	570.00	118
CAL25	442.00	446.25	528.50	564.25	118





Fuel Oil Market News
Marking front fuel cracks as follows, as we approach
European market close:

Sing 0.5% crack: \$10.90/bbl (+26c on the day)

Rott 0.5% crack: \$4.00/bbl (+10c) Rott 3.5% crack: -\$10.70/bbl (-40c) Sing 380cst crack: -\$8.20/bbl (-70c)

Sing 380cst spreads softened today vs Sing 0.5% spreads getting slightly stronger.

	Rott GOFO	Sing GOFO	R F0G0	SFOGO	Rott Hi5
May24	297.54	252.29	-204.25	-131.50	93
Jun24	296.94	256.28	-210.50	-137.75	86
Jul24	299.64	262.60	-216.00	-144.25	84
Aug24	306.30	270.60	-221.75	-151.00	85
Sep24	314.92	279.59	-227.50	-157.50	87
Oct24	322.14	287.57	-230.25	-161.50	92
Q3-24	307.00	271.38	-221.75	-151.50	85
Q4-24	322.75	287.54	-230.50	-161.75	92
Q1-25	319.75	290.59	-229.50	-167.75	90
Q2-25	313.25	289.03	-228.00	-171.25	85
CAL25	317.25	289.44	-230.75	-171.50	87

EMISSIONS | OIL | FERROUS | FREIGHT | AGRI | METALS | ENERGY | PHYSICAL FREIGHT |

FIS Fuel Oil Daily Evening Report

London +44 20 7090 1134 - info@freightinvestor.com | Singapore +65 6535 5189 - info@freightinvestor.asia | Shanghai +86 21 63012568

26 April 2024

TIME SPREADS FUEL

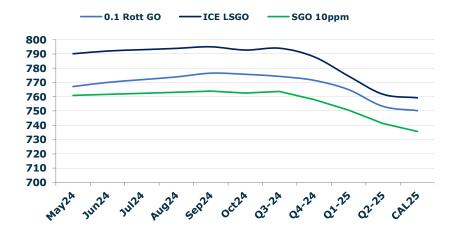
	Barges 3.5	S 380	Rott 0.5%	Sing 0.5%
May24/Jun24	-2.50	3.25	4.50	5.50
Jun24/Jul24	1.75	5.50	4.50	5.75
Jul24/Aug24	5.75	7.25	4.75	6.00
Aug24/Sep24	7.50	8.25	4.75	5.75
Sep24/Oct24	9.50	9.25	5.00	5.25
Q3-24/Q4-24	21.75	21.75	14.75	16.00
Q4-24/Q1-25	10.50	10.50	12.50	13.50
Q1-25/Q2-25	6.25	7.75	11.25	12.75
CAL25/CAL26	23.00	23.50	24.5	26.50
EW SDDEVD				·

GASOIL CURVES

	Rott 0.1	SGO 10ppm	ICE GO
May24	767.1	760.9	790.1
Jun24	770.0	761.6	792.0
Jul24	772.0	762.5	793.0
Aug24	773.9	763.2	793.9
Sep24	776.5	763.9	795.0
Oct24	775.7	762.7	792.7
Q3-24	774.3	763.6	794.0
Q4-24	771.5	758.0	788.0
Q1-25	765.0	750.6	774.5
Q2-25	753.3	741.3	761.8
CAL25	750.3	735.7	759.3

EW SPREAD

	EW380	EW0.5%
May24	16.00	43.50
Jun24	10.25	42.50
Jul24	6.50	41.25
Aug24	5.00	40.00
Sep24	4.25	39.00
Oct24	4.50	38.75
Q3-24	5.25	40.00
Q4-24	5.25	38.75
Q1-25	5.25	37.75
Q2-25	3.75	36.25
CAL25	4.00	35.75



Contact US:

Luke Longhurst

Email: lukel@freightinvestor.com Mobile: (+44) 7966 968761

Jessie Deng

Email: jessied@freightinvestor.com

Mobile: (+86) 13524516743

Ricky Forman

Email: rickyf@freightinvestor.com Mobile: (+44) 7868 708719

Jarryd Smith

Email: jarryds@freightinvestor.com

Mobile: (+65) 8798 4987

Sam Twyford

Email: samt@freightinvestor.com Mobile: (+44) 7729 118643

Archie Smith

Email: archies@freightinvestor.com

Mobile: (+44) 7355 020663

The information provided in this communication is not intended for retail clients. It is general in nature only and does not constitute advice or an offer to sell, or the solicitation of an offer to purchase any swap or other financial instruments, nor constitute any recommendation on our part. The information has been prepared without considering your investment objectives, financial situation, or knowledge and experience. This material is not a research report and is not intended as such. FIS is not responsible for any trading decisions taken based on this communication. Trading swaps and over-the-counter derivatives, exchange-traded derivatives, and options involve substantial risk and are not suitable for all investors. You are advised to perform an independent investigation to determine whether a transaction is suitable for you. No part of this material may be copied or duplicated in any form by any means or redistributed without our prior written consent. Freight Investor Services Ltd (FIS) is authorised and regulated by the Financial Conduct Authority (FRN: 211452) and is a member of the National Futures Association ("NFA"). Freight Investor Services PTE Ltd ("FIS PTE") is a private limited company, incorporated and registered in Singapore with company number 200603922G, and has subsidiary offices in India and Shanghai.

Freight Investor Solutions DMCC ("FIS DMCC") is a private limited company, incorporated and registered in Dubai with company number DMCC1225. Further information about FIS including the location of its offices can be found on our website at freightinvestorservices.com