EMISSIONS | OIL | FERROUS | FREIGHT | AGRI | METALS | ENERGY | PHYSICAL FREIGHT |

FIS

Fuel Oil Daily Evening Report

London +44 20 7090 1134 - info@freightinvestor.com | Singapore +65 6535 5189 - info@freightinvestor.asia | Shanghai +86 21 63012568

01 May 2024

Oil and Energy Market News

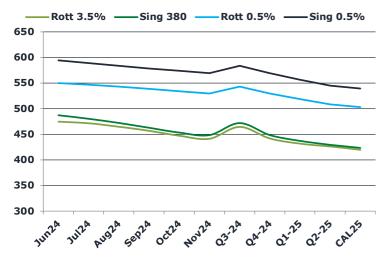
Crude markets plummeted today, with front month Jul24 Brent crude futures off over 3% on the day here after a larger than expected build in US crude stocks in the latest EIA data. The market had already been under pressure ahead of the Fed decision later today as stronger US inflation indicators are bearish for markets.

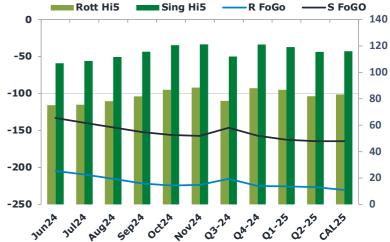
US DoE Oil Inventories (W/W) 26-Apr:

- Crude: +7265K (est -2500K; prev -6368K)
- Distillate: -732K (est +1000K; prev +1614K)
- Cushing: +1089K (prev -659K)
- Gasoline: +344K (est -1020K; prev -634K)
- Refinery Utilisation: -1.00% (est +0.50%; prev +0.40%)

Brent

83.68	Barges 3.5 %	Sing 380cst	Rott 0.5%	Sing 0.5%	Sing Hi5
Jun24	474.80	487.30	550.05	594.20	107
Jul24	471.55	480.30	547.05	588.95	109
Aug24	464.80	472.05	543.05	583.70	112
Sep24	456.80	462.80	538.55	578.45	116
Oct24	447.30	453.30	534.05	573.95	121
Nov24	441.30	448.30	529.80	569.45	121
Q3-24	464.50	471.75	543.00	583.75	112
Q4-24	441.75	448.50	529.75	569.50	121
Q1-25	431.75	437.25	518.50	556.50	119
Q2-25	426.25	429.50	508.25	545.00	116
CAL25	419.75	423.50	503.00	539.50	116





Fuel Oil Market News

The HSFO market complex steadied today, with Sing 380cst spreads fairly flat on the day and the Jun24 Rotterdam 3.5% crack just 16 cents stronger than previous settlement, at -\$8.30/bbl, last done.

Front end Sing 0.5% cracks and spreads softened today, driven by sell side interest and thin liquidity on the Chinese holiday.

	Rott GOFO	Sing GOFO	R FoGo	S FoGO	Rott Hi5
Jun24	279.95	239.95	-204.75	-133.00	75
Jul24	285.05	248.14	-209.50	-139.50	76
Aug24	293.52	257.73	-215.25	-146.00	78
Sep24	303.24	267.65	-221.50	-152.00	82
Oct24	311.19	276.56	-224.50	-156.00	87
Nov24	311.95	278.35	-223.50	-157.25	89
Q3-24	293.75	258.35	-215.25	-146.25	79
Q4-24	313.00	277.88	-225.00	-157.00	88
Q1-25	312.25	281.68	-225.50	-162.50	87
Q2-25	308.50	280.11	-226.50	-164.50	82
CAL25	313.75	280.53	-230.50	-164.50	83

EMISSIONS | OIL | FERROUS | FREIGHT | AGRI | METALS | ENERGY | PHYSICAL FREIGHT |

FIS Fuel Oil Daily Evening Report

London +44 20 7090 1134 - info@freightinvestor.com | Singapore +65 6535 5189 - info@freightinvestor.asia | Shanghai +86 21 63012568

01 May 2024

TIME SPREADS FUEL

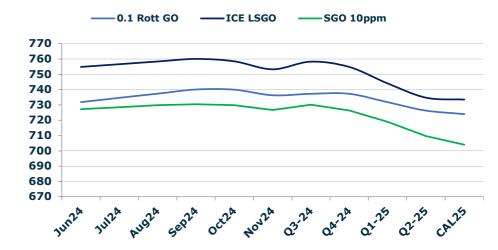
	Barges 3.5	S 380	Rott 0.5%	Sing 0.5%
Jun24/Jul24	3.25	7.00	3.00	5.25
Jul24/Aug24	6.75	8.25	4.00	5.25
Aug24/Sep24	8.00	9.25	4.50	5.25
Sep24/Oct24	9.50	9.50	4.50	4.50
Oct24/Nov24	6.00	5.00	4.25	4.50
				_
Q3-24/Q4-24	22.75	23.25	13.25	14.25
Q4-24/Q1-25	10.00	11.25	11.25	13.00
Q1-25/Q2-25	5.50	7.75	10.25	11.50
				-
CAL25/CAL26	21.75	23.50	20.0	23.50

GASOIL CURVES

	Rott 0.1	SGO 10ppm	ICE GO
Jun24	731.8	727.3	754.8
Jul24	734.6	728.4	756.6
Aug24	737.3	729.8	758.3
Sep24	740.0	730.5	760.0
Oct24	740.0	729.9	758.5
Nov24	736.3	726.7	753.3
Q3-24	737.3	730.1	758.3
Q4-24	737.3	726.4	754.8
Q1-25	731.8	718.9	744.0
Q2-25	726.3	709.6	734.8
CAL25	724.0	704.0	733.5

EW SPREAD

	EW380	EW0.5%
Jun24	12.50	44.15
Jul24	8.75	41.90
Aug24	7.25	40.65
Sep24	6.00	39.90
Oct24	6.00	39.90
Nov24	7.00	39.65
Q3-24	7.25	40.75
Q4-24	6.75	39.75
Q1-25	5.50	38.00
Q2-25	3.25	36.75
CAL25	5.00	36.50



Contact US:

Luke Longhurst

Email: lukel@freightinvestor.com **Mobile:** (+44) 7966 968761

Jessie Deng

Email: jessied@freightinvestor.com

Mobile: (+86) 13524516743

Ricky Forman

Email: rickyf@freightinvestor.com Mobile: (+44) 7868 708719

Jarryd Smith

Email: jarryds@freightinvestor.com

Mobile: (+65) 8798 4987

Sam Twyford

Email: samt@freightinvestor.com Mobile: (+44) 7729 118643

Archie Smith

Email: archies@freightinvestor.com

Mobile: (+44) 7355 020663

The information provided in this communication is not intended for retail clients. It is general in nature only and does not constitute advice or an offer to sell, or the solicitation of an offer to purchase any swap or other financial instruments, nor constitute any recommendation on our part. The information has been prepared without considering your investment objectives, financial situation, or knowledge and experience. This material is not a research report and is not intended as such. FIS is not responsible for any trading decisions taken based on this communication. Trading swaps and over-the-counter derivatives, exchange-traded derivatives, and options involve substantial risk and are not suitable for all investors. You are advised to perform an independent investigation to determine whether a transaction is suitable for you. No part of this material may be copied or duplicated in any form by any means or redistributed without our prior written consent. Freight Investor Services Ltd (FIS) is authorised and regulated by the Financial Conduct Authority (FRN: 211452) and is a member of the National Futures Association ("NFA"). Freight Investor Services PTE Ltd ('FIS PTE') is a private limited company, incorporated and registered in Singapore with company number 200603922G, and has subsidiary offices in India and Shanghai. Freight Investor Solutions DMCC ('FIS DMCC') is a private limited company, incorporated and registered in Dubai with company number DMCC1225. Further information about FIS including the location of its offices can be found on our website at freightinvestorservices.com