| EMISSIONS | <mark>OIL</mark> | FERROUS | FREIGHT | AGRI | METALS | ENERGY | PHYSICAL FREIGHT |

# Fuel Oil Daily Morning Report

London +44 20 7090 1134 - info@freightinvestor.com | Singapore +65 6535 5189 - info@freightinvestor.asia | Shanghai +86 21 63012568

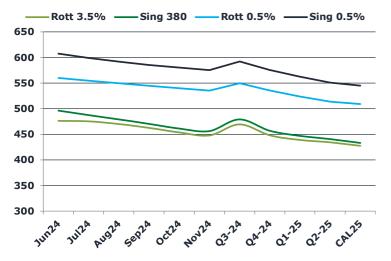
## 10 May 2024

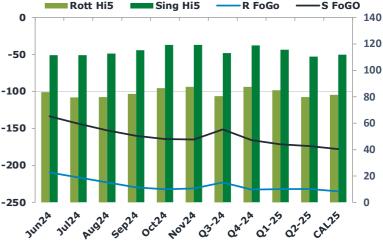
**Brent** 

#### **Oil and Energy Market News**

Front month Brent crude futures have rebounded from a low of \$81.71/bbl earlier in the week and are on track for a net gain on the week with focus still on the geopolitical risks and the Middle East, OPEC+ output policy and global demand.

| 84.33 | Barges 3.5 % | Sing 380cst | Rott 0.5% | Sing 0.5% | Sing Hi5 |
|-------|--------------|-------------|-----------|-----------|----------|
| Jun24 | 476.35       | 496.10      | 559.85    | 607.45    | 111      |
| Jul24 | 475.35       | 487.60      | 554.85    | 598.95    | 111      |
| Aug24 | 470.10       | 479.10      | 549.85    | 591.70    | 113      |
| Sep24 | 462.60       | 470.35      | 544.85    | 585.45    | 115      |
| Oct24 | 453.60       | 461.10      | 540.10    | 580.20    | 119      |
| Nov24 | 447.85       | 456.35      | 535.35    | 575.45    | 119      |
| Q3-24 | 469.25       | 479.00      | 549.75    | 592.00    | 113      |
| Q4-24 | 448.00       | 456.75      | 535.50    | 575.50    | 119      |
| Q1-25 | 439.00       | 447.00      | 524.00    | 562.50    | 116      |
| Q2-25 | 434.25       | 440.50      | 514.00    | 550.75    | 110      |
| CAL25 | 427.50       | 433.25      | 509.00    | 545.00    | 112      |





#### **Fuel Oil Market News**

Sing 0.5% crack has pushed this morning, trading up 26 cents at \$11.92/bbl in the front month, Sing 0.5% spreads are also strengthening this morning, up as much as 50 cents in the prompt contracts.

The Jun24 HSFO EW is up over a dollar on the day, trading last at \$19.75/mt.

|       | Rott GOFO | Sing GOFO | R FoGo  | S FoGO  | Rott Hi5 |
|-------|-----------|-----------|---------|---------|----------|
| Jun24 | 293.08    | 244.83    | -209.50 | -133.50 | 84       |
| Jul24 | 295.83    | 254.82    | -216.25 | -143.50 | 80       |
| Aug24 | 302.76    | 265.18    | -223.00 | -152.50 | 80       |
| Sep24 | 311.86    | 275.05    | -229.50 | -160.00 | 82       |
| Oct24 | 318.74    | 283.33    | -232.25 | -164.25 | 87       |
| Nov24 | 318.44    | 284.05    | -231.00 | -165.00 | 88       |
| Q3-24 | 303.50    | 264.14    | -223.00 | -151.25 | 81       |
| Q4-24 | 320.00    | 284.53    | -232.50 | -165.75 | 88       |
| Q1-25 | 317.00    | 286.83    | -232.00 | -171.25 | 85       |
| Q2-25 | 311.50    | 284.01    | -231.75 | -173.75 | 80       |
| CAL25 | 316.50    | 289.40    | -235.00 | -177.75 | 82       |

EMISSIONS | OIL | FERROUS | FREIGHT | AGRI | METALS | ENERGY | PHYSICAL FREIGHT |

# **FIS** Fuel Oil Daily Morning Report

London +44 20 7090 1134 - info@freightinvestor.com | Singapore +65 6535 5189 - info@freightinvestor.asia | Shanghai +86 21 63012568

## 10 May 2024

### TIME SPREADS FUEL

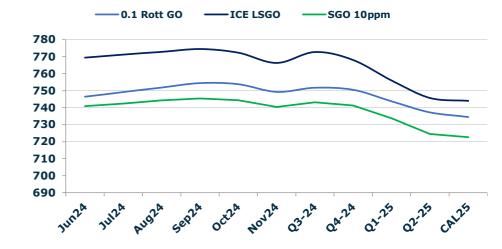
|             | Barges 3.5 | S 380 | Rott 0.5% | Sing 0.5% |
|-------------|------------|-------|-----------|-----------|
| Jun24/Jul24 | 1.00       | 8.50  | 5.00      | 8.50      |
| Jul24/Aug24 | 5.25       | 8.50  | 5.00      | 7.25      |
| Aug24/Sep24 | 7.50       | 8.75  | 5.00      | 6.25      |
| Sep24/Oct24 | 9.00       | 9.25  | 4.75      | 5.25      |
| Oct24/Nov24 | 5.75       | 4.75  | 4.75      | 4.75      |
|             |            |       |           |           |
| Q3-24/Q4-24 | 21.25      | 22.25 | 14.25     | 16.50     |
| Q4-24/Q1-25 | 9.00       | 9.75  | 11.50     | 13.00     |
| Q1-25/Q2-25 | 4.75       | 6.50  | 10.00     | 11.75     |
|             |            |       |           |           |
| CAL25/CAL26 | 23.00      | 23.00 | 20.5      | 24.75     |
|             |            |       |           |           |

#### **GASOIL CURVES**

|       | Rott 0.1 | SGO 10ppm | ICE GO |
|-------|----------|-----------|--------|
| Jun24 | 746.4    | 740.9     | 769.4  |
| Jul24 | 749.2    | 742.4     | 771.2  |
| Aug24 | 751.9    | 744.3     | 772.9  |
| Sep24 | 754.5    | 745.4     | 774.5  |
| Oct24 | 753.8    | 744.4     | 772.3  |
| Nov24 | 749.3    | 740.4     | 766.3  |
| Q3-24 | 751.8    | 743.1     | 772.8  |
| Q4-24 | 750.5    | 741.3     | 768.0  |
| Q1-25 | 743.8    | 733.8     | 756.0  |
| Q2-25 | 737.3    | 724.5     | 745.8  |
| CAL25 | 734.5    | 722.7     | 744.0  |

#### **EW SPREAD**

|       | EW380 | EW0.5% |
|-------|-------|--------|
| Jun24 | 19.75 | 47.60  |
| Jul24 | 12.25 | 44.10  |
| Aug24 | 9.00  | 41.85  |
| Sep24 | 7.75  | 40.60  |
| Oct24 | 7.50  | 40.10  |
| Nov24 | 8.50  | 40.10  |
| Q3-24 | 9.75  | 42.25  |
| Q4-24 | 8.75  | 40.00  |
| Q1-25 | 8.00  | 38.50  |
| Q2-25 | 6.25  | 36.75  |
| CAL25 | 5.75  | 36.00  |



#### **Contact US:**

Luke Longhurst Email: lukel@freightinvestor.com Mobile: (+44) 7966 968761

Jessie Deng Email: jessied@freightinvestor.com

Mobile: (+86) 13524516743

### **Ricky Forman**

Email: rickyf@freightinvestor.com Mobile: (+44) 7868 708719

Jarryd Smith Email: jarryds@freightinvestor.com

#### Mobile: (+65) 8798 4987

Sam Twyford Email: samt@freightinvestor.com Mobile: (+44) 7729 118643

Archie Smith Email: archies@freightinvestor.com

#### Mobile: (+44) 7355 020663

The information provided in this communication is not intended for retail clients. It is general in nature only and does not constitute advice or an offer to sell, or the solicitation of an offer to purchase any swap or other financial instruments, nor constitute any recommendation on our part. The information has been prepared without considering your investment objectives, financial situation, or knowledge and experience. This material is not a research report and is not intended as such. FIS is not responsible for any trading decisions taken based on this communication. Trading swaps and over-the-counter derivatives, exchange-traded derivatives, and options involve substantial risk and are not suitable for all investors. You are advised to perform an independent investigation to determine whether a transaction is suitable for you. No part of this material may be copied or duplicated in any form by any means or redistributed without our prior written consent. Freight Investor Services Ltd (FIS) is authorised and regulated by the Financial Conduct Authority (FRN: 211452) and is a member of the National Futures Association ("NFA"). Freight Investor Services PTE Ltd ('FIS PTE') is a private limited company, incorporated and registered in Singapore with company number 200603922G, and has subsidiary offices in India and Shanghai. Freight Investor Solutions DMCC ('FIS DMCC') is a private limited company, incorporated and registered in Dubai with company number DMCC1225. Further information about FIS including the location of its offices can be found on our website at freightinvestorservices.com