EMISSIONS | OIL | FERROUS | FREIGHT | AGRI | METALS | ENERGY | PHYSICAL FREIGHT |

FIS

Fuel Oil Daily Evening Report

London +44 20 7090 1134 - info@freightinvestor.com | Singapore +65 6535 5189 - info@freightinvestor.asia | Shanghai +86 21 63012568

15 May 2024

Oil and Energy Market News

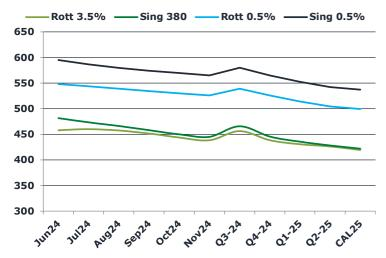
Brent futures endured very choppy trading today, amid CPI data and EIA inventory releases. The front month touched intraday lows of \$81.05/bbl – two dollars off the highs. The benchmark recovered most of the losses across the European closing window.

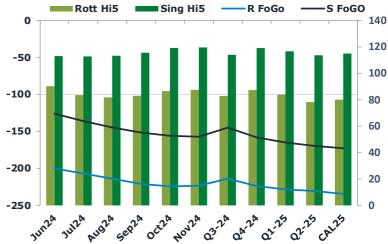
US DoE Oil Inventories (W/W) 10-May:

- Crude: -2.508M (est -600K; prev -1.362M)
- Distillate: -45K (est +700K; prev +560K)
- Cushing: -341K (prev +1.880M)
- Gasoline: -235K (est +1.00M; prev +915K)
- Refinery Utilisation: 1.90% (est 0.80%; prev 1.00%)

Brent

82.65	Barges 3.5 %	Sing 380cst	Rott 0.5%	Sing 0.5%	Sing Hi5
Jun24	457.85	481.60	548.00	594.70	113
Jul24	460.10	473.35	543.50	586.20	113
Aug24	457.35	466.10	539.00	579.45	113
Sep24	451.60	458.10	534.50	573.70	116
Oct24	443.60	449.85	530.00	569.20	119
Nov24	438.35	445.10	525.75	564.70	120
Q3-24	456.25	465.75	539.00	579.75	114
Q4-24	438.50	445.50	525.75	564.75	119
Q1-25	430.50	435.50	514.25	552.25	117
Q2-25	426.25	428.25	504.50	542.00	114
CAL25	419.50	421.75	499.50	536.75	115





The HSFO EW really pushed today, with the front month reaching highs of \$26.50/mt, before cooling slightly but still up on the day, here. Rotterdam 3.5% barges fell quite drastically, in response to the EW, dropping by as much as two dollars in the front Jun24/Jul24 contract.

Fuel Oil Market News

	Rott GOFO	Sing GOFO	R FoGo	S FoGO	Rott Hi5
Jun24	290.10	239.10	-200.00	-126.00	90
Jul24	290.19	248.77	-206.75	-136.00	83
Aug24	295.41	257.73	-213.75	-144.50	82
Sep24	303.64	267.22	-220.75	-151.50	83
Oct24	310.47	275.02	-224.00	-155.75	86
Nov24	310.53	276.72	-223.25	-157.00	87
Q3-24	296.50	258.76	-213.75	-144.75	83
Q4-24	311.00	277.15	-223.75	-158.00	87
Q1-25	312.00	281.56	-228.25	-164.75	84
Q2-25	308.75	283.23	-230.50	-169.50	78
CAL25	314.25	287.86	-234.25	-172.75	80

EMISSIONS | OIL | FERROUS | FREIGHT | AGRI | METALS | ENERGY | PHYSICAL FREIGHT |

${f F}{f I}{f S}$ Fuel Oil Daily Evening Report

London +44 20 7090 1134 - info@freightinvestor.com | Singapore +65 6535 5189 - info@freightinvestor.asia | Shanghai +86 21 63012568

15 May 2024

TIME SPREADS FUEL

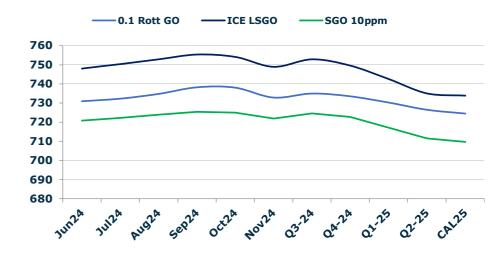
	Barges 3.5	S 380	Rott 0.5%	Sing 0.5%
Jun24/Jul24	-2.25	8.25	4.50	8.50
Jul24/Aug24	2.75	7.25	4.50	6.75
Aug24/Sep24	5.75	8.00	4.50	5.75
Sep24/Oct24	8.00	8.25	4.50	4.50
Oct24/Nov24	5.25	4.75	4.25	4.50
Q3-24/Q4-24	17.75	20.25	13.25	15.00
Q4-24/Q1-25	8.00	10.00	11.50	12.50
Q1-25/Q2-25	4.25	7.25	9.75	10.25
CAL25/CAL26	23.00	23.00	19.0	28.00

GASOIL CURVES

	Rott 0.1	SGO 10ppm	ICE GO
Jun24	731.0	720.7	748.0
Jul24	732.3	722.1	750.3
Aug24	734.8	723.8	752.8
Sep24	738.2	725.3	755.2
Oct24	738.1	724.9	754.1
Nov24	732.9	721.8	748.9
Q3-24	735.0	724.5	752.8
Q4-24	733.5	722.7	749.5
Q1-25	730.3	717.1	742.5
Q2-25	726.5	711.5	735.0
CAL25	724.5	709.6	733.8

EW SPREAD

	EW380	EW0.5%
Jun24	23.75	46.70
Jul24	13.25	42.70
Aug24	8.75	40.45
Sep24	6.50	39.20
Oct24	6.25	39.20
Nov24	6.75	38.95
Q3-24	9.50	40.75
Q4-24	7.00	39.00
Q1-25	5.00	38.00
Q2-25	2.00	37.50
CAL25	4.00	37.25



Contact US:

Luke Longhurst

Email: lukel@freightinvestor.com Mobile: (+44) 7966 968761

Jessie Deng

Email: jessied@freightinvestor.com

Mobile: (+86) 13524516743

Ricky Forman

Email: rickyf@freightinvestor.com **Mobile:** (+44) 7868 708719

Jarryd Smith

Email: jarryds@freightinvestor.com

Mobile: (+65) 8798 4987

Sam Twyford

Email: samt@freightinvestor.com Mobile: (+44) 7729 118643

Archie Smith

Email: archies@freightinvestor.com

Mobile: (+44) 7355 020663

The information provided in this communication is not intended for retail clients. It is general in nature only and does not constitute advice or an offer to sell, or the solicitation of an offer to purchase any swap or other financial instruments, nor constitute any recommendation on our part. The information has been prepared without considering your investment objectives, financial situation, or knowledge and experience. This material is not a research report and is not intended as such. FIS is not responsible for any trading decisions taken based on this communication. Trading swaps and over-the-counter derivatives, exchange-traded derivatives, and options involve substantial risk and are not suitable for all investors. You are advised to perform an independent investigation to determine whether a transaction is suitable for you. No part of this material may be copied or duplicated in any form by any means or redistributed without our prior written consent. Freight Investor Services Ltd (FIS) is authorised and regulated by the Financial Conduct Authority (FRN: 211452) and is a member of the National Futures Association ("NFA"). Freight Investor Services PTE Ltd ('FIS PTE') is a private limited company, incorporated and registered in Singapore with company number 200603922G, and has subsidiary offices in India and Shanghai. Freight Investor Solutions DMCC ('FIS DMCC') is a private limited company, incorporated and registered in Dubai with company number DMCC1225. Further information about FIS including the location of its offices can be found on our website at freightinvestorservices.com