EMISSIONS | OIL | FERROUS | FREIGHT | AGRI | METALS | ENERGY | PHYSICAL FREIGHT |

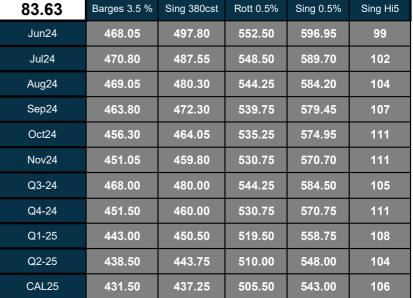
Fuel Oil Daily Evening Report

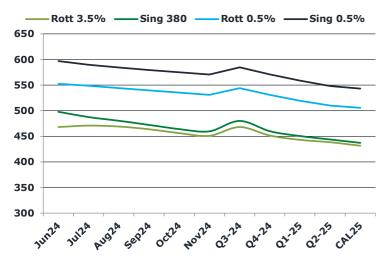
London +44 20 7090 1134 - info@freightinvestor.com | Singapore +65 6535 5189 - info@freightinvestor.asia | Shanghai +86 21 63012568

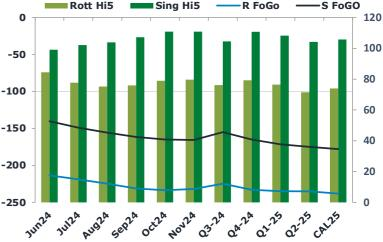
20 May 2024 **Oil and Energy Market News**

Brent

Crude prices are down marginally on the day, with		83.63	Barges 3.5 %
front Brent futures about -0.4% off from Friday's settlement of \$83.98/bbl. An earlier rally during the European afternoon has been reversed as market participants search for direction ahead of OPEC's key production meeting in June.		Jun24	468.05
		Jul24	470.80
		Aug24	469.05
		Sep24	463.80
		Oct24	456.30
		Nov24	451.05
		Q3-24	468.00







Fuel Oil Market News

Jun24 Sing 0.5% crack traded very steadily today, across just a 15 cents range with a low of \$10.60/bbl.

The HSFO market complex rallied today, with Jun24 Rotterdam 3.5% crack trading last at -\$9.60/bbl - 60 cents stronger on the day. The front Jun24/Jul24 Sing 380cst spread is up \$1.50/mt from settlement.

	Rott GOFO	Sing GOFO	R FoGo	S FoGO	Rott Hi5
Jun24	297.72	239.47	-213.25	-140.25	84
Jul24	296.55	250.98	-218.75	-148.75	78
Aug24	299.97	259.50	-224.75	-155.50	75
Sep24	306.93	268.54	-231.00	-161.50	76
Oct24	312.47	275.90	-233.50	-165.00	79
Nov24	311.50	276.42	-231.75	-165.50	80
Q3-24	301.00	259.41	-224.75	-155.00	76
Q4-24	312.00	275.69	-232.75	-165.00	79
Q1-25	311.25	279.60	-234.75	-171.25	77
Q2-25	306.50	278.90	-235.00	-174.75	72
CAL25	312.00	283.54	-238.00	-177.75	74

EMISSIONS | OIL | FERROUS | FREIGHT | AGRI | METALS | ENERGY | PHYSICAL FREIGHT |

S Fuel Oil Daily Evening Report

London +44 20 7090 1134 - info@freightinvestor.com | Singapore +65 6535 5189 - info@freightinvestor.asia | Shanghai +86 21 63012568

20 May 2024

TIME SPREADS FUEL

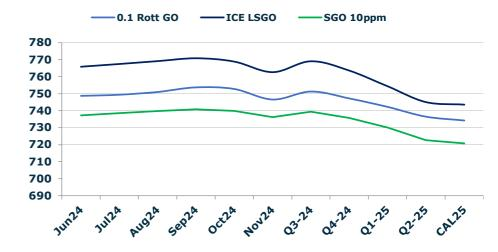
	Barges 3.5	S 380	Rott 0.5%	Sing 0.5%
Jun24/Jul24	-2.75	10.25	4.00	7.25
Jul24/Aug24	1.75	7.25	4.25	5.50
Aug24/Sep24	5.25	8.00	4.50	4.75
Sep24/Oct24	7.50	8.25	4.50	4.50
Oct24/Nov24	5.25	4.25	4.50	4.25
Q3-24/Q4-24	16.50	20.00	13.50	13.75
Q4-24/Q1-25	8.50	9.50	11.25	12.00
Q1-25/Q2-25	4.50	6.75	9.50	10.75
CAL25/CAL26	23.00	23.00	13.0	14.75

GASOIL CURVES

	Rott 0.1	SGO 10ppm	ICE GO
Jun24	748.8	737.3	765.8
Jul24	749.4	738.5	767.4
Aug24	751.0	739.8	769.0
Sep24	753.7	740.8	770.7
Oct24	752.8	739.9	768.8
Nov24	746.6	736.2	762.6
Q3-24	751.3	739.4	769.0
Q4-24	747.3	735.7	763.5
Q1-25	742.3	730.1	754.3
Q2-25	736.5	722.7	745.0
CAL25	734.3	720.8	743.5

EW SPREAD

	EW380	EW0.5%
Jun24	29.75	44.45
Jul24	16.75	41.20
Aug24	11.25	39.95
Sep24	8.50	39.70
Oct24	7.75	39.70
Nov24	8.75	39.95
Q3-24	12.00	40.25
Q4-24	8.50	40.00
Q1-25	7.50	39.25
Q2-25	5.25	38.00
CAL25	3.00	37.50



Contact US:

Luke Longhurst Email: lukel@freightinvestor.com Mobile: (+44) 7966 968761

Jessie Deng Email: jessied@freightinvestor.com

Mobile: (+86) 13524516743

Ricky Forman

Email: rickyf@freightinvestor.com Mobile: (+44) 7868 708719

Jarryd Smith Email: jarryds@freightinvestor.com

Mobile: (+65) 8798 4987

Sam Twyford Email: samt@freightinvestor.com Mobile: (+44) 7729 118643

Archie Smith Email: archies@freightinvestor.com

Mobile: (+44) 7355 020663

The information provided in this communication is not intended for retail clients. It is general in nature only and does not constitute advice or an offer to sell, or the solicitation of an offer to purchase any swap or other financial instruments, nor constitute any recommendation on our part. The information has been prepared without considering your investment objectives, financial situation, or knowledge and experience. This material is not a research report and is not intended as such. FIS is not responsible for any trading decisions taken based on this communication. Trading swaps and over-the-counter derivatives, exchange-traded derivatives, and options involve substantial risk and are not suitable for all investors. You are advised to perform an independent investigation to determine whether a transaction is suitable for you. No part of this material may be copied or duplicated in any form by any means or redistributed without our prior written consent. Freight Investor Services Ltd (FIS) is authorised and regulated by the Financial Conduct Authority (FRN: 211452) and is a member of the National Futures Association ("NFA"). Freight Investor Services PTE Ltd ('FIS PTE') is a private limited company, incorporated and registered in Singapore with company number 200603922G, and has subsidiary offices in India and Shanghai. Freight Investor Solutions DMCC ('FIS DMCC') is a private limited company, incorporated and registered in Dubai with company number DMCC1225. Further information about FIS including the location of its offices can be found on our website at freightinvestorservices.com