| EMISSIONS | OIL | FERROUS | FREIGHT | AGRI | METALS | ENERGY | PHYSICAL FREIGHT |

Fuel Oil Daily Evening Report

London +44 20 7090 1134 - info@freightinvestor.com | Singapore +65 6535 5189 - info@freightinvestor.asia | Shanghai +86 21 63012568

Brent

____30 May 2024

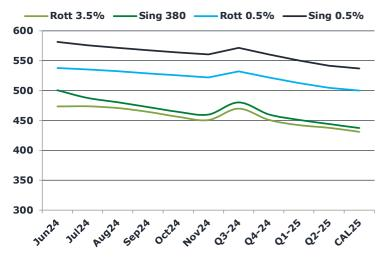
Oil and Energy Market News

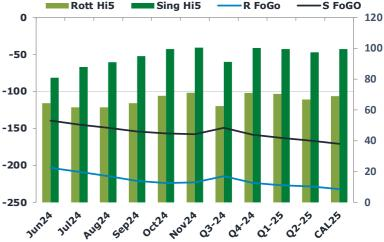
Aug24 Brent crude futures were rangebound today, trading around the lows of the day here and in the red despite a fairly vast drawback in US crude inventories. Prices are sitting firmly in the middle of the May range.

US DoE Oil Inventories 24-May:

- Crude -4.156M (est -1.800M; prev +1.825M)
- Distillate: +2.544M (est -462K; prev +379K)
- Cushing: -1.766M (prev +1.325M)
- Gasoline: +2.022M (est -1.376M; prev -945K)
- Refinery Utilisation: 2.60% (est 0.40%; prev 1.30%)

Dient					
82.44	Barges 3.5 %	Sing 380cst	Rott 0.5%	Sing 0.5%	Sing Hi5
Jun24	473.50	500.50	537.95	581.45	81
Jul24	473.75	487.75	535.45	575.70	88
Aug24	470.75	480.50	532.45	571.45	91
Sep24	464.50	472.50	528.95	567.45	95
Oct24	456.25	464.50	525.45	563.95	99
Nov24	450.75	460.00	521.95	560.45	100
Q3-24	469.75	480.25	532.25	571.50	91
Q4-24	451.00	460.25	522.00	560.50	100
Q1-25	442.25	451.00	512.75	550.50	100
Q2-25	437.75	444.00	504.50	541.50	98
CAL25	431.00	437.50	500.00	537.00	100





Fuel Oil Market News

Jun24/Jul24 Sing 380cst was trading actively today, printing over 1 million mt in the cleared market, getting paid up to \$13.00/mt from a previous settlement of \$11.50/mt. VLSFO spreads also rallied in the front, with the Sing 0.5% Jun24/Jul24 up 75 cents.

Jun24 HSFO EW traded intraday highs of \$26.75/mt, \$3.25 up on the day.

	Rott GOFO	Sing GOFO	R FoGo	S FoGO	Rott Hi5
Jun24	267.79	220.29	-203.25	-139.25	64
Jul24	270.16	232.67	-208.50	-144.75	62
Aug24	276.08	240.21	-214.50	-149.25	62
Sep24	285.25	248.88	-220.75	-154.00	64
Oct24	292.98	256.14	-223.75	-156.75	69
Nov24	294.15	258.26	-223.00	-157.75	71
Q3-24	277.00	240.54	-214.50	-149.25	63
Q4-24	294.50	258.68	-223.50	-158.50	71
Q1-25	297.25	262.34	-226.75	-162.75	71
Q2-25	295.00	263.75	-228.25	-166.25	67
CAL25	301.00	270.25	-232.00	-170.75	69

EMISSIONS | OIL | FERROUS | FREIGHT | AGRI | METALS | ENERGY | PHYSICAL FREIGHT |

FIS Fuel Oil Daily Evening Report

London +44 20 7090 1134 - info@freightinvestor.com | Singapore +65 6535 5189 - info@freightinvestor.asia | Shanghai +86 21 63012568

30 May 2024

TIME SPREADS FUEL

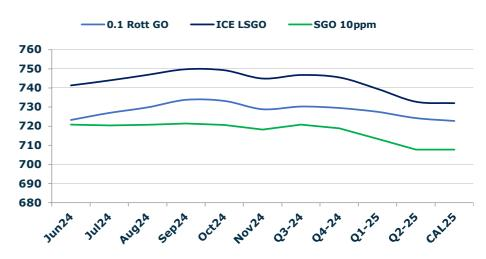
	Barges 3.5	S 380	Rott 0.5%	Sing 0.5%
Jun24/Jul24	-0.25	12.75	2.50	5.75
Jul24/Aug24	3.00	7.25	3.00	4.25
Aug24/Sep24	6.25	8.00	3.50	4.00
Sep24/Oct24	8.25	8.00	3.50	3.50
Oct24/Nov24	5.50	4.50	3.50	3.50
Q3-24/Q4-24	18.75	20.00	10.25	11.00
Q4-24/Q1-25	8.75	9.25	9.25	10.00
Q1-25/Q2-25	4.50	7.00	8.25	9.00
CAL25/CAL26	22.00	23.00	17.0	20.50

GASOIL CURVES

	Rott 0.1	SGO 10ppm	ICE GO
Jun24	723.3	720.8	741.3
Jul24	726.9	720.4	743.9
Aug24	729.8	720.7	746.8
Sep24	733.8	721.4	749.8
Oct24	733.2	720.6	749.2
Nov24	728.9	718.3	744.9
Q3-24	730.3	720.8	746.8
Q4-24	729.5	718.9	745.5
Q1-25	727.5	713.3	739.5
Q2-25	724.3	707.8	732.8
CAL25	722.8	707.8	732.0

EW SPREAD

	EW380	EW0.5%
Jun24	27.00	43.50
Jul24	14.00	40.25
Aug24	9.75	39.00
Sep24	8.00	38.50
Oct24	8.25	38.50
Nov24	9.25	38.50
Q3-24	10.50	39.25
Q4-24	9.25	38.50
Q1-25	8.75	37.75
Q2-25	6.25	37.00
CAL25	5.50	37.00



Contact US:

Luke Longhurst Email: lukel@freightinvestor.com Mobile: (+44) 7966 968761

Jessie Deng Email: jessied@freightinvestor.com

Mobile: (+86) 13524516743

Ricky Forman

Email: rickyf@freightinvestor.com Mobile: (+44) 7868 708719

Jarryd Smith Email: jarryds@freightinvestor.com

Mobile: (+65) 8798 4987

Sam Twyford Email: samt@freightinvestor.com Mobile: (+44) 7729 118643

Archie Smith Email: archies@freightinvestor.com

Mobile: (+44) 7355 020663

The information provided in this communication is not intended for retail clients. It is general in nature only and does not constitute advice or an offer to sell, or the solicitation of an offer to purchase any swap or other financial instruments, nor constitute any recommendation on our part. The information has been prepared without considering your investment objectives, financial situation, or knowledge and experience. This material is not a research report and is not intended as such. FIS is not responsible for any trading decisions taken based on this communication. Trading swaps and over-the-counter derivatives, exchange-traded derivatives, and options involve substantial risk and are not suitable for all investors. You are advised to perform an independent investigation to determine whether a transaction is suitable for you. No part of this material may be copied or duplicated in any form by any means or redistributed without our prior written consent. Freight Investor Services Ltd (FIS) is authorised and regulated by the Financial Conduct Authority (FRN: 211452) and is a member of the National Futures Association ("NFA"). Freight Investor Services PTE Ltd ('FIS PTE') is a private limited company, incorporated and registered in Singapore with company number 200603922G, and has subsidiary offices in India and Shanghai. Freight Investor Solutions DMCC ('FIS DMCC') is a private limited company, incorporated and registered in Dubai with company number DMCC1225. Further information about FIS including the location of its offices can be found on our website at freightinvestorservices.com