EMISSIONS | OIL | FERROUS | FREIGHT | AGRI | METALS | ENERGY | PHYSICAL FREIGHT |

# FIS Fuel Oil Daily Morning Report

London +44 20 7090 1134 - info@freightinvestor.com | Singapore +65 6535 5189 - info@freightinvestor.asia | Shanghai +86 21 63012568

# 13 June 2024

## Oil and Energy Market News

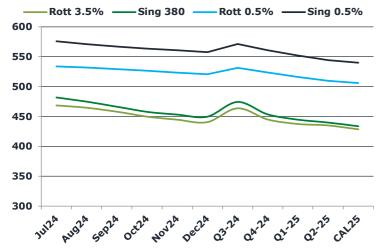
Aug24 Brent futures settled last night at \$82.60/bbl after some late recovery that pulled back some of the losses seen after the EIA data showed an unexpected build of US crude inventories of 3.73 million barrels. Prices are down slightly this morning after the Fed revised up its 1-year rate forecast late last night.

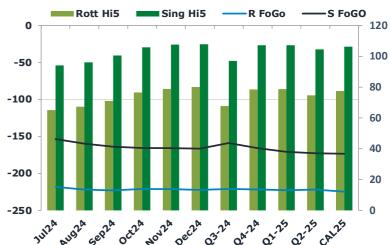
US DoE Crude Oil Inventories (W/W) 07-Jun: +3.730M (est -1.500M; prev +1.233M)

- Distillate: +881K (est +2.147M; prev +3.197M)
- Cushing: -1.593M (prev +854K)
- Gasoline: +2.566M (est +1.500M; prev +2.102M)
- Refinery Utilisation: -0.40% (est -0.40%; prev 1.10%)

## **Brent**

82.31	Barges 3.5 %	Sing 380cst	Rott 0.5%	Sing 0.5%	Sing Hi5
Jul24	468.60	481.85	533.70	575.95	94
Aug24	464.60	474.85	531.95	570.95	96
Sep24	458.10	466.35	529.20	566.95	101
Oct24	449.85	457.85	526.45	563.70	106
Nov24	444.60	453.10	523.45	560.70	108
Dec24	440.60	449.85	520.70	557.70	108
Q3-24	463.75	474.25	531.50	571.25	97
Q4-24	445.00	453.50	523.50	560.75	107
Q1-25	437.50	444.75	516.25	552.00	107
Q2-25	435.00	439.75	509.75	544.25	105
CAL25	428.50	433.75	506.00	540.00	106





Jul24 Sing 0.5% crack has traded lower this morning, printing \$8.80/bbl and still bid there in the market – 36
cents off of previous settlement. The Rotterdam
equivalent has traded at \$2.20/bbl – 13 cents lower on
the day.

**Fuel Oil Market News** 

Front Sing 0.5% spreads are going offered in the market but are yet to print.

	Rott GOFO	Sing GOFO	R FoGo	S FoGO	Rott Hi5
Jul24	283.21	247.71	-218.00	-153.50	65
Aug24	289.14	255.68	-221.75	-159.50	67
Sep24	294.11	264.40	-223.00	-163.75	71
Oct24	297.46	271.26	-220.75	-165.50	77
Nov24	299.98	273.33	-221.25	-165.75	79
Dec24	302.47	274.12	-222.25	-166.25	80
Q3-24	288.75	255.85	-221.00	-158.75	68
Q4-24	300.00	272.88	-221.50	-165.75	79
Q1-25	301.50	277.90	-222.75	-170.75	79
Q2-25	296.50	277.31	-221.75	-172.75	75
CAL25	302.00	279.59	-224.50	-173.25	78

EMISSIONS | OIL | FERROUS | FREIGHT | AGRI | METALS | ENERGY | PHYSICAL FREIGHT |

# FIS Fuel Oil Daily Morning Report

London +44 20 7090 1134 - info@freightinvestor.com | Singapore +65 6535 5189 - info@freightinvestor.asia | Shanghai +86 21 63012568

# 13 June 2024

### **TIME SPREADS FUEL**

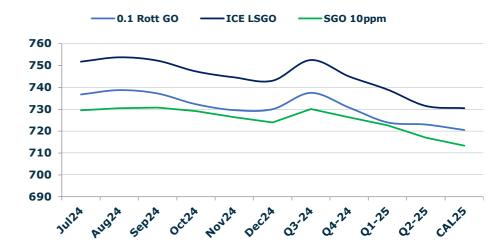
	Barges 3.5	S 380	Rott 0.5%	Sing 0.5%
Jul24/Aug24	4.00	7.00	1.75	5.00
Aug24/Sep24	6.50	8.50	2.75	4.00
Sep24/Oct24	8.25	8.50	2.75	3.25
Oct24/Nov24	5.25	4.75	3.00	3.00
Nov24/Dec24	4.00	3.25	2.75	3.00
Q3-24/Q4-24	18.75	20.75	8.00	10.50
Q4-24/Q1-25	7.50	8.75	7.25	8.75
Q1-25/Q2-25	2.50	5.00	6.50	7.75
CAL25/CAL26	22.00	20.00	25.5	23.25

#### **GASOIL CURVES**

	Rott 0.1	SGO 10ppm	ICE GO
Jul24	736.8	729.6	751.8
Aug24	738.7	730.5	753.7
Sep24	737.2	730.8	752.2
Oct24	732.3	729.1	747.3
Nov24	729.6	726.4	744.6
Dec24	730.1	724.0	743.1
Q3-24	737.5	730.1	752.5
Q4-24	730.8	726.4	745.0
Q1-25	724.0	722.7	739.0
Q2-25	723.0	717.1	731.5
CAL25	720.5	713.3	730.5

#### **EW SPREAD**

-		
	EW380	EW0.5%
Jul24	13.25	42.25
Aug24	10.25	39.00
Sep24	8.25	37.75
Oct24	8.00	37.25
Nov24	8.50	37.25
Dec24	9.25	37.00
Q3-24	10.50	39.75
Q4-24	8.50	37.25
Q1-25	7.25	35.75
Q2-25	4.75	34.50
CAL25	4.75	34.00



### Contact US:

**Luke Longhurst** 

Email: lukel@freightinvestor.com Mobile: (+44) 7966 968761

Jessie Deng

Email: jessied@freightinvestor.com

Mobile: (+86) 13524516743

**Ricky Forman** 

**Email:** rickyf@freightinvestor.com **Mobile:** (+44) 7868 708719

Jarryd Smith

Email: jarryds@freightinvestor.com

Mobile: (+65) 8798 4987

Sam Twyford

Email: samt@freightinvestor.com Mobile: (+44) 7729 118643

**Archie Smith** 

Email: archies@freightinvestor.com

Mobile: (+44) 7355 020663

The information provided in this communication is not intended for retail clients. It is general in nature only and does not constitute advice or an offer to sell, or the solicitation of an offer to purchase any swap or other financial instruments, nor constitute any recommendation on our part. The information has been prepared without considering your investment objectives, financial situation, or knowledge and experience. This material is not a research report and is not intended as such. FIS is not responsible for any trading decisions taken based on this communication. Trading swaps and over-the-counter derivatives, exchange-traded derivatives, and options involve substantial risk and are not suitable for all investors. You are advised to perform an independent investigation to determine whether a transaction is suitable for you. No part of this material may be copied or duplicated in any form by any means or redistributed without our prior written consent. Freight Investor Services Ltd (FIS) is authorised and regulated by the Financial Conduct Authority (FRN: 211452) and is a member of the National Futures Association ("NFA"). Freight Investor Services PTE Ltd ('FIS PTE') is a private limited company, incorporated and registered in Singapore with company number 200603922G, and has subsidiary offices in India and Shanghai. Freight Investor Solutions DMCC ('FIS DMCC') is a private limited company, incorporated and registered in Dubai with company number DMCC1225. Further information about FIS including the location of its offices can be found on our website at freightinvestorservices.com