EMISSIONS | OIL | FERROUS | FREIGHT | AGRI | METALS | ENERGY | PHYSICAL FREIGHT |

FIS

Fuel Oil Daily Evening Report

London +44 20 7090 1134 - info@freightinvestor.com | Singapore +65 6535 5189 - info@freightinvestor.asia | Shanghai +86 21 63012568

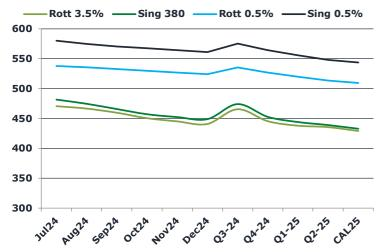
14 June 2024

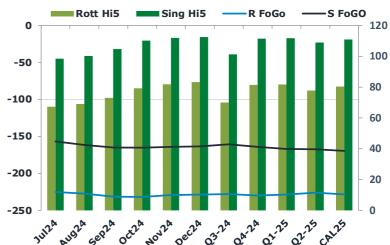
Oil and Energy Market News

Crude markets have recovered solidly this week, reversing last week's aggressive dip after a delayed response saw a sell off on OPEC's plans to try and phase out some production cuts from October. More recently, markets have been supported by optimism over fuel demand through 2024 and a recovery from the post-OPEC meet bearish sentiment. Aug24 Brent crude futures are fairly flat on the day here.

Brent

82.69	Barges 3.5 %	Sing 380cst	Rott 0.5%	Sing 0.5%	Sing Hi5
Jul24	470.60	481.60	537.90	580.10	99
Aug24	466.60	474.60	535.65	574.85	100
Sep24	459.60	465.85	532.65	570.60	105
Oct24	450.60	457.10	529.90	567.35	110
Nov24	445.10	452.35	526.90	564.35	112
Dec24	440.85	448.85	524.15	561.35	113
Q3-24	465.50	474.00	535.50	575.25	101
Q4-24	445.50	452.75	527.00	564.25	112
Q1-25	438.00	444.00	519.75	555.75	112
Q2-25	435.50	439.00	513.25	548.00	109
CAL25	429.00	432.75	509.50	543.75	111





Fuel Oil Market News VLSFO cracks edged higher in the front, with the Jul24 Sing trading at \$9.50/bbl – 52 cents higher on the day. The Rotterdam equivalent is up 34 cents at \$2.55/bbl. The spreads have ticked up too, up to 75 cents stronger in the front end contracts for the Sing 0.5%.

HSFO EW front month is little changed today marking \$11.00/mt into the close.

	Rott GOFO	Sing GOFO	R FoGo	S FoGO	Rott Hi5
Jul24	292.20	255.20	-225.00	-156.75	67
Aug24	296.35	261.83	-227.25	-161.50	69
Sep24	304.21	269.61	-231.25	-164.75	73
Oct24	310.97	275.38	-231.75	-165.25	79
Nov24	310.81	276.03	-229.00	-164.00	82
Dec24	311.69	275.96	-228.50	-163.50	83
Q3-24	297.75	261.69	-227.75	-160.50	70
Q4-24	311.25	275.49	-229.75	-164.00	82
Q1-25	310.25	278.65	-228.50	-167.00	82
Q2-25	303.50	276.20	-225.75	-167.25	78
CAL25	308.75	280.59	-228.25	-169.50	81

EMISSIONS | OIL | FERROUS | FREIGHT | AGRI | METALS | ENERGY | PHYSICAL FREIGHT |

FIS Fuel Oil Daily Evening Report

London +44 20 7090 1134 - info@freightinvestor.com | Singapore +65 6535 5189 - info@freightinvestor.asia | Shanghai +86 21 63012568

14 June 2024

TIME SPREADS FUEL

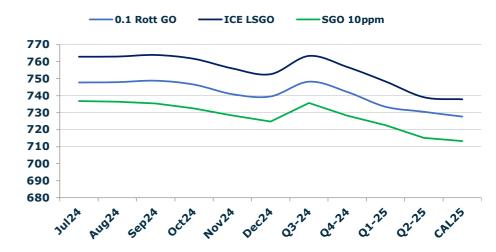
	Barges 3.5	S 380	Rott 0.5%	Sing 0.5%
Jul24/Aug24	4.00	7.00	2.25	5.25
Aug24/Sep24	7.00	8.75	3.00	4.25
Sep24/Oct24	9.00	8.75	2.75	3.25
Oct24/Nov24	5.50	4.75	3.00	3.00
Nov24/Dec24	4.25	3.50	2.75	3.00
				-
Q3-24/Q4-24	20.00	21.25	8.50	11.00
Q4-24/Q1-25	7.50	8.75	7.25	8.50
Q1-25/Q2-25	2.50	5.00	6.50	7.75
CAL25/CAL26	22.00	20.00	28.5	26.00

GASOIL CURVES

	Rott 0.1	SGO 10ppm	ICE GO
Jul24	747.8	736.8	762.8
Aug24	748.0	736.4	763.0
Sep24	748.8	735.5	763.8
Oct24	746.6	732.5	761.6
Nov24	740.9	728.4	755.9
Dec24	739.5	724.8	752.5
Q3-24	748.3	735.7	763.3
Q4-24	742.3	728.2	756.8
Q1-25	733.5	722.7	748.3
Q2-25	730.5	715.2	739.0
CAL25	727.8	713.3	737.8

EW SPREAD

-		
	EW380	EW0.5%
Jul24	11.00	42.20
Aug24	8.00	39.20
Sep24	6.25	37.95
Oct24	6.50	37.45
Nov24	7.25	37.45
Dec24	8.00	37.20
Q3-24	8.50	39.75
Q4-24	7.25	37.25
Q1-25	6.00	36.00
Q2-25	3.50	34.75
CAL25	4.75	34.25



Contact US:

Luke Longhurst

Email: lukel@freightinvestor.com Mobile: (+44) 7966 968761

Jessie Deng

Email: jessied@freightinvestor.com

Mobile: (+86) 13524516743

Ricky Forman

Email: rickyf@freightinvestor.com Mobile: (+44) 7868 708719

Jarryd Smith

Email: jarryds@freightinvestor.com

Mobile: (+65) 8798 4987

Sam Twyford

Email: samt@freightinvestor.com Mobile: (+44) 7729 118643

Archie Smith

Email: archies@freightinvestor.com

Mobile: (+44) 7355 020663

The information provided in this communication is not intended for retail clients. It is general in nature only and does not constitute advice or an offer to sell, or the solicitation of an offer to purchase any swap or other financial instruments, nor constitute any recommendation on our part. The information has been prepared without considering your investment objectives, financial situation, or knowledge and experience. This material is not a research report and is not intended as such. FIS is not responsible for any trading decisions taken based on this communication. Trading swaps and over-the-counter derivatives, exchange-traded derivatives, and options involve substantial risk and are not suitable for all investors. You are advised to perform an independent investigation to determine whether a transaction is suitable for you. No part of this material may be copied or duplicated in any form by any means or redistributed without our prior written consent. Freight Investor Services Ltd (FIS) is authorised and regulated by the Financial Conduct Authority (FRN: 211452) and is a member of the National Futures Association ("NFA"). Freight Investor Services PTE Ltd ('FIS PTE') is a private limited company, incorporated and registered in Singapore with company number 200603922G, and has subsidiary offices in India and Shanghai. Freight Investor Solutions DMCC ('FIS DMCC') is a private limited company, incorporated and registered in Dubai with company number DMCC1225. Further information about FIS including the location of its offices can be found on our website at freightinvestorservices.com