EMISSIONS | OIL | FERROUS | FREIGHT | AGRI | METALS | ENERGY | PHYSICAL FREIGHT |

FIS

Fuel Oil Daily Evening Report

London +44 20 7090 1134 - info@freightinvestor.com | Singapore +65 6535 5189 - info@freightinvestor.asia | Shanghai +86 21 63012568

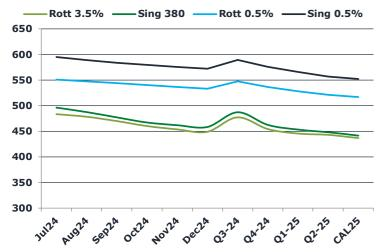
18 June 2024

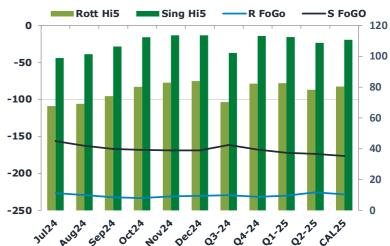
Oil and Energy Market News

Aug24 Brent crude futures rallied up to intraday highs of \$85.28/bbl as the benchmark extended gains through the May 29 technical resistance of \$84.72/bb. Support in the market is coming from a better risk sentiment and a readjustment after the post OPEC meeting sell off. A Reuters survey expects US crude stocks to have fallen by 2.3m bbl last week.

Brent

84.89	Barges 3.5 %	Sing 380cst	Rott 0.5%	Sing 0.5%	Sing Hi5
Jul24	483.40	495.90	551.00	594.80	99
Aug24	478.40	487.15	547.50	588.55	101
Sep24	469.90	476.90	544.00	583.30	106
Oct24	460.15	466.90	540.25	579.30	112
Nov24	453.65	461.65	536.50	575.30	114
Dec24	449.15	458.15	533.00	571.80	114
Q3-24	477.25	486.75	547.50	589.00	102
Q4-24	454.25	462.25	536.50	575.50	113
Q1-25	445.50	453.00	528.00	565.50	113
Q2-25	443.00	447.75	521.25	556.50	109
CAL25	436.75	441.25	517.00	552.00	111





Fuel Oil Market News

Jul24 Sing 0.5% crack is dead flat on the day at \$9.65/bbl, whilst spreads recovered some losses from earlier in the session.

The HSFO market structure rallied today, with the Jul24 Rotterdam 3.5% crack up by almost a dollar at - \$7.85/bbl. Front end Sing 380cst spreads are stronger by up to more than two dollars.

	Rott GOFO	Sing GOFO	R FoGo	S FoGO	Rott Hi5
Jul24	294.18	255.18	-226.50	-156.25	68
Aug24	297.99	263.85	-229.00	-162.50	69
Sep24	306.40	273.36	-232.25	-167.00	74
Oct24	313.28	280.52	-233.25	-168.00	80
Nov24	313.54	282.35	-230.75	-168.75	83
Dec24	314.10	282.35	-230.25	-168.75	84
Q3-24	299.50	263.84	-229.25	-161.50	70
Q4-24	313.75	280.89	-231.50	-167.75	82
Q1-25	312.50	284.55	-230.00	-172.00	83
Q2-25	303.75	282.35	-225.50	-173.50	78
CAL25	308.50	286.99	-228.25	-176.25	80

EMISSIONS | OIL | FERROUS | FREIGHT | AGRI | METALS | ENERGY | PHYSICAL FREIGHT |

FIS Fuel Oil Daily Evening Report

London +44 20 7090 1134 - info@freightinvestor.com | Singapore +65 6535 5189 - info@freightinvestor.asia | Shanghai +86 21 63012568

18 June 2024

TIME SPREADS FUEL

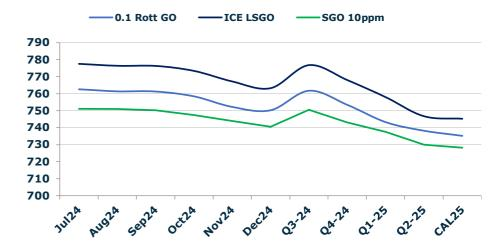
	Barges 3.5	S 380	Rott 0.5%	Sing 0.5%
Jul24/Aug24	5.00	8.75	3.50	6.25
Aug24/Sep24	8.50	10.25	3.50	5.25
Sep24/Oct24	9.75	10.00	3.75	4.00
Oct24/Nov24	6.50	5.25	3.75	4.00
Nov24/Dec24	4.50	3.50	3.50	3.50
Q3-24/Q4-24	23.00	24.50	11.00	13.50
Q4-24/Q1-25	8.75	9.25	8.50	10.00
Q1-25/Q2-25	2.50	5.25	6.75	9.00
CAL25/CAL26	20.50	21.00	22.8	23.75

GASOIL CURVES

	Rott 0.1	SGO 10ppm	ICE GO
Jul24	762.6	751.1	777.6
Aug24	761.4	751.0	776.4
Sep24	761.3	750.3	776.3
Oct24	758.4	747.4	773.4
Nov24	752.2	744.0	767.2
Dec24	750.3	740.5	763.3
Q3-24	761.8	750.6	776.8
Q4-24	753.5	743.1	768.0
Q1-25	743.3	737.6	758.0
Q2-25	738.3	730.1	746.8
CAL25	735.3	728.2	745.3

EW SPREAD

-		
	EW380	EW0.5%
Jul24	12.50	43.80
Aug24	8.75	41.05
Sep24	7.00	39.30
Oct24	6.75	39.05
Nov24	8.00	38.80
Dec24	9.00	38.80
Q3-24	9.50	41.50
Q4-24	8.00	39.00
Q1-25	7.50	37.50
Q2-25	4.75	35.25
CAL25	3.75	35.00



Contact US:

Luke Longhurst

Email: lukel@freightinvestor.com Mobile: (+44) 7966 968761

Jessie Deng

Email: jessied@freightinvestor.com

Mobile: (+86) 13524516743

Ricky Forman

Email: rickyf@freightinvestor.com **Mobile:** (+44) 7868 708719

Jarryd Smith

Email: jarryds@freightinvestor.com

Mobile: (+65) 8798 4987

Sam Twyford

Email: samt@freightinvestor.com Mobile: (+44) 7729 118643

Archie Smith

Email: archies@freightinvestor.com

Mobile: (+44) 7355 020663

The information provided in this communication is not intended for retail clients. It is general in nature only and does not constitute advice or an offer to sell, or the solicitation of an offer to purchase any swap or other financial instruments, nor constitute any recommendation on our part. The information has been prepared without considering your investment objectives, financial situation, or knowledge and experience. This material is not a research report and is not intended as such. FIS is not responsible for any trading decisions taken based on this communication. Trading swaps and over-the-counter derivatives, exchange-traded derivatives, and options involve substantial risk and are not suitable for all investors. You are advised to perform an independent investigation to determine whether a transaction is suitable for you. No part of this material may be copied or duplicated in any form by any means or redistributed without our prior written consent. Freight Investor Services Ltd (FIS) is authorised and regulated by the Financial Conduct Authority (FRN: 211452) and is a member of the National Futures Association ("NFA"). Freight Investor Services PTE Ltd ('FIS PTE') is a private limited company, incorporated and registered in Singapore with company number 200603922G, and has subsidiary offices in India and Shanghai. Freight Investor Solutions DMCC ('FIS DMCC') is a private limited company, incorporated and registered in Dubai with company number DMCC1225. Further information about FIS including the location of its offices can be found on our website at freightinvestorservices.com