EMISSIONS | OIL | FERROUS | FREIGHT | AGRI | METALS | ENERGY | PHYSICAL FREIGHT |

FIS

Fuel Oil Daily Evening Report

London +44 20 7090 1134 - info@freightinvestor.com | Singapore +65 6535 5189 - info@freightinvestor.asia | Shanghai +86 21 63012568

26 June 2024

Oil and Energy Market News

Crude is softer this afternoon, with Aug24 Brent crude futures off 0.55% on the day here, after an unexpected build in US crude inventories, shown by the EIA data release.

US DoE Crude Oil Inventories (W/W) 21-Jun: +3.591M (est -

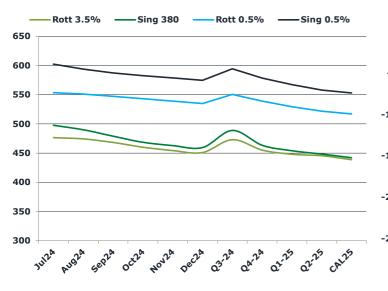
2.820M; prev -2.547M)

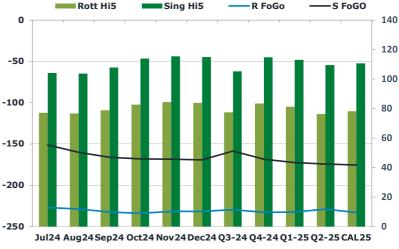
Cushing Inventories: -226K (prev 307K)

Gasoline Inventories: 2.654M (est -1.500M; prev -2.280M) Distillate Inventories: -377K (est -1.050M; prev -1.726M) Refinery Utilisation: -1.30% (est -0.20%; prev -1.50%)

Brent

84.62	Barges 3.5 %	Sing 380cst	Rott 0.5%	Sing 0.5%	Sing Hi5
Jul24	476.45	497.70	553.60	601.85	104
Aug24	474.20	489.95	550.85	593.60	104
Sep24	468.20	478.95	547.10	586.85	108
Oct24	460.20	468.45	542.85	582.35	114
Nov24	454.45	462.95	538.85	578.35	115
Dec24	450.95	459.45	534.85	574.35	115
Q3-24	473.00	488.75	550.50	594.00	105
Q4-24	455.25	463.50	538.75	578.25	115
Q1-25	448.00	454.00	529.25	567.00	113
Q2-25	445.50	448.25	521.75	557.75	110
CAL25	438.75	442.00	517.00	552.75	111





Fuel Oil Market News

VLSFO market structure was volatile in this afternoon's trading, down to what seems to have been an overreaction to news of an incident at Nigeria's Dangote refinery. Videos circulated on multiple mediums allegedly showing smoke coming from the plant. Front month VLSFO cracks rallied aggressively, with Sing 0.5% crack trading highs of \$11.60/bbl – a dollar up from previous settlement. The Rotterdam equivalent sore 80 cents to \$3.85/bbl. Markets then cooled off after the company announced that the refinery continues operating following a 'minor incident'.

	Rott GOFO	Sing GOFO	R FoGo	S FoGO	Rott Hi5
Jul24	304.08	255.33	-227.00	-151.25	77
Aug24	305.35	263.75	-228.75	-160.00	77
Sep24	311.52	273.93	-232.50	-166.00	79
Oct24	316.73	281.82	-234.00	-168.00	83
Nov24	316.15	283.97	-231.75	-168.50	84
Dec24	315.76	284.27	-231.75	-169.25	84
Q3-24	307.00	263.70	-229.50	-158.50	78
Q4-24	316.25	283.36	-232.75	-168.50	84
Q1-25	313.75	285.41	-232.50	-172.50	81
Q2-25	305.25	283.71	-229.00	-174.25	76
CAL25	311.25	286.24	-233.00	-175.50	78

EMISSIONS | OIL | FERROUS | FREIGHT | AGRI | METALS | ENERGY | PHYSICAL FREIGHT |

FIS Fuel Oil Daily Evening Report

London +44 20 7090 1134 - info@freightinvestor.com | Singapore +65 6535 5189 - info@freightinvestor.asia | Shanghai +86 21 63012568

26 June 2024

TIME SPREADS FUEL

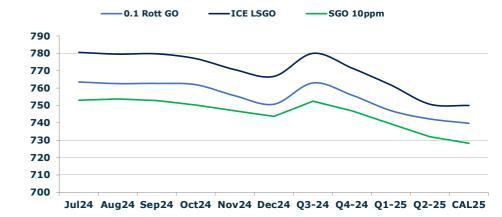
	Barges 3.5	S 380	Rott 0.5%	Sing 0.5%
Jul24/Aug24	2.25	7.75	2.75	8.25
Aug24/Sep24	6.00	11.00	3.75	6.75
Sep24/Oct24	8.00	10.50	4.25	4.50
Oct24/Nov24	5.75	5.50	4.00	4.00
Nov24/Dec24	3.50	3.50	4.00	4.00
				-
Q3-24/Q4-24	17.75	25.25	11.75	15.75
Q4-24/Q1-25	7.25	9.50	9.50	11.25
Q1-25/Q2-25	2.50	5.75	7.50	9.25
CAL25/CAL26	20.50	21.00	22.8	26.75

GASOIL CURVES

	Rott 0.1	SGO 10ppm	ICE GO
Jul24	763.5	753.0	780.5
Aug24	762.5	753.7	779.5
Sep24	762.7	752.9	779.7
Oct24	761.9	750.3	776.9
Nov24	755.6	746.9	770.6
Dec24	750.7	743.7	766.7
Q3-24	763.0	752.5	780.0
Q4-24	756.0	746.9	771.5
Q1-25	747.0	739.4	761.8
Q2-25	742.3	732.0	750.8
CAL25	739.8	728.2	750.0

EW SPREAD

	EW380	EW0.5%
Jul24	21.25	48.25
Aug24	15.75	42.75
Sep24	10.75	39.75
Oct24	8.25	39.50
Nov24	8.50	39.50
Dec24	8.50	39.50
Q3-24	15.75	43.50
Q4-24	8.25	39.50
Q1-25	6.00	37.75
Q2-25	2.75	36.00
CAL25	5.00	35.75



Contact US:

Jessie Deng

Luke Longhurst Email: lukel@freightinvestor.com

Mobile: (+44) 7966 968761

Email: jessied@freightinvestor.com

Mobile: (+86) 13524516743

Ricky Forman

Email: rickyf@freightinvestor.com Mobile: (+44) 7868 708719

Jarryd Smith

Email: jarryds@freightinvestor.com

Mobile: (+65) 8798 4987

Sam Twyford

Email: samt@freightinvestor.com Mobile: (+44) 7729 118643

Min Bao

Email: minb@freightinvestor.com

Mobile: (+65) 9785 4627

Archie Smith

Email: archies@freightinvestor.com

Mobile: (+44) 7355 020663

The information provided in this communication is not intended for retail clients. It is general in nature only and does not constitute advice or an offer to sell, or the solicitation of an offer to purchase any swap or other financial instruments, nor constitute any recommendation on our part. The information has been prepared without considering your investment objectives, financial situation, or knowledge and experience. This material is not a research report and is not intended as such. FIS is not responsible for any trading decisions taken based on this communication. Trading swaps and over-the-counter derivatives, exchange-traded derivatives, and options involve substantial risk and are not suitable for all investors. You are advised to perform an independent investigation to determine whether a transaction is suitable for you. No part of this material may be copied or duplicated in any form by any means or redistributed without our prior written consent. Freight Investor Services Ltd (FIS) is authorised and regulated by the Financial Conduct Authority (FRN: 211452) and is a member of the National Futures Association ("NFA"). Freight Investor Services PTE Ltd ('FIS PTE') is a private limited company, incorporated and registered in Singapore with company number 200603922G, and has subsidiary offices in India and Shanghai. Freight Investor Solutions DMCC ('FIS DMCC') is a private limited company, incorporated and registered in Dubai with company number DMCC1225. Further information about FIS including the location of its offices can be found on our website at freightinvestorservices.com