Capesize & Panamax FFA Daily Report

London +44 20 7090 1120 - info@freightinvestor.com | Singapore +65 6535 5189 - info@freightinvestor.asia Shanghai +86 21 6335 4002 | Dubai +971 4 4493900

05 June 2024

Capesize Commentary

A day of two halves with the prompt capes initially opening higher with bids chasing higher in search of offers. First trades in June were \$26500, July traded \$26500 and Q3 traded \$26000 and \$26250 where size traded. As the day progressed offers crept back in at last done. Q4 traded \$27150 in good volume and Cal25 trading \$21250 with the spread trading and re bid at \$5900. Despite the index coming in line with expectations (\$24424 +\$879) offers came back with June getting sold down to \$25650 and July down to \$25500 and Q3 \$25600 at the lows. Q1 traded \$15600. Have a great evening.

Panamax Commentary

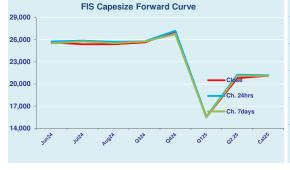
A busier day for the Pmx market as volume traded hands on the front. Early morning bid support saw July push back above \$16000 while the June and Q3 saw \$400 gains. On the back of morning support, largely back by stronger physical reports and firm Cape market. Post index trading saw resistance on the back of illiquidity as the closing rates left us back where we began. Further rout saw the Cal25 gain ground as \$13450 traded. Close of play saw the market offer weighted just off the days lows. Have a good

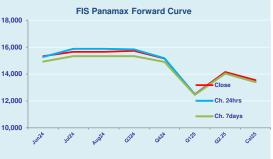
Capesize 5 Time Charter Average

Capesize 5 Time Charter Average							
Spot	24424		Chg		879		
MTD	2377	5	5				
YTD	2322	3					
Per	Bid	Offer			Mid	Chg	
Jun 24	25500	25750		25625		-125	
Jul 24	25250	25500		25375		-475	
Aug 24	25250	255	00	25375		-325	
Q3 24	25500	257	'50	25625		-125	
Q4 24	26900	272	50	27075		-125	
Q1 25	15400	156	00	1	5500	-50	
Q2. 25	20600	210	00	20800		-450	
Q3. 25	23750	242	50	24000		0	
Q4. 25	23750	242	50	2	4000	0	
Cal 25	21000	212	50	2	1125	-50	
Cal 26	20000	204	00	2	0200	-50	
Cal 27	19250	195	00	1:	9375	0	
Cal 28	18750	192	50	19000		0	

Panamay 4 Time Charter Average

Panamax 4 Time Charter Average Spread Ratio								Ratio
Spot	1398	Cho	3	205			10443	1.75
MTD	1385	0					9925	1.72
YTD	1450	6					8717	1.60
Per	Bid	Offer		Mid	Chg		Spread	Ratio
Jun 24	15250	15400	1	5325	50		10300	1.67
Jul 24	15600	15700	1	5650	-225		9725	1.62
Aug 24	15600	15700	1	5650	-225		9725	1.62
Q3 24	15650	15800	1	5725	-100		9900	1.63
Q4 24	15000	15300	1	5150	-25		11925	1.79
Q1 25	12400	12600	1	2500	25		3000	1.24
Q2. 25	14000	14300	1	4150	100		6650	1.47
Q3. 25	13700	13850	1	3775	0		10225	1.74
Q4. 25	13300	13500	1	3400	0		10600	1.79
Cal 25	13450	13650	1	3550	150		7575	1.56
Cal 26	12450	12650	1	2550	75		7650	1.61
Cal 27	12100	12350	1	2225	0		7150	1.58
Cal 28	11750	12000	1	1875	0		7125	1.60





Disclaimer: The information provided in this communication is not intended for retail clients. It is general in nature only and does not constitute advice or an offer to sell, or the solicitation of an offer to purchase any swap or other financial instruments, nor constitute any recommendation on our part. The information has been prepared without considering your investment objectives, financial situation, or knowledge and experience. This material is not a research report and is not intended as such. FIS is not responsible for any trading decisions taken based on this communication. Trading swaps and over-thecounter derivatives, exchange-traded derivatives, and options involve substantial risk and are not suitable for all investors. You are advised to perform an independent investigation to determine whether a transaction is suitable for you. No part of this material may be copied or duplicated in any form by any means or redistributed without our prior written consent. Freight Investor Services Ltd (FIS) is authorised and regulated by the Financial Conduct Authority (FRN: 211452) and is a member of the National Futures Association ("NFA"). Freight Investor Services PTE Ltd ('FIS PTE') is a private limited company, incorporated and registered in Singapore with company number 200603922G, and has subsidiary offices in India and Shanghai. Freight Investor Solutions DMCC ('FIS DMCC') is a private limited company, incorporated and registered in Dubai with company number DMCC1225. Further information about FIS including the location of its offices can be found on our website at www.freightinvestorservices.com

FIS

Capesize & Panamax FFA Daily Report

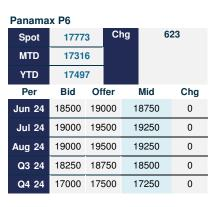
London +44 20 7090 1120 - info@freightinvestor.com | Singapore +65 6535 5189 - info@freightinvestor.asia Shanghai +86 21 6335 4002 | Dubai +971 4 4493900

05 June 2024

Capesize C3 Chg 0.53 Spot 25.24 MTD 24.82 25.59 YTD Per Bid Offer Mid Chg 25.50 26.00 25.75 0.00 Jun 24 25.50 26.50 26.00 0.00 Jul 24 Aug 24 26.00 27.00 26.50 0.00 Q3 24 25.50 27.00 26.25 0.00 Q4 24 26.50 27.50 27.00 0.00 Cal 25 22.25 23.25 22.75 0.00 Cal 26 20.35 21.35 20.85 0.00

Capesize C5									Spread	Ratio
Spot	11.19		Chg			0.08			14.06	2.26
MTD	11.13	2							13.70	2.23
YTD	10.3	5					15.23	2.47		
Per	Bid	Off	er		Mid		Chg		Spread	Ratio
Jun 24	10.45	10.	60		10.53		0.15		15.23	2.45
Jul 24	10.00	10.	40		10.20		0.00		15.80	2.55
Aug 24	10.50	10.	90		10.70		0.00		15.80	2.48
Q3 24	10.40	10.	80		10.60		0.00		15.65	2.48
Q4 24	10.75	11.	25		11.00		0.00		16.00	2.45
Cal 25	10.00	10.	75		10.38		0.00		12.38	2.19
Cal 26	8.75	9.7	' 5		9.25		0.00	.'	11.60	2.25

Capesize C7								
Spot		12.88		Chg		0.09		
MTD		12.82						
YTD		13.22						
Pe	er	Bid	Of	fer		Mid	Chg	
Jun	24	12.00	13.25		12.63		0.00	
Jul	24	11.75	12.	.75	1	2.25	0.00	
Aug	24	12.50	13.	.50	1	3.00	0.00	
Q3	24	13.30	14.	.25	1	3.78	0.00	
Q4	24	14.00	14.	.80	1	4.40	0.00	
Cal	25	12.50	13.	50		3.00	0.00	
Cal	26	11.00	12.	.50	1	1.75	0.00	
Cal	27	0.00	0.0	00		0.00	0.00	



Panama	Panamax P1A							
Spot	10300	Chg	-48					
MTD	10394							
YTD	14566							
Panama	Panamax 2A							
Spot	23964	Chg	-22					
MTD	24017							
YTD	25609							
Panama	Panamax 3A							
Spot	17135	Chg	120					
MTD	17050							
YTD	14873							

Spot Price Source: Baltic Page 2 of 2