

Capesize & Panamax FFA Daily Report

London +44 20 7090 1120 - info@freightinvestor.com | Singapore +65 6535 5189 - info@freightinvestor.asia Shanghai +86 21 6335 4002 | Dubai +971 4 4493900

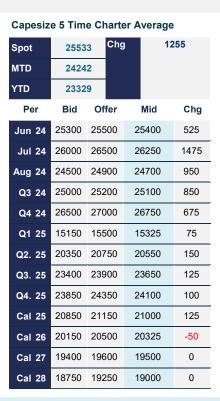
20 June 2024

Capesize Commentary

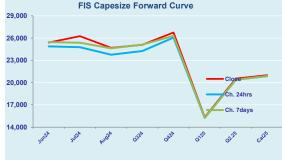
Some late buying interest last night continued into the morning session with first trades on July at 25750 (+1000 over BFA). Q3 was paid 24750 and 24900 before surging in the afternoon with 25400 getting paid in decent volume. June was paid up to a high of 25500, July traded size at 26500, Sept traded 25000 and Q4 at 27000. Offers crept back in on close with July and q3 offered lower. Have a great evening.

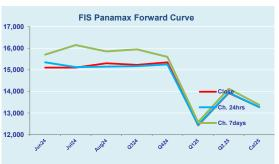
Panamax Commentary

A firming cape market but floundering Pmx index made for another static range bound days trading, however despite this we saw good volume changing hands as again across the curve. July traded in some size inside \$15000-15200 and Q3 saw good volume trading inside \$15100-15300 and Q4 traded \$15200-15400 with the Q3 V Q4 spread slipping further to \$-200 in good volume. Further out there was little change with Cal25 and Cal26 trading \$13250 and \$12550 respectively. We closed with the curve looking fairly well balanced at current levels as we near the end of the week.









Page 1 of 2

Disclaimer: The information provided in this communication is not intended for retail clients. It is general in nature only and does not constitute advice or an offer to sell, or the solicitation of an offer to purchase any swap or other financial instruments, nor constitute any recommendation on our part. The information has been prepared without considering your investment objectives, financial situation, or knowledge and experience. This material is not a research report and is not intended as such. FIS is not responsible for any trading decisions taken based on this communication. Trading swaps and over-the-counter derivatives, exchange-traded derivatives, and options involve substantial risk and are not suitable for all investors. You are advised to perform an independent investigation to determine whether a transaction is suitable for you. No part of this material may be copied or duplicated in any form by any means or redistributed without our prior written consent. Freight Investor Services Ltd (FIS) is authorised and regulated by the Financial Conduct Authority (FRN: 211452) and is a member of the National Futures Association ("NFA"). Freight Investor Services PTE Ltd ('FIS PTE') is a private limited company, incorporated and registered in Singapore with company number 200603922G, and has subsidiary offices in India and Shanghai. Freight Investor Solutions DMCC ('FIS DMCC') is a private limited company, incorporated and registered in Dubai with company number DMCC1225. Further information about FIS including the location of its offices can be found on our website at www.freightinvestorservices.com

FIS

Capesize & Panamax FFA Daily Report

London +44 20 7090 1120 - info@freightinvestor.com | Singapore +65 6535 5189 - info@freightinvestor.asia Shanghai +86 21 6335 4002 | Dubai +971 4 4493900

20 June 2024

Capesize C3

Spot	27.3	4	Chg		0.80		
MTD	25.99	9					
YTD	25.6	5					
Per	Bid	Of	fer		Mid	Chg	
Jun 24	25.75	26	.50	2	26.13	0.00	
Jul 24	26.50	27	.00 2		26.75	1.55	
Aug 24	26.25	27	27.25		26.75	0.50	
Q3 24	26.25	27	.25 2		26.75	0.75	
Q4 24	27.00	28	.00 2		27.50	0.75	
Cal 25	22.50	23	.50 2		23.00	0.50	
Cal 26	20.25	21	.00	2	20.63	0.00	

Capesize C5

Spot	11.0	3	Chg	0.	0.39		16.31	2.48
MTD	10.8	4					15.15	2.40
YTD	10.3	9					15.26	2.47
Per	Bid	Off	er	Mid	Chg		Spread	Ratio
Jun 24	10.80	11.	00	10.90	0.20		15.23	2.40
Jul 24	10.20	10.	40	10.30	0.25		16.45	2.60
Aug 24	10.40	10.	85	10.63	0.13		16.13	2.52
Q3 24	10.00	10.	30	10.15	0.13		16.60	2.64
Q4 24	10.75	11.	15	10.95	0.05		16.55	2.51
Cal 25	10.10	10.	75	10.43	0.05		12.58	2.21
Cal 26	8.75	9.7	75	9.25	0.00		11.38	2.23

Spread Ratio

Capesize C7

Cap	Oupesize O1						
Sp	ot	12.3	12.31		ng	0.03	
МТ	D	12.5	5				
ΥT	D	13.1	5				
Pe	er	Bid	Of	fer		Mid	Chg
Jun	24	12.00	13.	.25	1	2.63	0.00
Jul	24	11.75	12.	.75	1	2.25	0.00
Aug	24	12.50	13.	.50	1	3.00	0.00
Q3	24	13.30	14.	.25	1	3.78	0.00
Q4	24	14.00	14.	.80	1	4.40	0.00
Cal	25	12.50	13.	.50	1	3.00	0.00
Cal	26	11.00	12	.50	1	1.75	0.00
Cal	27	0.00	0.0	00		0.00	0.00

Panamax P6

Spot	18414		Chg		-709	
MTD	1869	4				
YTD	1764	3				
Per	Bid	Of	fer		Mid	Chg
Jun 24	18500	190	000	1	8750	0
Jul 24	19000	19500		1	9250	0
Aug 24	19000	19500		1	9250	0
Q3 24	18250	18750		18500		0
Q4 24	17000	17500		1	7250	0

Panamax P1A

Spot	15290	Chg	-505
MTD	13113		
YTD	14500		

Panamax 2A

Spot	27781	Chg	-274
MTD	25937		
YTD	25688		

Panamax 3A

Spot	15900	Chg	-384
MTD	16894		
YTD	15056		

Spot Price Source: Baltic Page 2 of 2