

## **Capesize & Panamax FFA Daily Report**

London +44 20 7090 1120 - info@freightinvestor.com | Singapore +65 6535 5189 - info@freightinvestor.asia Shanghai +86 21 6335 4002 | Dubai +971 4 4493900

#### 24 June 2024

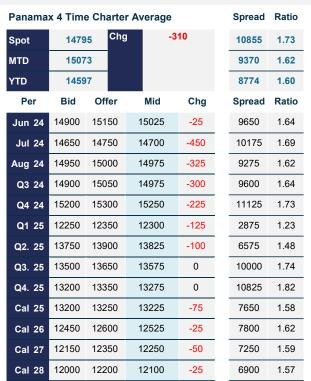
#### Capesize Commentary

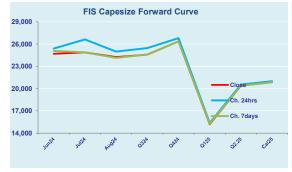
Weakness in capes this week with the first trade here on July at \$25500 (-850) before selling down to a low of \$24700 in the evening session, finding a floor at this level before thinning out a bit. Aug+Sept was trading \$24250 and \$24500. Q3 was trading \$24500 and Q4 at \$26400. Spreads saw July vs Aug trading \$800, Aug vs Sept trading -\$500 and Q3 vs Q4 at -\$1900. A slow start to the week. Have a great evening.

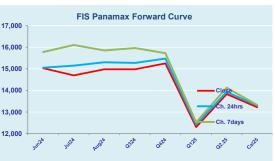
#### Panamax Commentary

It was a range-bound day for the Panamax futures market, with prompt months dropping by \$300-\$400. Losses on the further back months were marginal, with Cal25 slipping \$70 from the last close. Have a good evening.









Page 1 of 2

Disclaimer: The information provided in this communication is not intended for retail clients. It is general in nature only and does not constitute advice or an offer to sell, or the solicitation of an offer to purchase any swap or other financial instruments, nor constitute any recommendation on our part. The information has been prepared without considering your investment objectives, financial situation, or knowledge and experience. This material is not a research report and is not intended as such. FIS is not responsible for any trading decisions taken based on this communication. Trading swaps and over-the-counter derivatives, exchange-traded derivatives, and options involve substantial risk and are not suitable for all investors. You are advised to perform an independent investigation to determine whether a transaction is suitable for you. No part of this material may be copied or duplicated in any form by any means or redistributed without our prior written consent. Freight Investor Services Ltd (FIS) is authorised and regulated by the Financial Conduct Authority (FRN: 211452) and is a member of the National Futures Association ("NFA"). Freight Investor Services PTE Ltd ('FIS PTE') is a private limited company, incorporated and registered in Singapore with company number 200603922G, and has subsidiary offices in India and Shanghai. Freight Investor Solutions DMCC ('FIS DMCC') is a private limited company, incorporated and registered in Dubai with company number DMCC1225. Further information about FIS including the location of its offices can be found on our website at www.freightinvestorservices.com

# FIS

## Capesize & Panamax FFA Daily Report

London +44 20 7090 1120 - info@freightinvestor.com | Singapore +65 6535 5189 - info@freightinvestor.asia Shanghai +86 21 6335 4002 | Dubai +971 4 4493900

#### 24 June 2024

#### Capesize C3

Spot	27.29	9	Chg		-0.09		
MTD	26.10	6					
YTD	25.68	8					
Per	Bid	Of	fer		Mid	Chg	
Jun 24	25.75	26	.50	2	26.13	0.00	
Jul 24	26.50	27.	.25 2		26.88	0.00	
Aug 24	26.25	27.	.25 2		26.75	0.00	
Q3 24	26.25	27.	.25 2		26.75	0.00	
Q4 24	27.00	28.	.00	2	27.50	0.00	
Cal 25	22.50	23.	.50 2		23.00	0.00	
Cal 26	20.25	21.	.00 2		20.63	0.00	

### Capesize C5

Spot	10.7	5 C	hg	-0.35		16.55	2.54
MTD	10.8	5				15.31	2.41
YTD	10.4	0				15.28	2.47
Per	Bid	Offer		Mid	Chg	Spread	Ratio
Jun 24	10.80	11.00		10.90	0.00	15.23	2.40
Jul 24	9.90	10.15		10.03	-0.28	16.85	2.68
Aug 24	10.20	10.60		10.40	-0.23	16.35	2.57
Q3 24	9.90	10.15		10.03	-0.13	16.73	2.67
Q4 24	10.60	11.00		10.80	-0.15	16.70	2.55
Cal 25	10.00	10.75		10.38	-0.05	12.63	2.22
Cal 26	8.75	9.75		9.25	0.00	11.38	2.23

Spread Ratio

#### Capesize C7

Capesize C1							
Sp	ot	12.63	3	Chg		-0.04	
МТ	D	12.50	6				
ΥT	D	13.14	1				
Pe	er	Bid	Of	fer		Mid	Chg
Jun	24	12.00	13.	.25	1	2.63	0.00
Jul	24	11.75	12.	.75	1	2.25	0.00
Aug	24	12.50	13.50		1	3.00	0.00
Q3	24	13.30	14.	.25	1	3.78	0.00
Q4	24	14.00	14.	.80	1	4.40	0.00
Cal	25	12.50	13.	.50	1	3.00	0.00
Cal	26	11.00	12	.50	1	1.75	0.00
Cal	27	0.00	0.0	00		0.00	0.00

#### Panamax P6

Spot	17700		Chg		-312	
MTD	1858	18589				
YTD	1764	6				
Per	Bid	Offer			Mid	Chg
Jun 24	18500	19000		18750		0
Jul 24	19000	19500		1	9250	0
Aug 24	19000	198	19500		9250	0
Q3 24	18250	187	18750		8500	0
Q4 24	17000	17500		1	7250	0

Panamax P1A

Spot	14525	Chg	-365
MTD	13313		
YTD	14504		

#### Panamax 2A

Spot	27230	Chg	-302
MTD	26118		
YTD	25716		

### Panamax 3A

Spot	15154	Chg	-338
MTD	16698		
YTD	15060		

Spot Price Source: Baltic Page 2 of 2