Capesize & Panamax FFA Daily Report

London +44 20 7090 1120 - info@freightinvestor.com | Singapore +65 6535 5189 - info@freightinvestor.asia Shanghai +86 21 6335 4002 | Dubai +971 4 4493900

27 June 2024

Capesize Commentary

A very strong open and a bust Asian morning session with first trade in July at \$27500 (+\$750) and Aug paid \$25800 and \$26000. Q3 traded at \$26500. Cape Sep trades \$26100 Q3 and Q4 printing \$15500 and \$15900 highs respectively, and then \$25800 later on. July was paid up to a high of \$28000. The rally struggled to sustain post index with the afternoon seeing prompt selling. July sold back down to \$27000 in size. Q3 sold \$26250 and offer on. Cal25 was paid up at \$21900 and \$22000 but offered over in line with the prompts. Q4 was sold \$27700 and \$27600. Have a good evening.

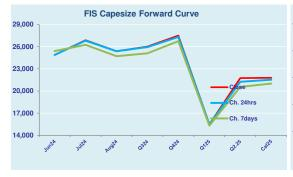
Panamax Commentary

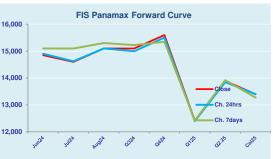
Early trading saw rates gapping up on the back of a the bullish cape opening with July chased up to \$14900 and while cal25 ticked up to \$13500. Mid morning saw the early fizz settling down as rates began to correct giving back some of the earlier gains. Despite the rate of decline on the index slowing a turn around on capes saw us coming under further pressure and by the close saw us finishing the only marginally higher, albeit with sellers looking to repeat last making over a cautious close. July traded back down to \$14650, Q3 and Q4 traded back to \$15200 and \$15700 respectively and Cal25 printed \$13500.

Capesize 5 Time Charter Average

Capesize 5 Time Charter Average							
Spot	2795	4 C	hg	1872			
MTD	2473	3					
YTD	2344	1					
Per	Bid	Offe	r	Mid	Chg		
Jun 24	24650	2510	2	4875	0		
Jul 24	26750	2700	2	6875	75		
Aug 24	25250	2550	2	5375	0		
Q3 24	25850	2615	2	6000	50		
Q4 24	27400	2760	0 2	7500	200		
Q1 25	15250	1575	0 1	5500	0		
Q2. 25	21500	2200	2	1750	500		
Q3. 25	24500	2500	2	4750	250		
Q4. 25	24750	2525	2	5000	250		
Cal 25	21700	2190	2	1800	275		
Cal 26	20850	2125	2	1050	225		
Cal 27	19900	2035) 2	0125	200		
Cal 28	19250	1950	0 1	9375	0		

Panamax 4 Time Charter Average Spread Ratio								
Spot	1371	1 Cho	Chg -102			14243	2.04	
MTD	1489	3				9839	1.66	
YTD	1458	1				8860	1.61	
Per	Bid	Offer	Mid	Chg		Spread	Ratio	
Jun 24	14700	15000	14850	-50		10025	1.68	
Jul 24	14500	14700	14600	-25		12275	1.84	
Aug 24	15000	15200	15100	0		10275	1.68	
Q3 24	15000	15200	15100	100		10900	1.72	
Q4 24	15500	15700	15600	100		11900	1.76	
Q1 25	12350	12500	12425	25		3075	1.25	
Q2. 25	13800	14000	13900	50		7850	1.56	
Q3. 25	13700	13850	13775	200		10975	1.80	
Q4. 25	13300	13450	13375	100		11625	1.87	
Cal 25	13350	13450	13400	0		8400	1.63	
Cal 26	12500	12650	12575	50	_	8475	1.67	
Cal 27	12250	12450	12350	100	_	7775	1.63	
Cal 28	12000	12200	12100	0		7275	1.60	
					•			





Disclaimer: The information provided in this communication is not intended for retail clients. It is general in nature only and does not constitute advice or an offer to sell, or the solicitation of an offer to purchase any swap or other financial instruments, nor constitute any recommendation on our part. The information has been prepared without considering your investment objectives, financial situation, or knowledge and experience. This material is not a research report and is not intended as such. FIS is not responsible for any trading decisions taken based on this communication. Trading swaps and over-thecounter derivatives, exchange-traded derivatives, and options involve substantial risk and are not suitable for all investors. You are advised to perform an independent investigation to determine whether a transaction is suitable for you. No part of this material may be copied or duplicated in any form by any means or redistributed without our prior written consent. Freight Investor Services Ltd (FIS) is authorised and regulated by the Financial Conduct Authority (FRN: 211452) and is a member of the National Futures Association ("NFA"). Freight Investor Services PTE Ltd ('FIS PTE') is a private limited company, incorporated and registered in Singapore with company number 200603922G, and has subsidiary offices in India and Shanghai. Freight Investor Solutions DMCC ('FIS DMCC') is a private limited company, incorporated and registered in Dubai with company number DMCC1225. Further information about FIS including the location of its offices can be found on our website at www.freightinvestorservices.com

FIS

Capesize & Panamax FFA Daily Report

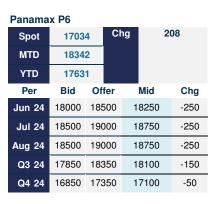
London +44 20 7090 1120 - info@freightinvestor.com | Singapore +65 6535 5189 - info@freightinvestor.asia Shanghai +86 21 6335 4002 | Dubai +971 4 4493900

27 June 2024

Capesize C3 Chg 0.81 Spot 28.82 MTD 26.44 25.74 YTD Per Bid Offer Mid Chg 25.75 26.50 26.13 0.00 Jun 24 26.50 27.25 26.88 0.00 Jul 24 Aug 24 26.25 27.25 26.75 0.00 Q3 24 26.25 27.25 26.75 0.00 Q4 24 27.00 27.50 28.00 0.00 Cal 25 22.50 23.50 23.00 0.00 Cal 26 20.25 21.00 20.63 0.00

Capesize C5								Spread	Ratio
Spot	11.33		Cl	ng	0.73		17.49	2.54	
MTD	10.8	3					15.61	2.44	
YTD	10.4	1					15.33	2.47	
Per	Bid	Off	er		Mid		Chg	Spread	Ratio
Jun 24	10.80	11.	00		10.90	(0.00	15.23	2.40
Jul 24	10.45	10.	60		10.53	(0.17	16.35	2.55
Aug 24	10.50	10.	75		10.63	(0.00	16.13	2.52
Q3 24	10.35	10.	55		10.45	(0.20	16.30	2.56
Q4 24	11.00	11.	50	•	11.25		0.05	16.25	2.44
Cal 25	10.40	11.	40		10.90	(0.15	12.10	2.11
Cal 26	8.75	9.7	'5		9.25	(0.00	11.38	2.23

Capesize C7							
Spot		13.36		Chg		0.41	
MTD		12.62					
ΥT	D	13.13	3				
Pe	er	Bid	Of	fer		Mid	Chg
Jun	24	12.00	13.	.25	1	2.63	0.00
Jul	24	11.75	12.	.75	1	2.25	0.00
Aug	24	12.50	13.	.50	1	3.00	0.00
Q3	24	13.30	14.	.25	1	3.78	0.00
Q4	24	14.00	14.	.80	1	14.40	0.00
Cal	25	12.50	13.	.50	1	13.00	0.00
Cal	26	11.00	12.	.50	1	1.75	0.00
Cal	27	0.00	0.0	00		0.00	0.00



Panamax P1A						
Spot	13325	Chg	-310			
MTD	13367					
YTD	14483					
Panama	x 2A					
Spot	25977	Chg	-246			
MTD	26148					
YTD	25730					
Panamax 3A						
Spot	13531	Chg	-222			
MTD	16259					

Spot Price Source: Baltic Page 2 of 2

15032

YTD