EMISSIONS | OIL | FERROUS | FREIGHT | AGRI | METALS | ENERGY | PHYSICAL FREIGHT |

FIS

Fuel Oil Daily Morning Report

London +44 20 7090 1134 - info@freightinvestor.com | Singapore +65 6535 5189 - info@freightinvestor.asia | Shanghai +86 21 63012568

Oil and Energy Market News

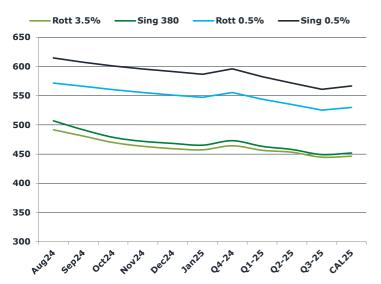
Crude is drifting slightly lower this morning, with Sep24 Brent futures down from yesterday's settlement of \$87.34/bbl. The market rallied yesterday to a daily high of \$87.39/bbl after the EIA reported a large and unexpected US crude inventory draw of almost 10 million barrels. There has been partial evacuation of some oil platforms in the path of Hurricane Beryl.

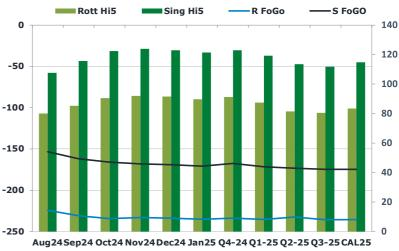
Brent failed to break through the high of the week with upside limited by concern for US demand after weaker than forecast US employment and business data.

04 July 2024

Brent

	86.59	Barges 3.5 %	Sing 380cst	Rott 0.5%	Sing 0.5%	Sing Hi5
	Aug24	491.60	506.85	571.60	614.50	108
	Sep24	480.85	491.60	566.10	607.25	116
	Oct24	469.85	478.60	560.35	601.00	122
	Nov24	463.35	471.85	555.35	595.75	124
	Dec24	459.35	468.35	550.85	591.25	123
	Jan25	457.35	465.35	547.10	586.75	121
	Q4-24	464.25	473.00	555.50	596.00	123
	Q1-25	456.50	463.25	544.00	582.50	119
	Q2-25	453.25	458.00	534.75	571.50	114
	Q3-25	444.75	449.25	525.25	561.00	112
I	CAL25	446.50	451.75	530.00	566.50	115





Fuel Oil Market News

The early APAC morning session was quiet on S380, we only saw 3kt of the Sep24 380 sold at

-7.95/bbl crack equivalent level. The VLSFO was a bit choppy on the directions, with Chinese selling Sep but then starting to buy oct at \$10.25/bbl - \$10.35/bbl crack equivalent.

The Front end HSFO EW is rallying this morning, with Aug24 trading last at \$15.25/mt – up four dollars from yesterday.

	Rott GOFO	Sing GOFO	R FoGo	S FoGO	Rott Hi5
Aug24	304.26	261.26	-224.25	-153.50	80
Sep24	316.25	277.63	-231.00	-162.00	85
Oct24	324.86	288.76	-234.25	-166.25	91
Nov24	325.04	292.16	-233.00	-168.25	92
Dec24	325.19	292.16	-233.75	-169.25	92
Jan25	324.65	292.48	-235.00	-171.00	90
Q4-24	325.00	290.63	-233.75	-167.75	91
Q1-25	322.75	291.06	-235.25	-171.75	88
Q2-25	313.75	287.00	-232.25	-173.50	82
Q3-25	316.25	286.44	-235.75	-174.75	81
CAL25	319.00	289.53	-235.50	-174.75	84

EMISSIONS | OIL | FERROUS | FREIGHT | AGRI | METALS | ENERGY | PHYSICAL FREIGHT |

FIS Fuel Oil Daily Morning Report

London +44 20 7090 1134 - info@freightinvestor.com | Singapore +65 6535 5189 - info@freightinvestor.asia | Shanghai +86 21 63012568

04 July 2024

TIME SPREADS FUEL

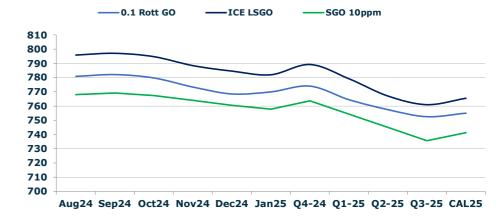
_				
	Barges 3.5	S 380	Rott 0.5%	Sing 0.5%
Aug24/Sep24	10.75	15.25	5.50	7.25
Sep24/Oct24	11.00	13.00	5.75	6.25
Oct24/Nov24	6.50	6.75	5.00	5.25
Nov24/Dec24	4.00	3.50	4.50	4.50
Dec24/Jan25	2.00	3.00	3.75	4.50
				_
Q4-24/Q1-25	7.75	9.75	11.50	13.50
Q1-25/Q2-25	3.25	5.25	9.25	11.00
Q2-25/Q3-25	8.50	8.75	9.50	10.50
CAL25/CAL26	20.50	20.50	31.0	35.25
EW CDDE VD				

GASOIL CURVES

	Rott 0.1	SGO 10ppm	ICE GO
Aug24	780.9	768.1	795.9
Sep24	782.1	769.2	797.1
Oct24	779.7	767.4	794.7
Nov24	773.4	764.0	788.4
Dec24	768.5	760.5	784.5
Jan25	770.0	757.8	782.0
Q4-24	774.0	763.6	789.3
Q1-25	764.5	754.3	779.3
Q2-25	757.5	745.0	767.0
Q3-25	752.5	735.7	761.0
CAL25	755.0	741.3	765.5

EW SPREAD

	EW380	EW0.5%
	111	
Aug24	15.25	42.90
Sep24	10.75	41.15
Oct24	8.75	40.65
Nov24	8.50	40.40
Dec24	9.00	40.40
Jan25	8.00	39.65
Q4-24	8.75	40.50
Q1-25	6.75	38.50
Q2-25	4.75	36.75
Q3-25	4.50	35.75
CAL25	4.25	36.50



Contact US:

Luke Longhurst Email: lukel@freightinvestor.com Mobile: (+44) 7966 968761

Jessie Deng

Email: jessied@freightinvestor.com

Mobile: (+86) 13524516743

Ricky Forman

Email: rickyf@freightinvestor.com

Mobile: (+44) 7868 708719

Jarryd Smith

Email: jarryds@freightinvestor.com

Mobile: (+65) 8798 4987

Sam Twyford

Email: samt@freightinvestor.com

Mobile: (+44) 7729 118643

Min Bao

Email: minb@freightinvestor.com

Mobile: (+65) 9785 4627

Archie Smith

Email: archies@freightinvestor.com

Mobile: (+44) 7355 020663

The information provided in this communication is not intended for retail clients. It is general in nature only and does not constitute advice or an offer to sell, or the solicitation of an offer to purchase any swap or other financial instruments, nor constitute any recommendation on our part. The information has been prepared without considering your investment objectives, financial situation, or knowledge and experience. This material is not a research report and is not intended as such. FIS is not responsible for any trading decisions taken based on this communication. Trading swaps and over-the-counter derivatives, exchange-traded derivatives, and options involve substantial risk and are not suitable for all investors. You are advised to perform an independent investigation to determine whether a transaction is suitable for you. No part of this material may be copied or duplicated in any form by any means or redistributed without our prior written consent. Freight Investor Services Ltd (FIS) is authorised and regulated by the Financial Conduct Authority (FRN: 211452) and is a member of the National Futures Association ("NFA"). Freight Investor Services PTE Ltd ("FIS PTE") is a private limited company, incorporated and registered in Singapore with company number 200603922G, and has subsidiary offices in India and Shanghai. Freight Investor Solutions DMCC ("FIS DMCC") is a private limited company, incorporated and registered in Dubai with company number DMCC1225. Further information about FIS including the location of its offices can be found on our website at freightinvestorservices.com