EMISSIONS | OIL | FERROUS | FREIGHT | AGRI | METALS | ENERGY | PHYSICAL FREIGHT |

## FIS

### **Fuel Oil Daily Evening Report**

London +44 20 7090 1134 - info@freightinvestor.com | Singapore +65 6535 5189 - info@freightinvestor.asia | Shanghai +86 21 63012568

### 04 July 2024

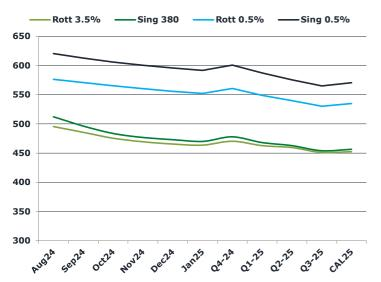
### Oil and Energy Market News

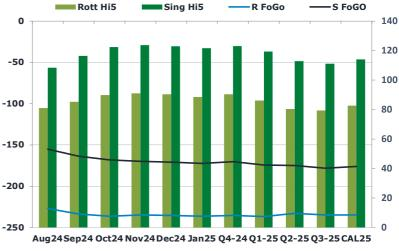
Crude has been rangebound in today's session, with front Brent futures trading around 0.25% higher on the day as European close nears. Yesterday's large drawback in US crude inventories remains supportive to prices.

Hurricane Beryl's reclassification to a tropical storm means we won't see any long-term significant production outages according to Senior Energy Trader Rebecca Babin at CIBC Private Wealth.

### **Brent**

	87.48	Barges 3.5 %	Sing 380cst	Rott 0.5%	Sing 0.5%	Sing Hi5
	Aug24	495.30	512.05	576.25	620.35	108
	Sep24	485.55	496.30	570.75	612.60	116
	Oct24	475.55	483.55	565.25	605.85	122
	Nov24	469.30	476.80	560.25	600.35	124
	Dec24	465.55	473.05	555.75	595.85	123
	Jan25	463.55	470.05	552.00	591.60	122
	Q4-24	470.25	477.75	560.50	600.75	123
	Q1-25	462.75	468.00	548.75	587.25	119
	Q2-25	459.50	462.75	539.75	575.50	113
	Q3-25	451.00	454.00	530.25	565.00	111
	CAL25	452.50	456.50	535.00	570.50	114





# Fuel Oil Market News Sing VLSFO cracks are stronger on the day whilst Rotterdam VLSFO cracks are marginally softer. The focal point of the fue

VLSFO cracks are stronger on the day whilst Rotterdam VLSFO cracks are marginally softer. The focal point of the fuel market today has been the HSFO EW, which has soared almost six dollars from yesterday's settlement, in the front Au24 contract. August is historically a month of high demand in the Middle East for Sing 380cst in power generation.

	Rott GOFO	Sing GOFO	R FoGo	S FoGO	Rott Hi5
Aug24	308.06	263.56	-227.00	-155.25	81
Sep24	318.67	279.98	-233.50	-163.75	85
Oct24	326.01	290.65	-236.25	-168.25	90
Nov24	325.67	293.45	-234.75	-170.00	91
Dec24	325.41	293.70	-235.25	-171.00	90
Jan25	324.75	294.02	-236.25	-172.50	88
Q4-24	325.50	293.33	-235.25	-170.25	90
Q1-25	322.75	293.76	-236.75	-174.50	86
Q2-25	313.00	287.84	-232.75	-175.00	80
Q3-25	314.00	289.14	-234.75	-178.25	79
CAL25	317.25	290.36	-234.75	-176.25	83

EMISSIONS | OIL | FERROUS | FREIGHT | AGRI | METALS | ENERGY | PHYSICAL FREIGHT |

## FIS Fuel Oil Daily Evening Report

London +44 20 7090 1134 - info@freightinvestor.com | Singapore +65 6535 5189 - info@freightinvestor.asia | Shanghai +86 21 63012568

### 04 July 2024

#### **TIME SPREADS FUEL**

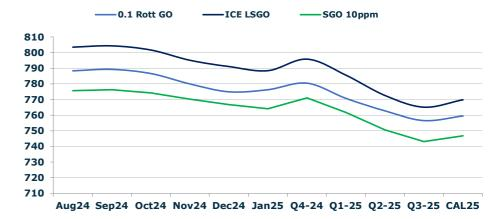
	Barges 3.5	S 380	Rott 0.5%	Sing 0.5%
Aug24/Sep24	9.75	15.75	5.50	7.75
Sep24/Oct24	10.00	12.75	5.50	6.75
Oct24/Nov24	6.25	6.75	5.00	5.50
Nov24/Dec24	3.75	3.75	4.50	4.50
Dec24/Jan25	2.00	3.00	3.75	4.25
				-
Q4-24/Q1-25	7.50	9.75	11.75	13.50
Q1-25/Q2-25	3.25	5.25	9.00	11.75
Q2-25/Q3-25	8.50	8.75	9.50	10.50
CAL25/CAL26	20.50	20.50	30.0	34.50
EW SDDEVD			•	

#### **GASOIL CURVES**

	Rott 0.1	SGO 10ppm	ICE GO
Aug24	788.4	775.6	803.4
Sep24	789.2	776.3	804.2
Oct24	786.6	774.2	801.6
Nov24	780.0	770.3	795.0
Dec24	775.0	766.7	791.0
Jan25	776.3	764.1	788.3
Q4-24	780.5	771.1	795.8
Q1-25	770.8	761.8	785.5
Q2-25	762.8	750.6	772.5
Q3-25	756.5	743.1	765.0
CAL25	759.5	746.9	769.8

#### **EW SPREAD**

	EW380	EW0.5%
Aug24	16.75	44.10
Sep24	10.75	41.85
Oct24	8.00	40.60
Nov24	7.50	40.10
Dec24	7.50	40.10
Jan25	6.50	39.60
Q4-24	7.50	40.25
Q1-25	5.25	38.50
Q2-25	3.25	35.75
Q3-25	3.00	34.75
CAL25	4.25	35.50



### Contact US:

Luke Longhurst Email: lukel@freightinvestor.com Mobile: (+44) 7966 968761

Jessie Deng

Email: jessied@freightinvestor.com

Mobile: (+86) 13524516743

**Ricky Forman** 

Email: rickyf@freightinvestor.com

Mobile: (+44) 7868 708719

Jarryd Smith

Email: jarryds@freightinvestor.com

Mobile: (+65) 8798 4987

Sam Twyford

Email: samt@freightinvestor.com

Mobile: (+44) 7729 118643

Min Bao

Email: minb@freightinvestor.com

Mobile: (+65) 9785 4627

Archie Smith

Email: archies@freightinvestor.com

Mobile: (+44) 7355 020663

The information provided in this communication is not intended for retail clients. It is general in nature only and does not constitute advice or an offer to sell, or the solicitation of an offer to purchase any swap or other financial instruments, nor constitute any recommendation on our part. The information has been prepared without considering your investment objectives, financial situation, or knowledge and experience. This material is not a research report and is not intended as such. FIS is not responsible for any trading decisions taken based on this communication. Trading swaps and over-the-counter derivatives, exchange-traded derivatives, and options involve substantial risk and are not suitable for all investors. You are advised to perform an independent investigation to determine whether a transaction is suitable for you. No part of this material may be copied or duplicated in any form by any means or redistributed without our prior written consent. Freight Investor Services Ltd (FIS) is authorised and regulated by the Financial Conduct Authority (FRN: 211452) and is a member of the National Futures Association ("NFA"). Freight Investor Services PTE Ltd ("FIS PTE") is a private limited company, incorporated and registered in Singapore with company number 200603922G, and has subsidiary offices in India and Shanghai. Freight Investor Solutions DMCC ("FIS DMCC") is a private limited company, incorporated and registered in Dubai with company number DMCC1225. Further information about FIS including the location of its offices can be found on our website at freightinvestorservices.com