FIS

Fuel Oil Daily Morning Report

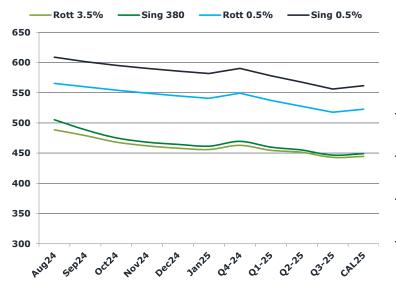
London +44 20 7090 1134 - info@freightinvestor.com | Singapore +65 6535 5189 - info@freightinvestor.asia | Shanghai +86 21 63012568

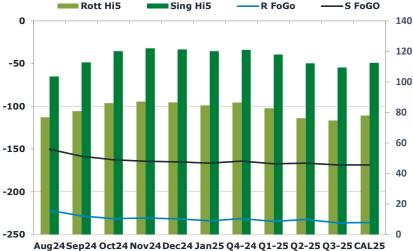
08 July 2024 Brent

Oil and Energy Market News

Beryl has been downgraded to a tropical storm after making landfall near Matagorda, Texas as a Category 1 hurricane. U.S. crude oil futures fell Monday (\$85.90) as traders monitored the impact of Tropical Storm Beryl on Gulf Coast refining, production and export infrastructure.

85.78	Barges 3.5 %	Sing 380cst	Rott 0.5%	Sing 0.5%	Sing Hi5
Aug24	488.35	505.10	565.20	608.70	104
Sep24	478.85	488.35	559.70	601.20	113
Oct24	468.10	475.10	554.20	595.20	120
Nov24	461.85	468.10	548.95	590.20	122
Dec24	458.10	464.35	544.70	585.70	121
Jan25	455.85	461.35	540.45	581.45	120
Q4-24	462.75	469.25	549.25	590.25	121
Q1-25	454.50	459.75	537.25	577.75	118
Q2-25	451.25	455.00	527.50	567.25	112
Q3-25	442.75	446.50	517.50	556.00	110
CAL25	444.50	449.00	522.50	561.50	113





Fuel Oil Market News

LS prompt spreads had been trading within a 25c range throughout the day albeit on lower than average volumes. HS spreads did tick up 75c around midday witht he Aug/Sep spread closing @ 17.00 on the european close.

	Rott GOFO	Sing GOFO	R FoGo	S FoGO	Rott Hi5
Aug24	298.63	253.88	-221.75	-150.25	77
Sep24	309.04	271.23	-228.25	-158.50	81
Oct24	317.55	282.62	-231.50	-162.50	86
Nov24	317.93	286.26	-230.75	-164.25	87
Dec24	318.36	286.36	-231.75	-165.00	87
Jan25	318.58	286.61	-234.00	-166.50	85
Q4-24	318.00	285.06	-231.50	-164.00	87
Q1-25	317.50	285.25	-234.75	-167.25	83
Q2-25	308.75	278.83	-232.50	-166.50	76
Q3-25	311.25	278.01	-236.50	-168.50	75

CAL25	314.00	281.10	-236.00	-168.50

| EMISSIONS | OIL | FERROUS | FREIGHT | AGRI | METALS | ENERGY | PHYSICAL FREIGHT |

FIS

Fuel Oil Daily Morning Report

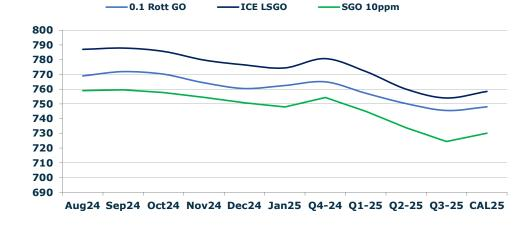
London +44 20 7090 1134 - info@freightinvestor.com | Singapore +65 6535 5189 - info@freightinvestor.asia | Shanghai +86 21 63012568

08 July 2024

TIME SPREADS FUEL

	Barges 3.5	S 380	Rott 0.5%	Sing 0.5%
Aug24/Sep24	9.50	16.75	5.50	7.50
Sep24/Oct24	10.75	13.25	5.50	6.00
Oct24/Nov24	6.25	7.00	5.25	5.00
Nov24/Dec24	3.75	3.75	4.25	4.50
Dec24/Jan25	2.25	3.00	4.25	4.25
Q4-24/Q1-25	8.25	9.50	12.00	12.50
Q1-25/Q2-25	3.25	4.75	9.75	10.50
Q2-25/Q3-25	8.50	8.50	10.00	11.25
CAL25/CAL26	21.50	20.00	24.8	27.50
EW SPREAD				

	EW380	EW0.5%
Aug24	16.75	43.50
Sep24	9.50	41.50
Oct24	7.00	41.00
Nov24	6.25	41.25
Dec24	6.25	41.00
Jan25	5.50	41.00
Q4-24	6.50	41.00
Q1-25	5.25	40.50
Q2-25	3.75	39.75
Q3-25	3.75	38.50
CAL25	2.50	39.00



Contact US:

Luke Longhurst Email: lukel@freightinvestor.com Mobile: (+44) 7966 968761

Jessie Deng

Email: jessied@freightinvestor.com

Mobile: (+86) 13524516743

Ricky Forman

Email: rickyf@freightinvestor.com Mobile: (+44) 7868 708719

Jarryd Smith

Email: jarryds@freightinvestor.com

Mobile: (+65) 8798 4987

Sam Twyford Email: samt@freightinvestor.com Mobile: (+44) 7729 118643

Min Bao Email: minb@freightinvestor.com

Mobile: (+65) 9785 4627

Archie Smith

Email: archies@freightinvestor.com Mobile: (+44) 7355 020663

GASOIL CURVES

	Rott 0.1	SGO 10ppm	ICE GO
Aug24	769.0	759.0	787.0
Sep24	771.9	759.6	787.9
Oct24	770.1	757.7	785.6
Nov24	764.3	754.4	779.8
Dec24	760.5	750.7	776.5
Jan25	762.4	748.0	774.4
Q4-24	765.0	754.3	780.8
Q1-25	757.3	745.0	772.0
Q2-25	750.3	733.8	760.0
Q3-25	745.5	724.5	754.0
CAL25	748.0	730.1	758.5

78

The information provided in this communication is not intended for retail clients. It is general in nature only and does not constitute advice or an offer to sell, or the solicitation of an offer to purchase any swap or other financial instruments, nor constitute any recommendation on our part. The information has been prepared without considering your investment objectives, financial situation, or knowledge and experience. This material is not a research report and is not intended as such. FIS is not responsible for any trading decisions taken based on this communication. Trading swaps and over-the-counter derivatives, exchange-traded derivatives, and options involve substantial risk and are not suitable for all investors. You are advised to perform an independent investigation to determine whether a transaction is suitable for you. No part of this material may be copied or duplicated in any form by any means or redistributed without our prior written consent. Freight Investor Services Ltd (FIS) is authorised and regulated by the Financial Conduct Authority (FRN: 211452) and is a member of the National Futures Association ("NFA"). Freight Investor Services PTE Ltd (FIS PTE') is a private limited company, incorporated and registered in Singapore with company number 200603922G, and has subsidiary offices in India and Shanghai. Freight Investor Solutions DMCC (FIS DMCC') is a private limited company, incorporated and registered in Dubai with company number DMCC1225. Further information about FIS including the location of its offices can be found on our website at freightinvestorservices.com