EMISSIONS | OIL | FERROUS | FREIGHT | AGRI | METALS | ENERGY | PHYSICAL FREIGHT |

# FIS

## **Fuel Oil Daily Morning Report**

London +44 20 7090 1134 - info@freightinvestor.com | Singapore +65 6535 5189 - info@freightinvestor.asia | Shanghai +86 21 63012568

## \_\_\_\_\_ 23 July 2024

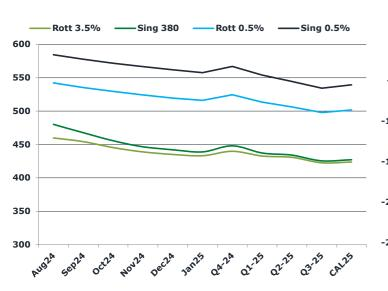
## Oil and Energy Market News

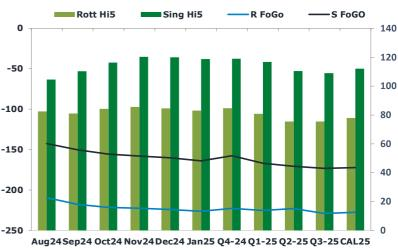
Oil prices are little changed this morning, after Sep24 Brent futures settled last night at \$82.40/bbl. The benchmark has fallen from a high of \$85.81/bbl on July 18. Concern for future global demand and returning OPEC+ supply from October are weighing against Q3 tightness and geopolitical and weather-related supply risks.

The market also keeps an eye on the US political situation – a Trump victory would have the influence to move markets.

## **Brent**

82.52	Barges 3.5 %	Sing 380cst	Rott 0.5%	Sing 0.5%	Sing Hi5
Aug24	459.85	480.10	542.40	584.60	105
Sep24	454.35	467.60	535.40	577.85	110
Oct24	445.35	455.60	529.65	571.85	116
Nov24	438.85	446.60	524.40	566.85	120
Dec24	435.10	442.10	519.65	562.10	120
Jan25	433.10	438.85	516.15	557.60	119
Q4-24	439.75	448.00	524.50	567.00	119
Q1-25	432.75	437.25	513.50	554.00	117
Q2-25	430.75	434.00	506.25	544.50	111
Q3-25	422.50	425.50	498.00	534.50	109
CAL25	423.75	427.25	501.75	539.25	112





## Fuel Oil Market News The Asia morning session has been very mixed

The Asia morning session has been very mixed, S380 in Sep sold at -\$7.6/bbl and -\$7.4/bbl crack equivalent and later in the session they bought some at -\$7.35/bbl crack level. There was also some selling in the Nov. On the VLSFO, the early Asian interest was more on the sell side, with Aug sold at \$10.3/bbl and Sep sold at \$10.05/bbl crack equivalent levels.

Sing 380cst spreads are on the rise, with the Aug24/Sep24 contract trading last at \$13.00/mt - \$1.50 up on the day.

	Rott GOFO	Sing GOFO	R FoGo	S FoGO	Rott Hi5
Aug24	291.97	246.97	-209.50	-142.50	83
Sep24	298.84	260.43	-217.75	-150.25	81
Oct24	305.80	271.76	-221.50	-155.50	84
Nov24	308.13	278.30	-222.50	-158.00	86
Dec24	308.81	280.12	-224.25	-160.00	85
Jan25	309.28	282.78	-226.25	-164.00	83
Q4-24	307.50	276.51	-222.75	-157.50	85
Q1-25	306.00	283.54	-225.25	-166.75	81
Q2-25	298.50	281.20	-223.00	-170.75	76
Q3-25	304.50	282.25	-229.00	-173.25	76
CAL25	305.50	284.23	-227.50	-172.25	78
CAL 26	313.50	282.15	0.00	-180.75	75

EMISSIONS | OIL | FERROUS | FREIGHT | AGRI | METALS | ENERGY | PHYSICAL FREIGHT |

## 23 July 2024

### **TIME SPREADS FUEL**

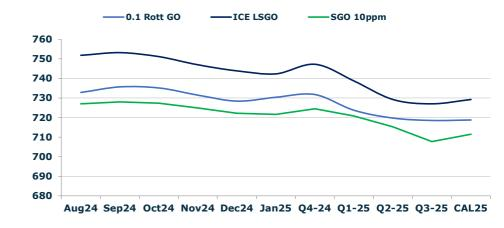
	Barges 3.5	S 380	Rott 0.5%	Sing 0.5%
Aug24/Sep24	5.50	12.50	7.00	6.75
Sep24/Oct24	9.00	12.00	5.75	6.00
Oct24/Nov24	6.50	9.00	5.25	5.00
Nov24/Dec24	3.75	4.50	4.75	4.75
Dec24/Jan25	2.00	3.25	3.50	4.50
				_
Q4-24/Q1-25	7.00	10.75	11.00	13.00
Q1-25/Q2-25	2.00	3.25	7.25	9.50
Q2-25/Q3-25	8.25	8.50	8.25	10.00
CAL25/CAL26	22.75	24.00	25.8	34.50

### **GASOIL CURVES**

	Rott 0.1	SGO 10ppm	ICE GO
Aug24	732.8	727.1	751.8
Sep24	735.7	728.0	753.2
Oct24	735.2	727.4	751.2
Nov24	731.5	724.9	747.0
Dec24	728.4	722.2	743.9
Jan25	730.4	721.6	742.4
Q4-24	731.8	724.5	747.3
Q1-25	723.8	720.8	738.8
Q2-25	719.8	715.2	729.3
Q3-25	718.5	707.8	727.0
CAL25	718.8	711.5	729.3

### **EW SPREAD**

_		
	EW380	EW0.5%
Aug24	20.25	42.20
Sep24	13.25	42.45
Oct24	10.25	42.20
Nov24	7.75	42.45
Dec24	7.00	42.45
Jan25	5.75	41.45
Q4-24	8.25	42.50
Q1-25	4.50	40.50
Q2-25	3.25	38.25
Q3-25	3.00	36.50
CAL25	7.00	37.50
0 / / / / / / / / / / / / / / / / / / /		



### Contact US:

Luke Longhurst

Email: lukel@freightinvestor.com Mobile: (+44) 7966 968761

Jessie Deng

Email: jessied@freightinvestor.com

**Mobile:** (+86) 13524516743

**Ricky Forman** 

Email: rickyf@freightinvestor.com

Mobile: (+44) 7868 708719

**Jarryd Smith** 

Email: jarryds@freightinvestor.com

Mobile: (+65) 8798 4987

Sam Twyford

Email: samt@freightinvestor.com

Mobile: (+44) 7729 118643

Min Bao

Email: minb@freightinvestor.com

Mobile: (+65) 9785 4627

Archie Smith

Email: archies@freightinvestor.com

Mobile: (+44) 7355 020663

The information provided in this communication is not intended for retail clients. It is general in nature only and does not constitute advice or an offer to sell, or the solicitation of an offer to purchase any swap or other financial instruments, nor constitute any recommendation on our part. The information has been prepared without considering your investment objectives, financial situation, or knowledge and experience. This material is not a research report and is not intended as such. FIS is not responsible for any trading decisions taken based on this communication. Trading swaps and over-the-counter derivatives, exchange-traded derivatives, and options involve substantial risk and are not suitable for all investors. You are advised to perform an independent investigation to determine whether a transaction is suitable for you. No part of this material may be copied or duplicated in any form by any means or redistributed without our prior written consent. Freight Investor Services Ltd (FIS) is authorised and regulated by the Financial Conduct Authority (FRN: 211452) and is a member of the National Futures Association ("NFA"). Freight Investor Services PTE Ltd ("FIS PTE") is a private limited company, incorporated and registered in Singapore with company number 200603922G, and has subsidiary offices in India and Shanghai. Freight Investor Solutions DMCC ("FIS DMCC") is a private limited company, incorporated and registered in Dubai with company number DMCC1225. Further information about FIS including the location of its offices can be found on our website at freightinvestorservices.com