EMISSIONS | OIL | FERROUS | FREIGHT | AGRI | METALS | ENERGY | PHYSICAL FREIGHT |

# FIS

# **Fuel Oil Daily Morning Report**

London +44 20 7090 1134 - info@freightinvestor.com | Singapore +65 6535 5189 - info@freightinvestor.asia | Shanghai +86 21 63012568

# \_\_\_\_ 24 July 2024

## Oil and Energy Market News

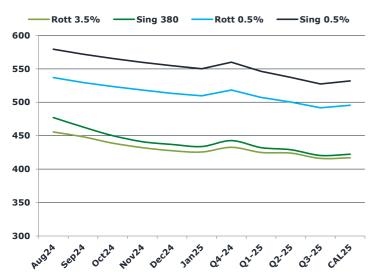
Crude markets have recovered slightly this morning, after front month Brent futures fell to the lowest since June 10 yesterday at \$80.51/bbl. The contract settled at \$81.01/bbl. Prompt spreads suggest a tightness in the near-term market as the last three weeks have showed a sharp drawdown in crude inventory in the US.

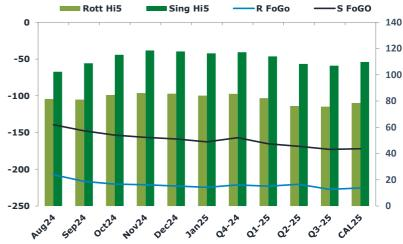
API weekly oil stock data from late yesterday according to Bloomberg.

Crude -3.86mbbl Cushing -1.58mbbl Gasoline -2.77mbbl Distillate -1.5mbbl

### **Brent**

81.39	Barges 3.5 %	Sing 380cst	Rott 0.5%	Sing 0.5%	Sing Hi5
Aug24	455.60	477.10	537.20	579.40	102
Sep24	448.35	463.10	529.45	571.90	109
Oct24	438.85	450.10	523.45	565.40	115
Nov24	432.10	441.10	518.20	559.65	119
Dec24	427.60	436.85	513.20	554.65	118
Jan25	425.60	433.85	509.70	550.15	116
Q4-24	432.75	442.75	518.25	560.00	117
Q1-25	425.00	432.25	507.25	546.25	114
Q2-25	424.00	429.00	500.25	537.25	108
Q3-25	416.00	420.50	491.75	527.50	107
CAL25	417.00	422.25	495.50	532.00	110





# Fuel Oil Market News

During the early morning APAC session, Asia were buyers of the HSFO 380cst flat price in Aug, Sep and Nov contracts. On the VLSFO, they were initially sellers of Oct but later turned buyers of Sep.

The fuel market feels bullish this morning, with cracks and spreads getting paid up across all specs. Front month VLSFO cracks are up 30 cents each, whilst both HSFO and VLSFO Sing spreads are up as much as 75 cents in the front.

	Rott GOFO	Sing GOFO	R FoGo	S FoGO	Rott Hi5
Aug24	288.88	241.63	-207.25	-139.25	82
Sep24	297.59	256.60	-216.50	-147.75	81
Oct24	304.80	268.78	-220.25	-153.50	85
Nov24	307.03	275.17	-221.00	-156.50	86
Dec24	308.31	276.59	-222.75	-158.75	86
Jan25	308.69	279.14	-224.50	-162.75	84
Q4-24	306.75	274.31	-221.25	-157.00	86
Q1-25	305.25	279.23	-223.00	-165.25	82
Q2-25	296.75	276.89	-220.50	-168.75	76
Q3-25	303.00	279.80	-227.25	-172.75	76
CAL25	304.00	281.78	-225.50	-172.00	79
CAL 26	313.50	279.70	0.00	-178.25	75

EMISSIONS | OIL | FERROUS | FREIGHT | AGRI | METALS | ENERGY | PHYSICAL FREIGHT |

# Tuel on Daily Morning Report

London +44 20 7090 1134 - info@freightinvestor.com | Singapore +65 6535 5189 - info@freightinvestor.asia | Shanghai +86 21 63012568

# 24 July 2024

## **TIME SPREADS FUEL**

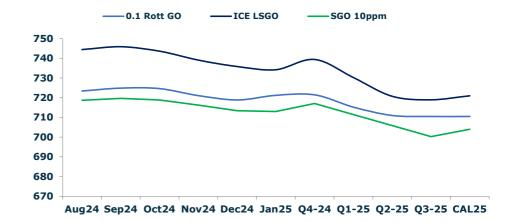
#### Rott 0.5% Barges 3.5 S 380 Sing 0.5% 7.25 Aug24/Sep24 14.00 7.75 7.50 Sep24/Oct24 9.50 13.00 6.00 6.50 5.25 Oct24/Nov24 6.75 9.00 5.75 Nov24/Dec24 4.50 4.25 5.00 5.00 3.50 4.50 Dec24/Jan25 2.00 3.00 11.00 7.75 10.50 13.75 Q4-24/Q1-25 Q1-25/Q2-25 1.00 3.25 7.00 9.00 8.00 8.50 Q2-25/Q3-25 8.50 9.75 CAL25/CAL26 22.75 24.00 26.3 32.25

#### **GASOIL CURVES**

	Rott 0.1	SGO 10ppm	ICE GO
Aug24	723.5	718.7	744.5
Sep24	724.9	719.7	745.9
Oct24	724.6	718.9	743.6
Nov24	721.1	716.3	739.1
Dec24	718.9	713.4	735.9
Jan25	721.3	713.0	734.3
Q4-24	721.5	717.1	739.5
Q1-25	715.3	711.5	730.3
Q2-25	711.0	705.9	720.8
Q3-25	710.5	700.3	719.0
CAL25	710.5	704.0	721.0

#### **EW SPREAD**

	EW380	EW0.5%
Aug24	21.50	42.20
Sep24	14.75	42.45
Oct24	11.25	41.95
Nov24	9.00	41.45
Dec24	9.25	41.45
Jan25	8.25	40.45
Q4-24	10.00	41.75
Q1-25	7.25	39.00
Q2-25	5.00	37.00
Q3-25	4.50	35.75
CAL25	7.00	36.50
0 1 110		•



#### **Contact US:**

**Luke Longhurst Email:** lukel@freightinvestor.com **Mobile:** (+44) 7966 968761

Jessie Deng

Email: jessied@freightinvestor.com

Mobile: (+86) 13524516743

**Ricky Forman** 

**Email:** rickyf@freightinvestor.com **Mobile:** (+44) 7868 708719

Jarryd Smith

Email: jarryds@freightinvestor.com

Mobile: (+65) 8798 4987

Sam Twyford

Email: samt@freightinvestor.com Mobile: (+44) 7729 118643

Min Bao

Email: minb@freightinvestor.com

Mobile: (+65) 9785 4627

**Archie Smith** 

Email: archies@freightinvestor.com

Mobile: (+44) 7355 020663

The information provided in this communication is not intended for retail clients. It is general in nature only and does not constitute advice or an offer to sell, or the solicitation of an offer to purchase any swap or other financial instruments, nor constitute any recommendation on our part. The information has been prepared without considering your investment objectives, financial situation, or knowledge and experience. This material is not a research report and is not intended as such. FIS is not responsible for any trading decisions taken based on this communication. Trading swaps and over-the-counter derivatives, exchange-traded derivatives, and options involve substantial risk and are not suitable for all investors. You are advised to perform an independent investigation to determine whether a transaction is suitable for you. No part of this material may be copied or duplicated in any form by any means or redistributed without our prior written consent. Freight Investor Services Ltd (FIS) is authorised and regulated by the Financial Conduct Authority (FRN: 211452) and is a member of the National Futures Association ("NFA"). Freight Investor Services PTE Ltd ('FIS PTE') is a private limited company, incorporated and registered in Singapore with company number 200603922G, and has subsidiary offices in India and Shanghai. Freight Investor Solutions DMCC ('FIS DMCC') is a private limited company, incorporated and registered in Dubai with company number DMCC1225. Further information about FIS including the location of its offices can be found on our website at freightinvestorservices.com