

## **Capesize & Panamax FFA Daily Report**

London +44 20 7090 1120 - info@freightinvestor.com | Singapore +65 6535 5189 - info@freightinvestor.asia Shanghai +86 21 6335 4002 | Dubai +971 4 4493900

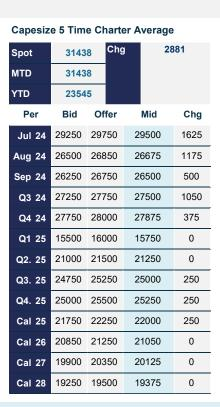
#### 01 July 2024

#### Capesize Commentary

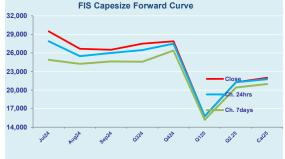
A strong opening to the week for the Cape market. Early morning trading saw bid support from prompt to differed. July and August traded up to \$29500 and \$26750 respectively with Q4 traded up to \$28000. Further out saw Cal25 trade up to \$22150 while the C5 July traded at \$11.00. Post index (+\$2881) saw rate come off slightly before the late evening push before close of play left us offered just off the day's highs.

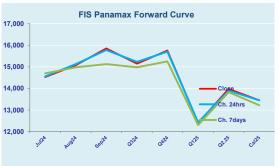
#### Panamax Commentary

A day of two halves for the Panamax market. Early trading saw the prompt find bid support as July and August traded up to \$14800 and \$15600 respectively. Further out saw Q4 trade up to \$15850 while the Cal25 traded at \$13450. Intraday trading ranges remained narrow as the day progressed with close of play leaving the market offered just off the days lows.









Page 1 of 2

Disclaimer: The information provided in this communication is not intended for retail clients. It is general in nature only and does not constitute advice or an offer to sell, or the solicitation of an offer to purchase any swap or other financial instruments, nor constitute any recommendation on our part. The information has been prepared without considering your investment objectives, financial situation, or knowledge and experience. This material is not a research report and is not intended as such. FIS is not responsible for any trading decisions taken based on this communication. Trading swaps and over-the-counter derivatives, exchange-traded derivatives, and options involve substantial risk and are not suitable for all investors. You are advised to perform an independent investigation to determine whether a transaction is suitable for you. No part of this material may be copied or duplicated in any form by any means or redistributed without our prior written consent. Freight Investor Services Ltd (FIS) is authorised and regulated by the Financial Conduct Authority (FRN: 211452) and is a member of the National Futures Association ("NFA"). Freight Investor Services PTE Ltd ('FIS PTE') is a private limited company, incorporated and registered in Singapore with company number 200603922G, and has subsidiary offices in India and Shanghai. Freight Investor Solutions DMCC ('FIS DMCC') is a private limited company, incorporated and registered in Dubai with company number DMCC1225. Further information about FIS including the location of its offices can be found on our website at www.freightinvestorservices.com

# FIS

## Capesize & Panamax FFA Daily Report

London +44 20 7090 1120 - info@freightinvestor.com | Singapore +65 6535 5189 - info@freightinvestor.asia Shanghai +86 21 6335 4002 | Dubai +971 4 4493900

## 01 July 2024

### Capesize C3

Spot	32.63	3	CI	ng	3.	43
MTD	32.63	3				
YTD	25.82	2				
Per	Bid	Of	fer		Mid	Chg
Jun 24	25.75	26	.50	2	26.13	0.00
Jul 24	26.50	27.	.25	2	26.88	0.00
Aug 24	26.25	27.	.25	2	26.75	0.00
Q3 24	26.25	27	.25	2	26.75	0.00
Q4 24	27.00	28.	.00	2	27.50	0.00
Cal 25	22.50	23.	.50	2	23.00	0.00
Cal 26	20.25	21.	.00	2	20.63	0.00

## Capesize C5

Spot	11.4	8	Ch	g	0.	.32		21.15	2.84
MTD	11.4	8						21.15	2.84
YTD	10.4	2						15.40	2.48
Per	Bid	Off	er		Mid	(	Chg	Spread	Ratio
Jun 24	10.95	11.	25	1	1.10	(	).20	15.03	2.35
Jul 24	10.45	10.	60	1	0.53	(	0.00	16.35	2.55
Aug 24	10.50	10.	75	1	0.63	(	0.00	16.13	2.52
Q3 24	10.35	10.	55	1	0.45	(	0.00	16.30	2.56
Q4 24	11.00	11.	50	1	1.25	(	0.00	16.25	2.44
Cal 25	10.40	11.	40	1	0.90	(	0.00	12.10	2.11
Cal 26	8.75	9.7	75		9.25	(	0.00	11.38	2.23

Spread Ratio

#### Capesize C7

Oapesize Oi							
Sp	ot	14.10	14.16		ng	0.48	
МТ	D	14.10	6				
ΥT	D	13.1	5				
Pe	er	Bid	Of	fer		Mid	Chg
Jun	24	12.00	13.	.25	1	2.63	0.00
Jul	24	11.75	12	.75	1	2.25	0.00
Aug	24	12.50	13.	.50	1	3.00	0.00
Q3	24	13.30	14.	.25	1	3.78	0.00
Q4	24	14.00	14.	.80	1	4.40	0.00
Cal	25	12.50	13.	.50	1	3.00	0.00
Cal	26	11.00	12	.50	1	1.75	0.00
Cal	27	0.00	0.0	00		0.00	0.00

#### Panamax P6

Spot	17266		CI	ng		61	
MTD	1726	17266					
YTD	1762	5					
Per	Bid	Of	fer		Mid	Ch	g
Jun 24	18000	185	500	1	8250	0	
Jul 24	18500	190	000	18750		0	
Aug 24	18500	190	000	18750		0	
Q3 24	17850	183	350	18100		0	
Q4 24	16850	173	350	17100		0	

#### Panamax P1A

Spot	12995	Chg	-165
MTD	12995		
YTD	14461		

### Panamax 2A

Spot	25597	Chg	-171
MTD	25597		
YTD	25729		

### Panamax 3A

Spot	13396	Chg	-42
MTD	13396		
YTD	15007		

Spot Price Source: Baltic Page 2 of 2