

Capesize & Panamax FFA Daily Report

London +44 20 7090 1120 - info@freightinvestor.com | Singapore +65 6535 5189 - info@freightinvestor.asia Shanghai +86 21 6335 4002 | Dubai +971 4 4493900

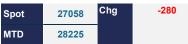
15 July 2024

Capesize Commentary

A quiet day on Capes with early offers pushing down the market in thin liquidity. First trade saw July sold at \$26500 (-\$600) and then \$26250 where good volume traded. Aug traded at \$24500 (-\$1100) before a mini bounce saw a few offers paid. Further out, Q4 traded at \$28000. The afternoon saw prompts drift lower with Aug sold \$24400, \$24350 and \$24250. A general lack of liquidity with buyers stepping in at the day's lows to stem any further decline. Have a great evening!

Panamax Commentary

A slow start to the week for the Panamax market. Monday saw the prompt lose ground on the front with July trading down to \$13800 while the August traded down to \$14850. Q4 however remained supported even after losing ground with \$15800 trading. August remained supported with the August vs September spread narrowing as the September remained bid between \$15550 and \$15700. The deferred saw Cal25 trade at \$13750. Close of play saw the market supported at the day's lows. Have a good evening.



Capesize 5 Time Charter Average

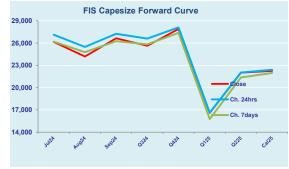
YTD	2386	6		
Per	Bid	Offer	Mid	Chg
Jul 24	26000	26300	26150	-975
Aug 24	24100	24300	24200	-1300
Sep 24	26500	26800	26650	-600
Q3 24	25500	25800	25650	-950
Q4 24	27800	28000	27900	-225
Q1 25	16400	16750	16575	-50
Q2 25	21750	22250	22000	-50
Q3. 25	25200	25500	25350	0
Q4. 25	25450	25750	25600	0
Cal 25	22000	22500	22250	-150
Cal 26	21000	21400	21200	0
Cal 27	20250	20350	20300	0
Cal 28	19350	19750	19550	0

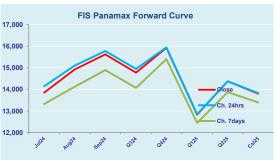
Panamax 4 Time Charter Average

Spot	1398	Cho	2′	14	13074		
MTD	1313	4			15091		
YTD	1445	7			9408		
Per	Bid	Offer	Mid	Chg	Spread		
Jul 24	13800	13900	13850	-300	12300		
Aug 24	14850	15000	14925	-175	9275		
Sep 24	15550	15700	15625	-150	11025		
Q3 24	14700	14850	14775	-175	10875		
Q4 24	15850	16000	15925	-25	11975		
Q1 25	12700	12950	12825	-25	3750		
Q2 25	14250	14500	14375	0	7625		
Q3. 25	14000	14350	14175	0	11175		
Q4. 25	13750	14000	13875	0	11725		
Cal 25	13700	13900	13800	-25	8450		
Cal 26	12650	12850	12750	0	8450		
Cal 27	12300	12500	12400	0	7900		
Cal 28	12000	12250	12125	0	7425		



	13074	1.93
	15091	2.15
	9408	1.65
g	Spread	Ratio
0	12300	1.89
5	9275	1.62
0	11025	1.71
5	10875	1.74
5	11975	1.75
5	3750	1.29
	7625	1.53
	11175	1.79
	11725	1.85
5	8450	1.61
	8450	1.66
	7900	1.64
	7425	1.61





Disclaimer: The information provided in this communication is not intended for retail clients. It is general in nature only and does not constitute advice or an offer to sell, or the solicitation of an offer to purchase any swap or other financial instruments, nor constitute any recommendation on our part. The information has been prepared without considering your investment objectives, financial situation, or knowledge and experience. This material is not a research report and is not intended as such. FIS is not responsible for any trading decisions taken based on this communication. Trading swaps and over-thecounter derivatives, exchange-traded derivatives, and options involve substantial risk and are not suitable for all investors. You are advised to perform an independent investigation to determine whether a transaction is suitable for you. No part of this material may be copied or duplicated in any form by any means or redistributed without our prior written consent. Freight Investor Services Ltd (FIS) is authorised and regulated by the Financial Conduct Authority (FRN: 211452) and is a member of the National Futures Association ("NFA"). Freight Investor Services PTE Ltd ('FIS PTE') is a private limited company, incorporated and registered in Singapore with company number 200603922G, and has subsidiary offices in India and Shanghai. Freight Investor Solutions DMCC ('FIS DMCC') is a private limited company, incorporated and registered in Dubai with company number DMCC1225. Further information about FIS including the location of its offices can be found on our website at www.freightinvestorservices.com

FIS

Capesize & Panamax FFA Daily Report

London +44 20 7090 1120 - info@freightinvestor.com | Singapore +65 6535 5189 - info@freightinvestor.asia Shanghai +86 21 6335 4002 | Dubai +971 4 4493900

15 July 2024

Capesize C3

Spot	26.78	3	Chg		-0.35	
MTD	28.7	1				
YTD	26.00	0				
Per	Bid	Of	fer		Mid	Chg
Jun 24	29.00	30.	.00	2	29.50	0.00
Jul 24	26.50	27.	.00	2	26.75	0.00
Aug 24	26.50	27.	.50	2	27.00	0.00
Q3 24	27.25	28.	.25	2	27.75	0.00
Q4 24	26.50	27.	.75	2	27.13	0.00
Cal 25	22.50	23.50		2	23.00	0.00
Cal 26	20.25	21.	.00	2	20.63	0.00

Capesize C5

Spot	9.89	С	hg -0	ng -0.13		16.89	2.71
MTD	10.5	2				18.19	2.73
YTD	10.4	2				15.58	2.49
Per	Bid	Offer	Mid	Chg		Spread	Ratio
Jun 24	10.45	10.50	10.48	0.00		19.03	2.82
Jul 24	10.00	10.20	10.10	-0.25		16.65	2.65
Aug 24	10.60	10.90	10.75	0.00		16.25	2.51
Q3 24	10.40	10.70	10.55	0.00		17.20	2.63
Q4 24	10.60	10.90	10.75	-0.13		16.38	2.52
Cal 25	10.40	11.40	10.90	0.00		12.10	2.11
Cal 26	8.75	9.75	9.25	0.00		11.38	2.23

Spread Ratio

Capesize C7

Capesize C1							
Sp	ot	14.51		Chg		-0.08	
МТ	D	14.32	2	2			
ΥT	D	13.24	1				
Pe	er	Bid	Of	fer		Mid	Chg
Jun	24	12.00	13.	.25	1	2.63	0.00
Jul	24	11.75	12.	.75	1	2.25	0.00
Aug	24	12.50	13.	.50	1	3.00	0.00
Q3	24	13.30	14.	.25	1	3.78	0.00
Q4	24	14.00	14.	.80	1	4.40	0.00
Cal	25	12.50	13.	.50	1	3.00	0.00
Cal	26	11.00	12	.50	1	1.75	0.00
Cal	27	0.00	0.0	00		0.00	0.00

Panamax P6

Spot	17405		CI	Chg		59	
MTD	1680	16805					
YTD	1756	1					
Per	Bid	Of	fer		Mid	Chg	
Jun 24	17000	17500		17250		0	
Jul 24	17500	18000		1	7750	0	
Aug 24	18000	18500		18250		0	
Q3 24	17500	18000		17750		0	
Q4 24	16850	173	350	1	7100	0	

Panamax P1A

Spot	13610	Chg	485
MTD	12046		
YTD	14276		

Panamax 2A

Spot	26509	Chg	391
MTD	24998		
YTD	25671		

Panamax 3A

Spot	13700	Chg	127
MTD	13238		
YTD	14876		

Spot Price Source: Baltic Page 2 of 2