

Capesize & Panamax FFA Daily Report

London +44 20 7090 1120 - info@freightinvestor.com | Singapore +65 6535 5189 - info@freightinvestor.asia Shanghai +86 21 6335 4002 | Dubai +971 4 4493900

26 July 2024

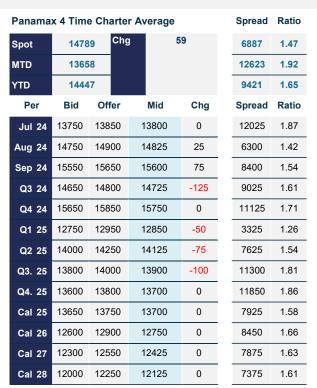
Capesize Commentary

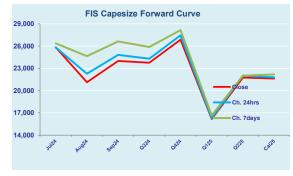
Early bid support quickly eroded buy short covering with levels found at the day's low. August traded in volume between \$21000 and \$21500 while Sep traded between \$24000 and \$24500. Q4 Cape lost ground trading down to \$26800 before finding support. Close of play saw the market offered just off the day's lows. Have a good weekend.

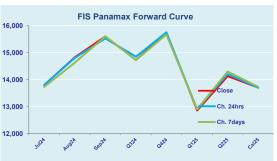
Panamax Commentary

Once again the Panamax saw little excitement. August and September saw rangebound activity trading in a \$300 range while the Q4 traded in a \$200 range. Further out saw the Cal25 traded down to \$13650. Close of play saw the market evenly weight off the days low. Have a good weekend.

Capesize 5 Time Charter Average 21676 Spot MTD 26281 YTD 23868 Per Bid Offer Mid Chg 25650 26000 25825 0 Jul 24 -1150 Aug 24 21000 21250 21125 Sep 24 23750 24250 24000 -825 Q3 24 23500 24000 23750 -559 26750 27000 26875 -575 Q4 24 Q1 25 16000 16350 16175 -125 21500 22000 21750 -250 Q2 25 25000 25400 25200 0 Q3. 25 Q4. 25 25450 25650 25550 0 21550 21700 21625 -175 Cal 25 Cal 26 21000 21400 21200 0 20100 20500 20300 **Cal 27** 0 Cal 28 19750 19250 19500 0







Page 1 of 2

Disclaimer: The information provided in this communication is not intended for retail clients. It is general in nature only and does not constitute advice or an offer to sell, or the solicitation of an offer to purchase any swap or other financial instruments, nor constitute any recommendation on our part. The information has been prepared without considering your investment objectives, financial situation, or knowledge and experience. This material is not a research report and is not intended as such. FIS is not responsible for any trading decisions taken based on this communication. Trading swaps and over-the-counter derivatives, exchange-traded derivatives, and options involve substantial risk and are not suitable for all investors. You are advised to perform an independent investigation to determine whether a transaction is suitable for you. No part of this material may be copied or duplicated in any form by any means or redistributed without our prior written consent. Freight Investor Services Ltd (FIS) is authorised and regulated by the Financial Conduct Authority (FRN: 211452) and is a member of the National Futures Association ("NFA"). Freight Investor Services PTE Ltd ('FIS PTE') is a private limited company, incorporated and registered in Singapore with company number 200603922G, and has subsidiary offices in India and Shanghai. Freight Investor Solutions DMCC ('FIS DMCC') is a private limited company, incorporated and registered in Dubai with company number DMCC1225. Further information about FIS including the location of its offices can be found on our website at www.freightinvestorservices.com

FIS

Capesize & Panamax FFA Daily Report

London +44 20 7090 1120 - info@freightinvestor.com | Singapore +65 6535 5189 - info@freightinvestor.asia Shanghai +86 21 6335 4002 | Dubai +971 4 4493900

26 July 2024

Capesize C3

Spot	24.69	9	Chg		-0.13	
MTD	27.2	7				
YTD	25.9	7				
Per	Bid	Of	fer		Mid	Chg
Jun 24	26.90	27.	.25	2	27.08	0.00
Jul 24	26.50	27.	27.00		26.75	0.00
Aug 24	26.50	27.50		2	27.00	0.00
Q3 24	27.25	28.25		2	27.75	0.00
Q4 24	26.50	27.	27.75		27.13	0.00
Cal 25	22.50	23.	23.50		23.00	0.00
Cal 26	20.25	21.00		2	20.63	0.00

Capesize C5

Spot	9.52	C	hg -0	-0.02		15.17	2.59	
MTD	10.0	4				17.23	2.72	
YTD	10.3	6				15.61	2.51	
Per	Bid	Offer	Mid	Chg		Spread	Ratio	
Jun 24	9.95	10.10	10.03	0.00		17.05	2.70	
Jul 24	9.70	9.75	9.73	0.00		17.03	2.75	
Aug 24	10.20	10.50	10.35	0.00		16.65	2.61	
Q3 24	9.95	10.10	10.03	0.00		17.73	2.77	
Q4 24	10.50	10.80	10.65	0.00		16.48	2.55	
Cal 25	8.75	9.25	9.00	0.00		14.00	2.56	
Cal 26	8.75	9.75	9.25	0.00		11.38	2.23	ĺ

Spread Ratio

Capesize C7

Capesize Ci							
Sp	ot	12.32	2 C		ng	-0.	.26
МТ	D	13.94	1				
ΥT	D	13.2	5				
Pe	er	Bid	Of	fer		Mid	Chg
Jun	24	12.00	13.	.25	1	12.63	0.00
Jul	24	11.75	12.	.75	1	12.25	0.00
Aug	24	12.50	13.50		1	13.00	0.00
Q3	24	13.30	14.	.25	1	13.78	0.00
Q4	24	14.00	14.	.80	1	14.40	0.00
Cal	25	12.50	13.	.50	1	13.00	0.00
Cal	26	11.00	12.	.50	1	11.75	0.00
Cal	27	0.00	0.0	00		0.00	0.00

Panamax P6

Spot	1733	5	Chg		13	
MTD	1690	2				
YTD	1752	8				
Per	Bid	Of	fer		Mid	Chg
Jun 24	17250	177	750	1	7500	0
Jul 24	17750	182	250	1	8000	0
Aug 24	18250	187	750 1		8500	0
Q3 24	17750	182	250		8000	0
Q4 24	17250	177	750	1	7500	0

Panamax P1A

Spot	16203	Chg	73
MTD	13376		
YTD	14321		

Panamax 2A

Spot	28070	Chg	138
MTD	26068		
YTD	25777		

Panamax 3A

Spot	13783	Chg	93
MTD	13436		
YTD	14801		

Spot Price Source: Baltic Page 2 of 2