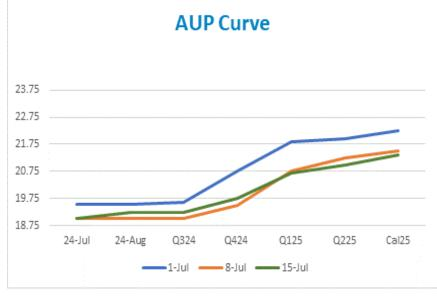
# **Aluminum Report**

Stamford +12033186598 | London +44 (0)2070901120 | Aluminium@freightinvestor.com | freightinvestorservices.com

# 15/07/2024



FIS AUP Curve					
Period	Bid	Offer	Midpoint		
24-Jul	18.75	19.25	19.00		
24-Aug	19.00	19.50	19.25		
Q324	19.00	19.50	19.25		
Q424	19.50	20.00	19.75		
2H24	19.25	19.75	19.50		
Q125	20.48	20.90	20.69		
Q225	20.75	21.25	21.00		
1H25	20.62	21.08	20.85		
Cal25	21.10	21.60	21.35		

## **Commentary:**

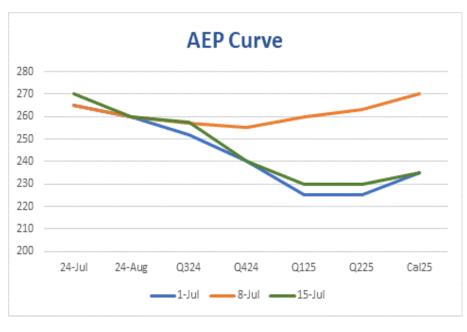
There was light trading today on the CME. In total, 750 tons of aluminum premium traded, all in EDP contracts. This activity occurred in a Q424 strip as well as an outright Oct24, both at 307. There was some AUP activity onscreen today, with Aug24 trading at 19.00 in 175 tons and Jan25 at 20.45 and 20.30 in 250 and 375 tons.

### Platts "Heards":

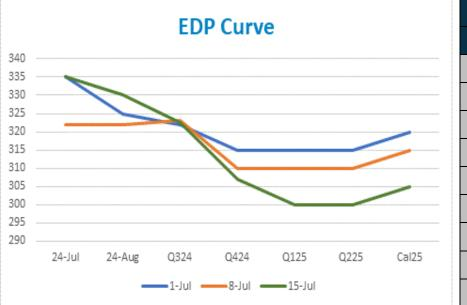
No "Heards" as of release of this report.

#### News:

Aluminum fell to a three-month low as production rose and economic growth slowed in China, the biggest market for the metal. Output climbed to a record high for a second straight month. Aluminum fell 0.8% to \$2,461 a ton on the LME as of 12:03 pm EST. (Source: Bloomberg)



FIS AEP Curve					
Period	Bid	Offer	Midpoint		
24-Jul	255	285	270		
24-Aug	245	275	260		
Q324	243	273	258		
Q424	225	255	240		
2H24	234	264	249		
Q125	215	245	230		
Q225	215	245	230		
1H25	215	245	230		
Cal25	220	250	235		



FIS EDP Curve					
Period	Bid	Offer	Midpoint		
24-Jul	320	350	335		
24-Aug	315	345	330		
Q324	308	338	323		
Q424	292	322	307		
2H24	300	330	315		
Q125	285	315	300		
Q225	285	315	300		
1H25	285	315	300		
Cal25	290	320	305		

Written by Hull Collins +12035178148 HullC@freightinvestor.com

The information provided in this communication is not intended for retail clients. It is general in nature only and does not constitute advice or an offer to sell, or the solicitation of an offer to purchase any swap or other financial instruments, nor constitute any recommendation on our part. The information has been prepared without considering your investment objectives, financial situation, or knowledge and experience. This material is not a research report and is not intended as such. FIS is not responsible for any trading decisions taken based on this communication. Trading swaps and over-the-counter derivatives, exchange-traded derivatives, and options involve substantial risk and are not suitable for all investors. You are advised to perform an independent investigation to determine whether a transaction is suitable for you. No part of this material may be copied or duplicated in any form by any means or redistributed without our prior written consent. Freight Investor Services Ltd (FIS) is a uthorised and regulated by the Financial Conduct Authority (FRN: 211452) and is a member of the National Futures Association ("NFA"). Freight Investor Services PTE Ltd ('FIS PTE') is a private limited company, incorporated and registered in Singapore with company number 200603922G, and has subsidiary offices in India and Shanghai. Freight Investor Solutions DMCC ('FIS DMCC') is a private limited company, incorporated and registered in Dubai with company number DMCC1225. Further information about FIS including the location of its offices can be found on our website at <u>freightinvestorservices.com</u>