FIS

# **Fuel Oil Daily Morning Report**

London +44 20 7090 1134 - info@freightinvestor.com | Singapore +65 6535 5189 - info@freightinvestor.asia | Shanghai +86 21 63012568

07 August 2024

Brent

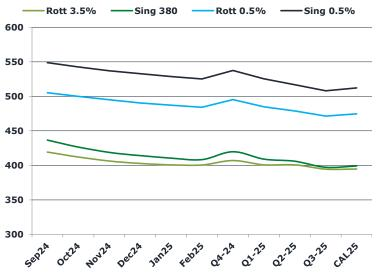
### Oil and Energy Market News

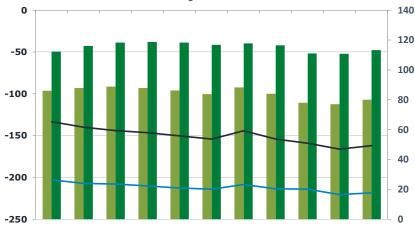
The US government's energy-tracking agency added to a chorus of concerns about falling demand for oil next year caused by an economic slowdown in China, the world's largest crude importer.

In futures markets, oil was steady after recovering from a global market rout as investors watched for a retaliatory strike from Iran on Israel.Prices.

Brent for October settlement was 0.3% higher at \$76.74 a barrel at 6 a.m. in London.WTI for September delivery gained 0.4% to \$73.49 a barrel.

Dient					
76.47	Barges 3.5 %	Sing 380cst	Rott 0.5%	Sing 0.5%	Sing Hi5
Sep24	419.30	436.55	505.35	548.85	112
Oct24	412.05	426.55	499.85	542.60	116
Nov24	406.30	418.80	495.10	537.10	118
Dec24	402.80	414.05	490.60	532.85	119
Jan25	400.80	410.55	487.10	528.85	118
Feb25	400.55	408.30	484.35	525.10	117
Q4-24	407.00	419.75	495.25	537.50	118
Q1-25	400.75	409.00	484.75	525.50	117
Q2-25	400.75	406.00	478.75	517.00	111
Q3-25	394.50	397.25	471.50	508.00	111
CAL25	394.75	399.00	474.75	512.25	113





Sing Hi5

Rott Hi5

R FoGo

-S FoGO

Sep24 Oct24 Nov24 Dec24 Jan25 Feb25 Q4-24 Q1-25 Q2-25 Q3-25 CAL25

	Rott GOFO	Sing GOFO	R FoGo	S FoGO	Rott Hi5
Sep24	289.12	245.62	-203.00	-133.25	86
Oct24	295.15	256.14	-207.25	-140.00	88
Nov24	296.87	262.26	-208.00	-144.00	89
Dec24	298.13	265.37	-210.25	-146.50	88
Jan25	299.06	268.87	-212.75	-150.50	86
Feb25	297.86	271.12	-214.00	-154.25	84
Q4-24	296.75	261.93	-208.50	-144.25	88
Q1-25	297.75	270.81	-213.75	-154.25	84
Q2-25	292.00	270.09	-214.00	-159.00	78
Q3-25	297.50	276.98	-220.50	-166.25	77
CAL25	298.50	275.23	-218.50	-162.00	80
CAL 26	305.25	281.55	0.00	-173.50	74

#### **Fuel Oil Market News**

Asia morning session we were sellers on S380, with September cracks being sold at -7.30 and -7.35 and January sold at -10.00.

Sing 0.5 we were also sellers with September crack being sold at 10.35 and the Oct crack sold at 9.75.

Liquidity on the HS/LS fuel oil spreads were very thin with no real movement from the previous days close.

| EMISSIONS | OIL | FERROUS | FREIGHT | AGRI | METALS | ENERGY | PHYSICAL FREIGHT |

# **FIS** Fuel Oil Daily Morning Report

London +44 20 7090 1134 - info@freightinvestor.com | Singapore +65 6535 5189 - info@freightinvestor.asia | Shanghai +86 21 63012568

### 07 August 2024

#### TIME SPREADS FUEL

		0.000	Rott 0.5%	
	Barges 3.5	S 380	Roll 0.5%	Sing 0.5%
Sep24/Oct24	7.25	10.00	5.50	6.25
Oct24/Nov24	5.75	7.75	4.75	5.50
Nov24/Dec24	3.50	4.75	4.50	4.25
Dec24/Jan25	2.00	3.50	3.50	4.00
Jan25/Feb25	0.25	2.25	2.75	3.75
Q4-24/Q1-25	6.25	10.75	10.50	12.00
Q1-25/Q2-25	0.00	3.00	6.00	6.00
Q2-25/Q3-25	6.25	8.75	7.25	9.00
CAL25/CAL26	15.00	17.50	21.0	22.75

#### **EW SPREAD**

	EW380	EW0.5%
Sep24	17.25	43.50
Oct24	14.50	42.75
Nov24	12.50	42.00
Dec24	11.25	42.25
Jan25	9.75	41.75
Feb25	7.75	40.75
Q4-24	12.75	42.25
Q1-25	8.25	40.75
Q2-25	5.25	38.25
Q3-25	2.75	36.50
CAL25	5.00	37.50

#### Contact US:

Luke Longhurst

Email: lukel@freightinvestor.com Mobile: (+44) 7966 968761

#### Jessie Deng

Email: jessied@freightinvestor.com Mobile: (+86) 13524516743

#### **Ricky Forman**

Email: rickyf@freightinvestor.com Mobile: (+44) 7868 708719

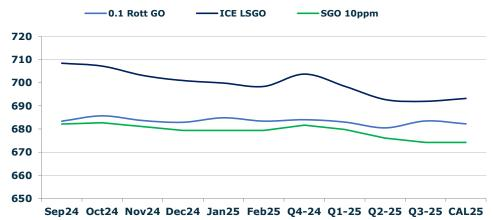
#### Jarryd Smith

Email: jarryds@freightinvestor.com Mobile: (+65) 8798 4987

## Rott

**GASOIL CURVES** 

	Rott 0.1	SGO 10ppm	ICE GO
Sep24	683.4	682.2	708.4
Oct24	685.7	682.7	707.2
Nov24	683.7	681.1	703.2
Dec24	682.9	679.4	700.9
Jan25	684.9	679.4	699.9
Feb25	683.4	679.4	698.4
Q4-24	684.0	681.7	703.8
Q1-25	683.0	679.8	698.5
Q2-25	680.5	676.1	692.8
Q3-25	683.5	674.2	692.0
CAL25	682.3	674.2	693.3



Sam Twyford Email: samt@freightinvestor.com Mobile: (+44) 7729 118643

#### Min Bao

Email: minb@freightinvestor.com Mobile: (+65) 9785 4627

#### Archie Smith Email: archies@freightinvestor.com Mobile: (+44) 7355 020663

The information provided in this communication is not intended for retail clients. It is general in nature only and does not constitute advice or an offer to sell, or the solicitation of an offer to purchase any swap or other financial instruments, nor constitute any recommendation on our part. The information has been prepared without considering your investment objectives, financial situation, or knowledge and experience. This material is not a research report and is not intended as such. FIS is not responsible for any trading decisions taken based on this communication. Trading swaps and over-the-counter derivatives, exchange-traded derivatives, and options involve substantial risk and are not suitable for all investors. You are advised to perform an independent investigation to determine whether a transaction is suitable for you. No part of this material may be copied or duplicated in any form by any means or redistributed without our prior written consent. Freight Investor Services PTE Ltd (FIS) is authorised and regulated by the Financial Conduct Authority (FRN: 211452) and is a member of the National Futures Association ("NFA"). Freight Investor Services PTE Ltd ('FIS PTE') is a private limited company, incorporated and registered in Singapore with company number 200603922G, and has subsidiary offices in India and Shanghai. Freight Investor Solutions DMCC ('FIS DMCC') is a private limited company, incorporated and registered in Dubai with company number DMCC1225. Further information about FIS including the location of its offices can be found on our website at freightinvestorservices.com