Fuel Oil Daily Morning Report

FIS

London +44 20 7090 1134 - info@freightinvestor.com | Singapore +65 6535 5189 - info@freightinvestor.asia | Shanghai +86 21 63012568

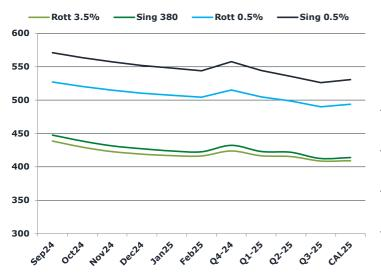
15 August 2024

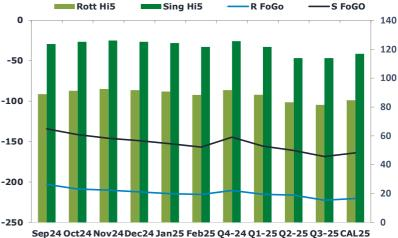
Oil and Energy Market News

Oil prices are moderately higher during APAC trading today, with front month Brent crude futures up 0.25% here, after falling on Wednesday due to an unexpected US inventory build and settling last night sub 80 at \$79.76/bbl. That being said, other details implied solid US demand. The USD index is off its intraday high to be flat.

There is a meeting to be held today to work out a possible Gaza truce.

Brent					
79.88	Barges 3.5 %	Sing 380cst	Rott 0.5%	Sing 0.5%	Sing Hi5
Sep24	438.35	447.60	527.25	571.10	124
Oct24	429.35	438.60	520.50	563.60	125
Nov24	422.60	431.35	515.00	557.35	126
Dec24	418.85	427.10	510.50	552.10	125
Jan25	416.60	423.85	507.27	548.10	124
Feb25	416.10	422.60	504.52	544.10	122
Q4-24	423.50	432.25	515.25	557.75	126
Q1-25	416.25	423.00	504.75	544.50	122
Q2-25	415.25	421.75	498.50	535.50	114
Q3-25	408.50	412.50	490.00	526.25	114
CAL25	409.00	414.00	493.75	530.75	117





Fuel Oil Market News

During the Asia early morning session, they were sellers in the HSFO, particularly in the Sep, Nov and Jan contracts. On the VLSFO, they sold the Sep at \$10.90/bbl crack equivalent level and bought the Nov at \$9.75/bbl crack level.

Sep Sing 0.5% crack is getting sold in the European open, trading last at \$10.75/bbl – 20 cents off on the day.

	Rott GOFO	Sing GOFO	R FoGo	S FoGO	Rott Hi5
Sep24	291.90	257.65	-203.00	-134.25	89
Oct24	299.92	266.35	-208.75	-141.25	91
Nov24	302.48	271.67	-210.00	-145.75	92
Dec24	303.98	273.90	-212.25	-149.00	92
Jan25	305.23	276.71	-214.50	-152.50	91
Feb25	304.04	278.25	-215.50	-156.75	88
Q4-24	302.25	269.91	-210.50	-144.50	92
Q1-25	303.75	277.30	-215.25	-155.75	89
Q2-25	299.50	274.83	-216.25	-161.00	83
Q3-25	304.00	282.21	-222.50	-168.50	82
CAL25	305.00	280.71	-220.25	-164.00	85
CAL 26	308.50	287.04	0.00	-176.00	77

Fuel Oil Daily Morning Report

London +44 20 7090 1134 - info@freightinvestor.com | Singapore +65 6535 5189 - info@freightinvestor.asia | Shanghai +86 21 63012568

15 August 2024

TIME SPREADS FUEL

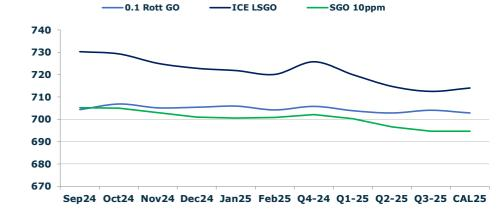
	Barges 3.5	S 380	Rott 0.5%	Sing 0.5%
Sep24/Oct24	9.00	9.00	6.75	7.50
Oct24/Nov24	6.75	7.25	5.50	6.25
Nov24/Dec24	3.75	4.25	4.50	5.25
Dec24/Jan25	2.25	3.25	3.23	4.00
Jan25/Feb25	0.50	1.25	2.75	4.00
Q4-24/Q1-25	7.25	9.25	10.50	13.25
Q1-25/Q2-25	1.00	1.25	6.25	6.25
Q2-25/Q3-25	6.75	9.25	8.50	9.25
CAL25/CAL26	15.00	17.50	22.8	23.25

GASOIL CURVES

	Rott 0.1	SGO 10ppm	ICE GO
Sep24	704.3	705.3	730.3
Oct24	706.8	705.0	729.3
Nov24	705.1	703.0	725.1
Dec24	705.3	701.0	722.8
Jan25	705.8	700.6	721.8
Feb25	704.1	700.9	720.1
Q4-24	705.8	702.2	725.8
Q1-25	703.8	700.3	720.0
Q2-25	702.8	696.6	714.8
Q3-25	704.0	694.7	712.5
CAL25	702.8	694.7	714.0

EW SPREAD

	EW380	EW0.5%
Sep24	9.25	43.85
Oct24	9.25	43.10
Nov24	8.75	42.35
Dec24	8.25	41.60
Jan25	7.25	40.83
Feb25	6.50	39.58
Q4-24	8.75	42.50
Q1-25	6.75	39.75
Q2-25	6.50	37.00
Q3-25	4.00	36.25
CAL25	5.25	37.00



Contact US:

Luke Longhurst Email: lukel@freightinvestor.com Mobile: (+44) 7966 968761

Ricky Forman

Email: rickyf@freightinvestor.com Mobile: (+44) 7868 708719

Jarryd Smith

Mobile: (+65) 8798 4987

Sam Twyford

Email: samt@freightinvestor.com Mobile: (+44) 7729 118643

Min Bao

Email: minb@freightinvestor.com Mobile: (+65) 9785 4627

Archie Smith

Email: archies@freightinvestor.com Mobile: (+44) 7355 020663

Jessie Deng Email: jessied@freightinvestor.com Mobile: (+86) 13524516743

Email: jarryds@freightinvestor.com

The information provided in this communication is not intended for retail clients. It is general in nature only and does not constitute advice or an offer to sell, or the solicitation of an offer to purchase any swap or other financial instruments, nor constitute any recommendation on our part. The information has been prepared without considering your investment objectives, financial situation, or knowledge and experience. This material is not a research report and is not intended as such. FIS is not responsible for any trading decisions taken based on this communication. Trading swaps and over-the-counter derivatives, exchange-traded derivatives, and options involve substantial risk and are not suitable for all investors. You are advised to perform an independent investigation to determine whether a transaction is suitable for you. No part of this material may be copied or duplicated in any form by any means or redistributed without our prior written consent. Freight Investor Services Ltd (FIS) is authorised and regulated by the Financial Conduct Authority (FRN: 211452) and is a member of the National Futures Association ("NFA"). Freight Investor Services PTE Ltd ('FIS PTE') is a private limited company, incorporated and registered in Singapore with company number 200603922G, and has subsidiary offices in India and Shanghai. Freight Investor Solutions DMCC ('FIS DMCC') is a private limited company, incorporated and registered in Dubai with company number DMCC1225. Further information about FIS including the location of its offices can be found on our website at freightinvestorservices.com