EMISSIONS | OIL | FERROUS | FREIGHT | AGRI | METALS | ENERGY | PHYSICAL FREIGHT |

FIS

Fuel Oil Daily Morning Report

London +44 20 7090 1134 - info@freightinvestor.com | Singapore +65 6535 5189 - info@freightinvestor.asia | Shanghai +86 21 63012568

21 August 2024

Oil and Energy Market News

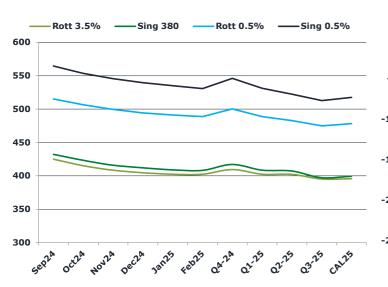
Front month crude futures are holding steady this morning, with the Brent having settled last night at \$77.20/bbl. Prices have been coming softer this week amid easing Middle East risk sentiment and with ongoing uncertainty surrounding future China and US demand growth leading to risk of a future supply surplus. The risk premium on oil has been predominantly unwound on hopes of a Gaza ceasefire deal and with no retaliatory strike by Iran so far.

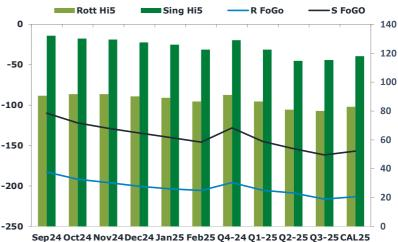
API weekly oil stock data from late yesterday according to Bloomberg.

Crude +0.347bbl Cushing -0.648mbbl Gasoline -1.043mbbl Distillate -2.247mbbl

Brent

77.05	Barges 3.5 %	Sing 380cst	Rott 0.5%	Sing 0.5%	Sing Hi5
Sep24	424.70	432.20	515.20	564.40	132
Oct24	414.95	423.20	506.45	553.40	130
Nov24	408.20	415.95	499.70	545.40	129
Dec24	404.45	411.95	494.45	539.40	127
Jan25	402.20	408.95	491.20	534.90	126
Feb25	402.20	408.20	488.70	530.65	122
Q4-24	409.25	417.00	500.25	546.00	129
Q1-25	402.25	408.50	488.75	531.00	123
Q2-25	402.00	407.25	482.75	522.00	115
Q3-25	395.00	397.25	475.00	512.50	115
CAL25	395.50	399.25	478.25	517.25	118





After an aggressive rally in the VLSFO market structure yesterday, it seems to be cooling off in this morning's trade, with front spreads and cracks in the Sing 0.5% weaker. The Sep crack is 35 cents lower than settlement, trading last at \$12.40/bbl. The front Sep24/Oct24 spread has fallen 75 cents from yesterday.

Fuel Oil Market News

	Rott GOFO	Sing GOFO	R FoGo	S FoGO	Rott Hi5
Sep24	273.39	242.14	-183.00	-110.00	91
Oct24	283.32	252.11	-191.75	-122.00	92
Nov24	287.55	258.54	-196.00	-129.00	92
Dec24	290.43	262.02	-200.50	-134.50	90
Jan25	292.68	266.21	-203.75	-140.25	89
Feb25	291.95	268.15	-205.50	-145.75	87
Q4-24	287.00	257.23	-196.00	-128.25	91
Q1-25	291.75	267.59	-205.25	-145.00	87
Q2-25	289.50	268.84	-208.75	-154.00	81
Q3-25	296.25	276.98	-216.25	-161.75	80
CAL25	296.00	274.98	-213.25	-157.00	83
CAL 26	305.50	281.30	0.00	-170.25	79

EMISSIONS | OIL | FERROUS | FREIGHT | AGRI | METALS | ENERGY | PHYSICAL FREIGHT |

FIS

Fuel Oil Daily Morning Report

London +44 20 7090 1134 - info@freightinvestor.com | Singapore +65 6535 5189 - info@freightinvestor.asia | Shanghai +86 21 63012568

21 August 2024

TIME SPREADS FUEL

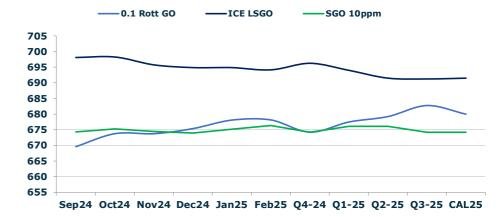
_				
	Barges 3.5	S 380	Rott 0.5%	Sing 0.5%
Sep24/Oct24	9.75	9.00	8.75	11.00
Oct24/Nov24	6.75	7.25	6.75	8.00
Nov24/Dec24	3.75	4.00	5.25	6.00
Dec24/Jan25	2.25	3.00	3.25	4.50
Jan25/Feb25	0.00	0.75	2.50	4.25
				_
Q4-24/Q1-25	7.00	8.50	11.50	15.00
Q1-25/Q2-25	0.25	1.25	6.00	9.00
Q2-25/Q3-25	7.00	10.00	7.75	9.50
CAL25/CAL26	17.00	17.50	20.8	24.50
EW CDDE VD				

GASOIL CURVES

	Rott 0.1	SGO 10ppm	ICE GO
Sep24	669.6	674.3	698.1
Oct24	673.8	675.3	698.3
Nov24	673.8	674.5	695.8
Dec24	675.4	674.0	694.9
Jan25	678.1	675.2	694.9
Feb25	678.1	676.4	694.1
Q4-24	674.3	674.2	696.3
Q1-25	677.5	676.1	694.0
Q2-25	679.3	676.1	691.5
Q3-25	682.8	674.2	691.3
CAL25	680.0	674.2	691.5

EW SPREAD

	EW380	EW0.5%
Sep24	7.50	49.20
Oct24	8.25	46.95
Nov24	7.75	45.70
Dec24	7.50	44.95
Jan25	6.75	43.70
Feb25	6.00	41.95
Q4-24	7.75	45.75
Q1-25	6.25	42.25
Q2-25	5.25	39.25
Q3-25	2.25	37.50
CAL25	5.25	39.00



Contact US:

Luke Longhurst

Email: lukel@freightinvestor.com Mobile: (+44) 7966 968761

Jessie Deng

Email: jessied@freightinvestor.com

Mobile: (+86) 13524516743

Ricky Forman

 $\textbf{Email:} \ \mathsf{rickyf@freightinvestor.com}$

Mobile: (+44) 7868 708719

Jarryd Smith

Email: jarryds@freightinvestor.com

Mobile: (+65) 8798 4987

Sam Twyford

 $\textbf{Email:} \ samt@freightinvestor.com$

Mobile: (+44) 7729 118643

Min Bao

Email: minb@freightinvestor.com

Mobile: (+65) 9785 4627

Archie Smith

Email: archies@freightinvestor.com

Mobile: (+44) 7355 020663

The information provided in this communication is not intended for retail clients. It is general in nature only and does not constitute advice or an offer to sell, or the solicitation of an offer to purchase any swap or other financial instruments, nor constitute any recommendation on our part. The information has been prepared without considering your investment objectives, financial situation, or knowledge and experience. This material is not a research report and is not intended as such. FIS is not responsible for any trading decisions taken based on this communication. Trading swaps and over-the-counter derivatives, exchange-traded derivatives, and options involve substantial risk and are not suitable for all investors. You are advised to perform an independent investigation to determine whether a transaction is suitable for you. No part of this material may be copied or duplicated in any form by any means or redistributed without our prior written consent. Freight Investor Services Ltd (FIS) is authorised and regulated by the Financial Conduct Authority (FRN: 211452) and is a member of the National Futures Association ("NFA"). Freight Investor Services PTE Ltd ("FIS PTE") is a private limited company, incorporated and registered in Singapore with company number 200603922G, and has subsidiary offices in India and Shanghai. Freight Investor Solutions DMCC ("FIS DMCC") is a private limited company, incorporated and registered in Dubai with company number DMCC1225. Further information about FIS including the location of its offices can be found on our website at freightinvestorservices.com