

Capesize & Panamax FFA Daily Report

London +44 20 7090 1120 - info@freightinvestor.com | Singapore +65 6535 5189 - info@freightinvestor.asia Shanghai +86 21 6335 4002 | Dubai +971 4 4493900

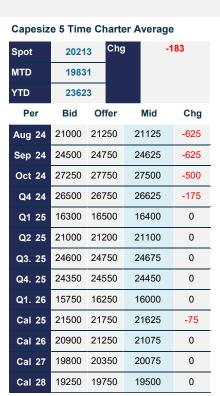
09 August 2024

Capesize Commentary

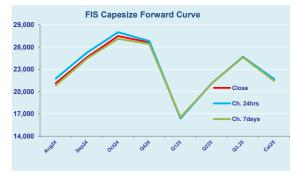
A rather quiet day for the Cape market with majority of size trading on the C5 as August traded in 350kt between \$9.82 and \$9.85. TC rates opened well supported as Sept traded \$25750 while the Q4 traded \$26850. Lack of afternoon liquidity saw the front gap down as September traded back down to \$24750. Close of play saw the market offered at the day's lows.

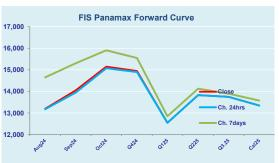
Panamax Commentary

It was a subdued range bound close to the week on Panamax paper with Singapore holidays impacting early liquidity and not seeing much improvement through the balance of the day. Pockets of activity in the morning session saw Sept trading inside a tight \$14000-14100 range, Q4 similar inside \$14900-15000 and Cal25 inside \$13300-13400. The index delivered on expectation and as a result we saw a little change in the afternoon session. Good weekend to all.









Page 1 of 2

Disclaimer: The information provided in this communication is not intended for retail clients. It is general in nature only and does not constitute advice or an offer to sell, or the solicitation of an offer to purchase any swap or other financial instruments, nor constitute any recommendation on our part. The information has been prepared without considering your investment objectives, financial situation, or knowledge and experience. This material is not a research report and is not intended as such. FIS is not responsible for any trading decisions taken based on this communication. Trading swaps and over-the-counter derivatives, exchange-traded derivatives, and options involve substantial risk and are not suitable for all investors. You are advised to perform an independent investigation to determine whether a transaction is suitable for you. No part of this material may be copied or duplicated in any form by any means or redistributed without our prior written consent. Freight Investor Services Ltd (FIS) is authorised and regulated by the Financial Conduct Authority (FRN: 211452) and is a member of the National Futures Association ("NFA"). Freight Investor Services PTE Ltd ('FIS PTE') is a private limited company, incorporated and registered in Singapore with company number 200603922G, and has subsidiary offices in India and Shanghai. Freight Investor Solutions DMCC ('FIS DMCC') is a private limited company, incorporated and registered in Dubai with company number DMCC1225. Further information about FIS including the location of its offices can be found on our website at www.freightinvestorservices.com

FIS

Capesize & Panamax FFA Daily Report

London +44 20 7090 1120 - info@freightinvestor.com | Singapore +65 6535 5189 - info@freightinvestor.asia Shanghai +86 21 6335 4002 | Dubai +971 4 4493900

09 August 2024

Capesize C3

Spot	24.70	0	Chg		0.21		
MTD	24.00	6					
YTD	25.8	5					
Per	Bid	Of	fer		Mid	Chg	
Aug 24	26.50	27.	.25	2	26.88	0.00	
Sep 24	25.00	27.	.00 2		26.00	0.00	
Oct 24	27.25	26	.50 2		26.88	0.00	
Q4 24	26.50	28.	.25	2	27.38	0.00	
Q1 25	20.00	25.	.00	2	22.50	0.00	
Cal 25	22.50	23.	.50	2	23.00	0.00	
Cal 26	20.25	21.	.00 2		20.63	0.00	

Capesize C5

Spot	9.88	3	Chg	0.06		14.82	2.50
MTD	9.76					14.30	2.46
YTD	10.3	2				15.54	2.51
Per	Bid	Offer		Mid	Chg	Spread	Ratio
Aug 24	9.35	9.50		9.43	0.00	17.45	2.85
Sep 24	10.00	10.20		10.10	0.00	15.90	2.57
Oct 24	9.95	10.10		10.03	0.00	16.85	2.68
Q4 24	10.50	10.80		10.65	0.00	16.73	2.57
Q1 25	8.00	8.40		8.20	0.00	14.30	2.74
Cal 25	8.75	9.25		9.00	0.00	14.00	2.56
Cal 26	8.75	9.75		9.25	0.00	11.38	2.23

Spread Ratio

Capesize C7

Capesize C7						
Spot	10.76		Chg		-0.11	
MTD	10.90)				
YTD	13.12	2				
Per	Bid	Of	fer		Mid	Chg
Aug 24	11.75	13.	.25	1	2.50	0.00
Sep 24	12.50	12.	.75	12.63		0.00
Oct 24	13.30	13.	.50	1	3.40	0.00
Q4 24	14.00	14.	.25	1	4.13	0.00
Q1 25	12.00	13.	.00	1	2.50	0.00
Cal 25	12.50	13.	.50	1	3.00	0.00
Cal 26	11.00	12.	.50	1	1.75	0.00
Cal 27	0.00	0.0	00		0.00	0.00

Panamax P6

Spot	15076		Chg		-277	
MTD	1594	15941				
YTD	1744	7				
Per	Bid	Of	fer		Mid	Chg
Aug 24	17250	177	750	1	7500	0
Sep 24	17750	182	250 1		8000	0
Oct 24	17925	184	18425		8175	0
Q4 24	17750	182	18250		8000	0
Q1 25	15000	15600		1	5300	0

Panamax P1A

Sp	oot	13435	Chg	-230
M'	TD	14233		
Y	ΓD	14345		

Panamax 2A

Spot	27968	Chg	-173
MTD	28037		
YTD	25922		

Panamax 3A

Spot	12506	Chg	-122
MTD	13006		
YTD	14699		

Spot Price Source: Baltic Page 2 of 2