

## **Capesize & Panamax FFA Daily Report**

London +44 20 7090 1120 - info@freightinvestor.com | Singapore +65 6535 5189 - info@freightinvestor.asia Shanghai +86 21 6335 4002 | Dubai +971 4 4493900

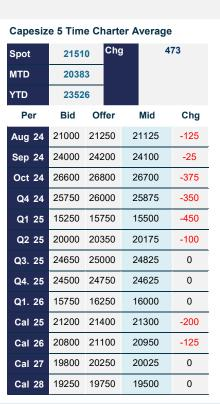
#### 19 August 2024

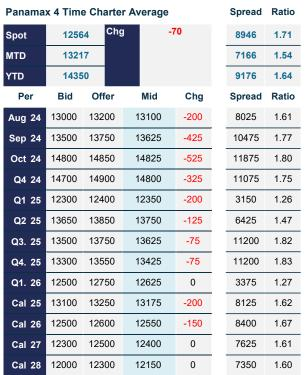
#### Capesize Commentary

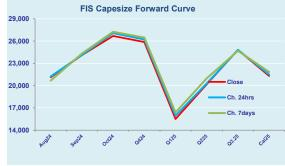
The Cape market initially opened higher today with \$24750 and \$24500 trading and Q4 at \$26250. Liquidity was on the lighter side and \$24500 traded a number of times pre index. The Q4 did break down a little bit with \$26050 and \$26000 sold. Oct was sold \$27000 and \$26750. Q1 continued to trend lower with \$15500 trading. Cal25 traded in good volume at \$21300. Have a very good evening.

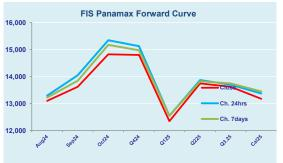
#### **Panamax Commentary**

A less than interesting start to the week for the Panamax market. Early bid support was quickly eroded and the from came off gradually throughout the day. August and September traded down to \$13200 and \$13700 respectively while the Q4 traded down to \$14800. A lack of liquidity provided little resistance to sellers while the deferred saw the Cal25 offered down to \$13250. Close of play left the market offered at the day's lows.









Page 1 of 2

Disclaimer: The information provided in this communication is not intended for retail clients. It is general in nature only and does not constitute advice or an offer to sell, or the solicitation of an offer to purchase any swap or other financial instruments, nor constitute any recommendation on our part. The information has been prepared without considering your investment objectives, financial situation, or knowledge and experience. This material is not a research report and is not intended as such. FIS is not responsible for any trading decisions taken based on this communication. Trading swaps and over-the-counter derivatives, exchange-traded derivatives, and options involve substantial risk and are not suitable for all investors. You are advised to perform an independent investigation to determine whether a transaction is suitable for you. No part of this material may be copied or duplicated in any form by any means or redistributed without our prior written consent. Freight Investor Services Ltd (FIS) is authorised and regulated by the Financial Conduct Authority (FRN: 211452) and is a member of the National Futures Association ("NFA"). Freight Investor Services PTE Ltd ('FIS PTE') is a private limited company, incorporated and registered in Singapore with company number 200603922G, and has subsidiary offices in India and Shanghai. Freight Investor Solutions DMCC ('FIS DMCC') is a private limited company, incorporated and registered in Dubai with company number DMCC1225. Further information about FIS including the location of its offices can be found on our website at www.freightinvestorservices.com

# FIS

# Capesize & Panamax FFA Daily Report

London +44 20 7090 1120 - info@freightinvestor.com | Singapore +65 6535 5189 - info@freightinvestor.asia Shanghai +86 21 6335 4002 | Dubai +971 4 4493900

## 19 August 2024

### Capesize C3

Spot	25.22	2	Chg		0.18		
MTD	24.50	6					
YTD	25.83	3	3				
Per	Bid	Of	fer		Mid	Chg	
Aug 24	24.75	25.	.25	2	25.00	-1.88	
Sep 24	25.25	26	26.25		25.75	-0.25	
Oct 24	25.50	26.50		2	26.00	-0.88	
Q4 24	25.50	26	.50 2		26.00	-1.38	
Q1 25	21.00	23.	.00 2		22.00	-0.50	
Cal 25	22.00	24.	00 2		23.00	0.00	
Cal 26	20.25	21.	.00	2	20.63	0.00	

## Capesize C5

Spot	10.7	6	Ch	g	0.27		0.27		14.46	2.34
MTD	10.1	1					14.45	2.43		
YTD	10.3	3					15.50	2.50		
Per	Bid	Off	er	Mid		Chg	Spread	Ratio		
Aug 24	9.90	10.	10	10.00	)	0.00	15.00	2.50		
Sep 24	10.10	10.	20	10.15	5	-0.30	15.60	2.54		
Oct 24	10.40	10.	75	10.58	3	-0.18	15.43	2.46		
Q4 24	10.45	10.	70	10.58	3	-0.18	15.43	2.46		
Q1 25	8.25	8.7	75	8.50		0.00	13.50	2.59		
Cal 25	9.00	9.5	50	9.25		0.00	13.75	2.49		
Cal 26	8.75	9.7	75	9.25		0.00	11.38	2.23		

Spread Ratio

#### Capesize C7

Capesize C1						
Spot	10.60	10.60		ng	0.04	
MTD	10.74	1				
YTD	13.02	2				
Per	Bid	Of	fer		Mid	Chg
Aug 24	11.75	13.	25	1	2.50	0.00
Sep 24	12.50	14.	50	1	3.50	0.88
Oct 24	13.50	14.	00	1	3.75	0.35
Q4 24	13.65	14.	65	1	4.15	0.03
Q1 25	12.00	13.	00	1	2.50	0.00
Cal 25	12.50	13.	50	1	3.00	0.00
Cal 26	11.00	12	50	1	1.75	0.00
Cal 27	0.00	0.0	00		0.00	0.00

#### Panamax P6

Spot	14717		Chg			-3
MTD	1537	15372				
YTD	1734	5				
Per	Bid	Of	fer		Mid	Chg
Aug 24	17250	17750		17500		0
Sep 24	17750	18250		1	8000	0
Oct 24	17925	18425		18175		0
Q4 24	17750	18250		18000		0
Q1 25	15000	15600		1	5300	0

#### Panamax P1A

Spot	12115	Chg	-250
MTD	13525		
YTD	14284		

### Panamax 2A

Spot	26195	Chg	-314
MTD	27533		
YTD	25960		

### Panamax 3A

Spot	12995	Chg	92
MTD	12861		
YTD	14624		

Spot Price Source: Baltic Page 2 of 2