## Capesize & Panamax FFA Daily Report

London +44 20 7090 1120 - info@freightinvestor.com | Singapore +65 6535 5189 - info@freightinvestor.asia Shanghai +86 21 6335 4002 | Dubai +971 4 4493900

### 21 August 2024

#### Capesize Commentary

Back-to-back busy days in the Cape market after a big rally on the prompts yesterday. The market opened cautiously with bids creeping in. The first trade of the day was actually lower with \$25500 trading in Sept but \$25750 quickly followed before \$26000 traded on Sept in big size. Nov was paid \$27050, Q4 was paid \$27150 and \$27250. The Q4 months were whipping around but ultimately trended higher. down \$350 each as the market settled below last nights The Sept got paid up to a high of \$26550 in the evening session. The majority of the volume was done at \$26500. Have a very good evening.

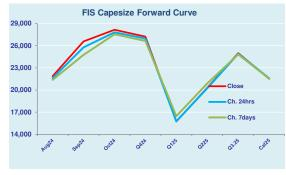
#### **Panamax Commentary**

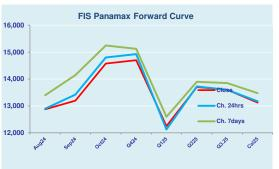
The dust seems to have settled. Rangebound trading throughout the day on the Panamax market as intraday trading ranges remained narrow. Rates rose in the morning with September pushing back to \$13500 while the Q4 traded up to \$15100 before post index (-306) trading saw rates slip in a narrow range with September and Q4 trading close with the back end seeing minimal movement once

#### Capesize 5 Time Charter Average

oupesize o Time Onarter Average						
Spot	2312	2 Ch	g	803		
MTD	2069	4				
YTD	2351	6				
Per	Bid	Offer	Mid	Chg		
Aug 24	21750	22000	21875	250		
Sep 24	26500	26650	26575	800		
Oct 24	28000	28300	28150	350		
Q4 24	27100	27350	27225	275		
Q1 25	15650	15850	15750	-25		
Q2 25	20250	20400	20325	75		
Q3. 25	24750	25250	25000	100		
Q4. 25	24500	25000	24750	125		
Q1. 26	15750	16250	16000	0		
Cal 25	21400	21625	21513	-63		
Cal 26	20950	21100	21025	0		
Cal 27	19800	20250	20025	0		
Cal 28	19250	19750	19500	0		

Panamax 4 Time Charter Average Spread							
Spot	1204	12046 Chg -306			11076		
MTD	1308	1					7613
YTD	1432	4					9192
Per	Bid	Offer		Mid	Chg		Spread
Aug 24	12800	12950	1	2875	-25		9000
Sep 24	13150	13250	1	3200	-225		13375
Oct 24	14500	14650	1	4575	-225		13575
Q4 24	14650	14750	1	4700	-225		12525
Q1 25	12150	12350	12250		125		3500
Q2 25	13600	13800	1	3700	-25		6625
Q3. 25	13500	13700	1	3600	0		11400
Q4. 25	13300	13500	1	3400	0		11350
Q1. 26	12500	12750	1	2625	0		3375
Cal 25	13050	13200	1	3125	-50		8388
Cal 26	12500	12550	1	2525	0		8500
Cal 27	12300	12500	1	2400	0		7625
Cal 28	12000	12300	1	2150	0	_	7350





Ratio 1.92 1.58 1.64 Ratio 1.70 2.01 1.93 1.85 1.29 1.48 1.84 1.85 1.27 1.64 1.68 1 61 1.60

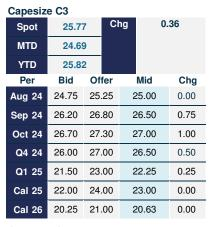
Disclaimer: The information provided in this communication is not intended for retail clients. It is general in nature only and does not constitute advice or an offer to sell, or the solicitation of an offer to purchase any swap or other financial instruments, nor constitute any recommendation on our part. The information has been prepared without considering your investment objectives, financial situation, or knowledge and experience. This material is not a research report and is not intended as such. FIS is not responsible for any trading decisions taken based on this communication. Trading swaps and over-thecounter derivatives, exchange-traded derivatives, and options involve substantial risk and are not suitable for all investors. You are advised to perform an independent investigation to determine whether a transaction is suitable for you. No part of this material may be copied or duplicated in any form by any means or redistributed without our prior written consent. Freight Investor Services Ltd (FIS) is authorised and regulated by the Financial Conduct Authority (FRN: 211452) and is a member of the National Futures Association ("NFA"). Freight Investor Services PTE Ltd ('FIS PTE') is a private limited company, incorporated and registered in Singapore with company number 200603922G, and has subsidiary offices in India and Shanghai. Freight Investor Solutions DMCC ('FIS DMCC') is a private limited company, incorporated and registered in Dubai with company number DMCC1225. Further information about FIS including the location of its offices can be found on our website at www.freightinvestorservices.com

# FIS

## **Capesize & Panamax FFA Daily Report**

London +44 20 7090 1120 - info@freightinvestor.com | Singapore +65 6535 5189 - info@freightinvestor.asia Shanghai +86 21 6335 4002 | Dubai +971 4 4493900

### 21 August 2024



Capesize C5							Spread	Ratio	
Spot	11.19			ng	0.28			14.58	2.30
MTD	10.2	3						14.46	2.41
YTD	10.3	3						15.49	2.50
Per	Bid	Off	er		Mid	C	hg	Spread	Ratio
Aug 24	10.20	10.	40		10.30	0.	.00	 14.70	2.43
Sep 24	10.55	10.	80		10.68	0.	.18	 15.83	2.48
Oct 24	10.65	11.	25		10.95	0.	.30	16.05	2.47
Q4 24	10.60	11.	00		10.80	0.	.15	15.70	2.45
Q1 25	8.25	8.7	'5		8.50	0.	.00	13.75	2.62
Cal 25	9.00	9.5	50		9.25	0.	.00	13.75	2.49
Cal 26	8.75	9.7	'5		9.25	0.	.00	11.38	2.23

Capesize C7							
Spot	10.92		Cł	chg 0.15			
MTD	10.70	6					
YTD	13.00	0					
Per	Bid	Of	fer		Mid	Chg	
Aug 24	11.75	13.	.25	1	12.50	0.00	
Sep 24	12.50	14.	.50	1	3.50	0.00	
Oct 24	13.50	14.	.00	1	3.75	0.00	
Q4 24	13.65	14.	.65	1	14.15	0.00	
Q1 25	12.00	13.	.00	1	2.50	0.00	
Cal 25	12.50	13.	.50	1	13.00	0.00	
Cal 26	11.00	12.	.50	1	1.75	0.00	
Cal 27	0.00	0.0	00		0.00	0.00	



Spot         11155         Chg         -540           MTD         13245         -540           YTD         14249         -649           Panamax 2A         Chg         -649           MTD         27253         -649           YTD         25953         -101           Panamax 3A         Spot         12849           MTD         12866         -101	Panamax P1A						
Panamax 2A  Spot 25109 Chg -649  MTD 27253  YTD 25953  Panamax 3A  Spot 12849 Chg -101	Spot	11155	Chg	-540			
Panamax 2A  Spot 25109 Chg -649  MTD 27253  YTD 25953  Panamax 3A  Spot 12849 Chg -101	MTD	13245					
Spot         25109         Chg         -649           MTD         27253         -649           YTD         25953         -649    Panamax 3A  Spot 12849 Chg -101	YTD	14249					
MTD 27253 YTD 25953  Panamax 3A  Spot 12849 Chg -101	Panama	x 2A					
YTD 25953  Panamax 3A  Spot 12849 Chg -101	Spot	25109	Chg	-649			
Panamax 3A Spot 12849 Chg -101	MTD	27253					
Spot 12849 Chg -101	YTD	25953					
12043	Panamax 3A						
MTD 12866	Spot	12849	Chg	-101			
	MTD	12866					

Spot Price Source: Baltic Page 2 of 2

14603

YTD