

Capesize & Panamax FFA Daily Report

London +44 20 7090 1120 - info@freightinvestor.com | Singapore +65 6535 5189 - info@freightinvestor.asia Shanghai +86 21 6335 4002 | Dubai +971 4 4493900

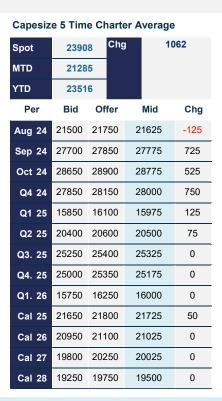
28 August 2024

Capesize Commentary

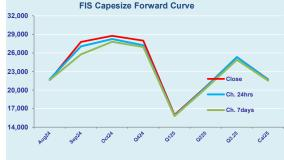
The Cape paper market opened strongly with rumours of improving physical sentiment. Cape Sept paid at \$27250 as the first trade (+\$500). Q1 traded \$16000 in some good volume and Q2 at \$20500. Some size traded on Cape Sept at \$27500 before another rally saw Sept paid \$27750 and Q4 paid \$28000 and \$28100 (+\$650). The market sold off post index with Sept trading down to \$27250 and Q4 \$27800, Oct \$28500 and Nov \$27500. Have a very good evening.

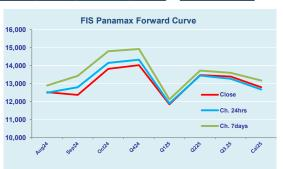
Panamax Commentary

Early bid support along the curve to start the day. September and October Panamax trading up to \$12950 and \$14500 respectively with the Q4 trading up to \$14500. Further out saw the Cal25 trade up to \$13000. Post index (-\$278) saw sellers take a foot hold with September and Q4 trading back down to \$12300 and \$14000 while the Cal25 traded down to \$12800 on the close. Close of play saw the market bid at the day's lows.









Page 1 of 2

Disclaimer: The information provided in this communication is not intended for retail clients. It is general in nature only and does not constitute advice or an offer to sell, or the solicitation of an offer to purchase any swap or other financial instruments, nor constitute any recommendation on our part. The information has been prepared without considering your investment objectives, financial situation, or knowledge and experience. This material is not a research report and is not intended as such. FIS is not responsible for any trading decisions taken based on this communication. Trading swaps and over-the-counter derivatives, exchange-traded derivatives, and options involve substantial risk and are not suitable for all investors. You are advised to perform an independent investigation to determine whether a transaction is suitable for you. No part of this material may be copied or duplicated in any form by any means or redistributed without our prior written consent. Freight Investor Services Ltd (FIS) is authorised and regulated by the Financial Conduct Authority (FRN: 211452) and is a member of the National Futures Association ("NFA"). Freight Investor Services PTE Ltd ('FIS PTE') is a private limited company, incorporated and registered in Singapore with company number 200603922G, and has subsidiary offices in India and Shanghai. Freight Investor Solutions DMCC ('FIS DMCC') is a private limited company, incorporated and registered in Dubai with company number DMCC1225. Further information about FIS including the location of its offices can be found on our website at www.freightinvestorservices.com

FIS

Capesize & Panamax FFA Daily Report

London +44 20 7090 1120 - info@freightinvestor.com | Singapore +65 6535 5189 - info@freightinvestor.asia Shanghai +86 21 6335 4002 | Dubai +971 4 4493900

28 August 2024

Capesize C3

Spot	27.39	9	Chg		0.93	
MTD	25.08	8				
YTD	25.84	4				
Per	Bid	Of	fer		Mid	Chg
Aug 24	24.75	25	.25	2	25.00	0.00
Sep 24	27.00	28	28.00		27.50	1.00
Oct 24	27.50	28.50		2	28.00	1.00
Q4 24	26.50	27	.50	2	27.00	0.50
Q1 25	21.50	23	.00	2	22.25	0.00
Cal 25	22.00	24	.00	2	23.00	0.00
Cal 26	20.25	21	.00	2	20.63	0.00

Capesize C5

Spot	11.3	1 C	hg 0	.33		16.08	2.42
MTD	10.4	1				14.67	2.41
YTD	10.3	5				15.49	2.50
Per	Bid	Offer	Mid	Chg		Spread	Ratio
Aug 24	10.40	10.50	10.45	0.15		14.55	2.39
Sep 24	10.85	10.95	10.90	0.25		16.60	2.52
Oct 24	10.95	11.10	11.03	0.07		16.98	2.54
Q4 24	10.75	11.25	11.00	0.20		16.00	2.45
Q1 25	8.25	8.75	8.50	0.00		13.75	2.62
Cal 25	9.10	9.60	9.35	0.10		13.65	2.46
Cal 26	8.75	9.75	9.25	0.00		11.38	2.23

Spread Ratio

Capesize C7

Capesize C1						
Spot	11.04		Chg		0.19	
MTD	10.83	3				
YTD	12.9	5				
Per	Bid	Of	fer		Mid	Chg
Aug 24	11.75	13.	.25	1	12.50	0.00
Sep 24	12.50	14.	.50	1	13.50	0.00
Oct 24	13.50	14.00		1	13.75	0.00
Q4 24	13.65	14.65		1	14.15	0.00
Q1 25	12.00	13.	.00	1	12.50	0.00
Cal 25	12.50	13.	.50	1	13.00	0.00
Cal 26	11.00	12.50		1	11.75	0.00
Cal 27	0.00	0.0	00		0.00	0.00

Panamax P6

Spot	13266		Chg		-298	
MTD	1491	14912				
YTD	1722	2				
Per	Bid	Of	fer		Mid	Chg
Aug 24	17000	17500		17250		0
Sep 24	17600	18000		1	7800	50
Oct 24	17850	18250		1	8050	50
Q4 24	17600	18000		17800		50
Q1 25	14800	15250		1	5025	25

Panamax P1A

Spot	9390	Chg	-405
MTD	12557		
YTD	14146		

Panamax 2A

Spot	23027	Chg	-390
MTD	26494		
YTD	25898		

Panamax 3A

Spot	11890	Chg	-165
MTD	12729		
YTD	14546		

Spot Price Source: Baltic Page 2 of 2