## **FIS** CONTAINER FFA REPORT

info@freightinvestor.com | freightinvestorservices.com | (+44) 2070901120

8/21/2024

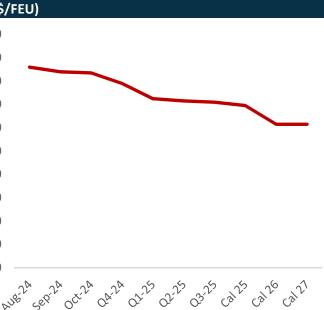
Over the last week, FBX01 saw the largest spot rise, a 10.5% spike to \$7105/FEU. FBX03 also had a significant rise, up \$294 to \$9705. FBX02 & FBX13 also saw moderate rises this week. On the contrary, FBX11 saw the biggest drop this week, down \$226 to \$8113 to its' lowest level since the beginning of July.

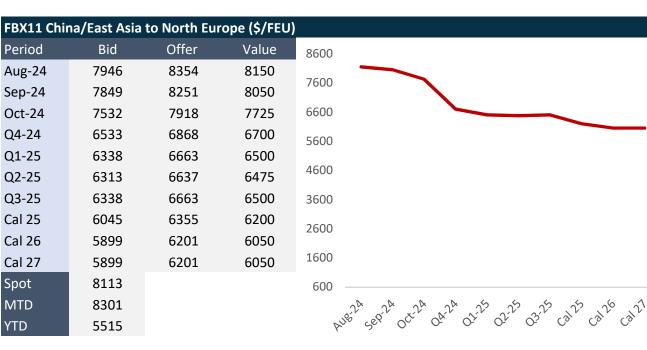
There was no movement in the forward curve prices this week.

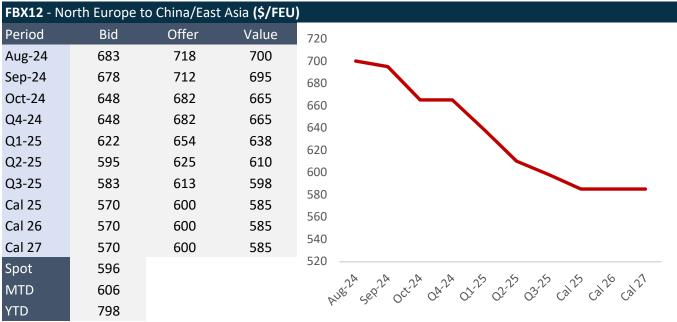
FBX01 - Ch	ina/East Asia	to North An	merica West	Coast (\$/FEU)
Period	Bid	Offer	Value	8000
Aug-24	6703	7047	6875	
Sep-24	6606	6944	6775	7000
Oct-24	6533	6868	6700	6000
Q4-24	6240	6560	6400	5000
Q1-25	5582	5868	5725	5000
Q2-25	5606	5894	5750	4000
Q3-25	5753	6048	5900	3000
Cal 25	5606	5894	5750	
Cal 26	4729	4971	4850	2000
Cal 27	4729	4971	4850	1000
Spot	7105			0
MTD	6549			
YTD	5003			HIRE SERVITO CENTE OF NE OF

FBX02 - No	orth America	West Coast	to China/Eas	t Asia			
Period	Bid	Offer	Value	440			
Aug-24	380	400	390				
Sep-24	400	420	410	420	Λ		
Oct-24	373	393	383	400			
Q4-24	414	436	425	400			
Q1-25	293	308	300	380	V		
Q2-25	341	359	350	360			$\frown$
Q3-25	364	382	373	500			
Cal 25	349	367	358	340			
Cal 26	312	328	320	220			
Cal 27	312	328	320	320		$\mathbf{V}$	
Spot	292			300 —		V	
MTD	305			2	A SEPTA OCUTA OATA	12 12 2	5 5 26 2
YTD	423			AUB	set oct of	02 04 03	ଁ ଓ ଁ ଓ

FBX03 - Ch	ina/East Asi	a to North A	merica East (	Coast (\$/FI
Period	Bid	Offer	Value	10000
Aug-24	8385	8815	8600	9000
Sep-24	8190	8610	8400	8000
Oct-24	8141	8559	8350	7000
Q4-24	7703	8098	7900	
Q1-25	7069	7431	7250	6000
Q2-25	6971	7329	7150	5000
Q3-25	6923	7278	7100	4000
Cal 25	6776	7124	6950	3000
Cal 26	5996	6304	6150	2000
Cal 27	5996	6304	6150	1000
Spot	9705			0 -
MTD	9495			
YTD	6698			AUS







FBX13 -	- China/East Asi	a to the Med	literranean (	\$/FEU)
Period	Bid	Offer	Value	8000
Aug-24	7313	7688	7500	7000
Sep-24	7142	7508	7325	7000
Oct-24	7044	7406	7225	6000
Q4-24	6581	6919	6750	5000
Q1-25	6094	6406	6250	
Q2-25	6094	6406	6250	4000
Q3-25	5996	6304	6150	3000
Cal 25	5850	6150	6000	2000
Cal 26	5314	5586	5450	
Cal 27	5314	5586	5450	1000
Spot	7419			0
MTD	7490			P
YTD	5980			P

(a)21

## Written by Kieran Walsh

KieranW@freightinvestor.com t: +44 (0) 204 519 2856 m: +44 (0) 7749701509

The information provided in this communication is not intended for retail clients. It is general in nature only and does not constitute advice or an offer to sell, or the solicitation of an offer to purchase any swap or other financial instruments, nor constitute any recommendation on our part. The information has been prepared without considering your investment objectives, financial situation, or knowledge and experience. This material is not a research report and is not intended as such. FIS is not responsible for any trading decisions taken based on this communication. Trading swaps and over-the-counter derivatives, exchange-traded derivatives, and options involve substantial risk and are not suitable for all investors. You are advised to perform an independent investigation to determine whether a transaction is suitable for you. No part of this material may be copied or duplicated in any form by any means or redistributed without our prior written consent. Freight Investor Services Ltd (FIS) is authorised and regulated by the Financial Conduct Authority (FRN: 211452) and is a member of the National Futures Association ("NFA"). Freight Investor Services PTE Ltd ('FIS PTE') is a private limited company, incorporated and registered in Singapore with company number 200603922G, and has subsidiary offices in India and Shanghai. Freight Investor Solutions DMCC ('FIS DMCC') is a private limited company, incorporated and registered in Dubai with company number DMCC1225. Further information about FIS including the location of its offices can be found on our website